Thermal desorption of interstellar ices

A review on the controlling parameters and their implications from snowlines to chemical complexity

Marco Minissale,*,† Yuri Aikawa,‡ Edwin Bergin,¶ M. Bertin,§ Wendy A. Brown,∥ Stephanie Cazaux,¹ Steven B. Charnley,# Audrey Coutens,@ Herma M. Cuppen,△ Victoria Guzman,♥ Harold Linnartz,† Martin R. S. McCoustra,‡‡ Albert Rimola,¶¶ Johanna G.M. Schrauwen,△ Celine Toubin,§§ Piero Ugliengo,∥∥ Naoki Watanabe,¹¹¹ Valentine Wakelam,## and Francois Dulieu@@

†Aix Marseille Univ, CNRS, PIIM, Marseille, France

‡Department of Astronomy, Graduate School of Science, The University of Tokyo, 7-3-1 Hongo, Bunkyo-ku, Tokyo 113-0033, Japan

¶Department of Astronomy, University of Michigan, Ann Arbor, MI, USA

§Sorbonne Université, Observatoire de Paris, PSL University, CNRS, LERMA, Paris, France

∥Division of Chemistry, University of Sussex, Falmer, Brighton, BN1 9QJ, UK

⊥Faculty of Aerospace Engineering, Delft University of Technology, Delft, Netherlands

#NASA Goddard Space Flight Center, USA

@Institut de Recherche en Astrophysique et Planétologie, Université de Toulouse, UPS-OMP, CNRS, CNES, 9 Av. du Colonel Roche, 31028

Toulouse Cedex 4, France

△Institute for Molecules and Materials, Radboud University, Heyendaalseweg 135, 6525 AJ Nijmegen, The Netherlands

∇Joint ALMA Observatory (JAO), Alonso de Córdova 3107, Vitacura, Santiago de Chile, Chile

††Laboratory for Astrophysics, Leiden Observatory, Leiden University, PO Box 9513, 2300 RA, Leiden, The Netherlands

‡‡Institute of Chemical Sciences, Heriot-Watt University, Edinburgh, EH14 4AS, UK

¶¶Departament de Química, Universitat Autònoma de Barcelona, 08193 Bellaterra, Catalonia, Spain

§§Univ. Lille, CNRS, UMR 8523 - PhLAM - Physique des Lasers Atomes et Molécules, F-59000 Lille, France

||||Dipartimento di Chimica and NIS Centre, Universitá degli Studi di Torino, 10125 Torino, Italy

⊥⊥Institute of Low Temperature Science, Hokkaido University, Sapporo, Hokkaido, 060-0819, Japan

##Laboratoire d'astrophysique de Bordeaux, Univ. Bordeaux, CNRS, B18N, allée Geoffroy Saint-Hilaire, 33615 Pessac , France @@CY Cergy Paris Université, Sorbonne Université, Observatoire de Paris, PSL University, CNRS, LERMA, F-95000 Cergy, France

E-mail: marco.minissale@univ-amu.fr

Abstract

The evolution of star-forming regions and their thermal balance are strongly influenced by their chemical composition, that, in turn, is determined by the physicochemical processes that govern the transition between the gas phase and the solid state, specifically icy dust grains (e.g., particles adsorption and desorption). Gas-grain and grain-gas transitions as well as formation and sublimation of interstellar ices are thus essential elements of understanding astrophysical observations of cold environments (e.g., pre-stellar cores) where unexpected amounts of a large variety of chemical species have been observed in the gas phase. Adsorbed atoms and molecules also undergo chemical reactions which are not efficient in the gas phase. Therefore the parameterization of the physical properties of atoms and molecules interacting with dust grain particles is clearly a key aspect to interpret astronomical observations and to build realistic and predictive astrochemical models. In this consensus evaluation, we focus on parameters controlling the thermal desorption of ices and how these determine pathways towards molecular complexity and define the location of snowlines, which ultimately influence the planet formation process.

We review different crucial aspects of desorption parameters both from a theoretical and experimental point of view. We critically assess the desorption parameters (the binding energies E_b and the pre-exponential factor ν) commonly used in the astrochemical community for astrophysically relevant species and provide tables with recommended values. The aim of these tables is to provide a coherent set of critically assessed desorption parameters for common use in future work. In addition, we show that a non-trivial determination of the pre-exponential factor ν using the Transition State Theory can affect the binding energy value.

The primary focus is on pure ices, but we also discuss the desorption behavior of mixed, i.e. astronomically more realistic ices. This allows discussion of segregation effects. Finally, we conclude this work by discussing the limitations of theoretical and experimental approaches currently used to determine the desorption properties with suggestions for future improvements.

1 Introduction

Interactions between the gas phase and the solid state are key processes that play a critical role during the full cosmochemical evolution, from translucent and dark clouds to prestellar and protoplanetary disks up to the formation of new planets. Ingredients of terrestrial worlds, the solid cores of gas giants, asteroids, moons, and comets include icy solids that act as the chemical memory of this evolution and may inherit the pristine interstellar material comprising of a mixture of refractory and ices 1,2. Once a young stellar object is born, different gas phase / solid state abundances can be found for a range of molecules, varying as a function of distance to the new star. This is largely determined by the temperatures for which ice constituents are still frozen out or already have thermally desorbed. In the infalling envelope of protostars, for example, bright emission of various organic molecules such as CH₃OH are found in the central hot region (≥ 100 K, ~ 100 au), while unsaturated hydrocarbons are enhanced at the radius of CH₄ sublimation (\sim 25 K, a few 1000 au).³ In protoplanetary disks, the border regions of ice sublimation are known as snowlines. The compositional mixture for the initial stages of rocky planets is set by the snowlines of key volatile species⁴ and this has been linked to the question of the origin of Earth's own water^{5,6}. A reverse picture is seen for gas-giants whose atmospheres reflect the gas composition within their birth zone⁷. Figure 1 depicts the drastic change of the elemental C/O and N/O abundance ratios in the gas and solids due to the ice-to-gas transition of the major carrier of these elements as the mass accretes towards the central star. The bulk elemental composition of solids (refractories and ices) and the gas changes within a planet-forming disk as a function of distance from the star as the temperature decays produces vapor to ice transitions that depend on the sublimation temperature of key carriers. Further, it has also long been theorized that the water snowline at least is a special location to initiate planet formation itself, due the expectation of pressure changes across the boundary⁸. Thus, the physical and chemical response of icy dust grains and ices is of fundamental relevance in the context of planet formation.

A central aspect of this composition is the volatility of a given material - that is set by the binding energy of the involved molecules - which is highly dependent upon composition and the local conditions. Because the pressures ($\sim 10^{-15} \text{ bar}^*$) and temperatures (10-20 K) of molecular clouds are both low compared to Earth laboratory standards (1 bar, 300 K), efficient chemical pathways completely differ from terrestrial ones. Under interstellar conditions within regions of star and planetary birth, most molecules are adsorbed onto grain surfaces via weak van der Waals interactions, governed by electrostatic and dispersion interactions and referred to as physisorption, with an interaction strength of the order of 0.1 eV^{9,10}. Molecular ice abundances can be sufficiently large to enhance chemical reactivity. Some species, such as silicate minerals that form the cores of grains, are bound together via tighter covalent interactions (with interaction strengths of around 2 eV) as these species formed under higher temperature conditions. Thus, refractory material (silicates and carbonaceous grains) in this context has the strongest interactions requiring the highest temperatures to activate sublimation.[‡] Ices, growing on top of such dust grains, on the other hand, have greater volatility with water and organics exhibiting dipole and hydrogen-bonding interactions being more strongly bound than those expressing only polarization and dispersion interactions, such as CO, N₂, and H₂. At low temperatures, typically below 20 K, lighter adsorbed particles, such as H, can diffuse across the surface and find reactive partners (e.g. at the outermost radius in Fig. 1a). If the grain temperature exceeds the sublimation temperature then molecules are released from the surface, a process that is largely determined by the involved binding energies. This puts the micro-physics of the gas-dust interaction at the center of our understanding of the evolution of dense molecule-dominated regions such as planet-forming disks, but also for dense (n $> 10^4 \, \mathrm{cm}^{-3}$) molecular cores that are the sites of star formation. At the center of

^{*1} bar is equivalent to 10⁶ Dynes/cm².

[†]For reference adsorption is defined as the adhesion of an atom or molecule from a gas to a surface which is in contrast to desorption, or sublimation, which is the release of this trapped molecule from the ice/surface to the gas.

[‡]At pressures in the interstellar medium and in the solar nebula, the liquid phase does not exist and the transition is direct from solid state to the gas.

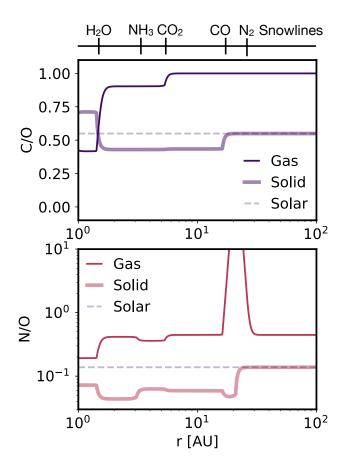


Figure 1: Model of the bulk elemental composition ratios within a typical protoplanetary disk. The temperature of gas and solids in the disk decays with radius leading to sequential freeze-out of volatile carriers of O (H_2O , CO, CO_2 , organics, silicates), C (CO, CO_2 , organics, carbonaceous grains), and N (NH_3 , N_2 , organics). This sequential freeze-out produces sharp transitions in the bulk elemental composition ratios as these carriers transition from vapor to the solid state across ice lines. Figure reproduced from Öberg & Bergin 2021² with model description provided there.

this is the binding energy for a given species, to species in the surrounding ice matrix or (in the case of submonolayer thick ices) with the bare grain surface. These values are only known for a handful of species, and in fact, also vary for different ice constituents.

This article will summarize the present state-of-the-art, linking physical chemical insights, derived both from experimental and theoretical work, to astronomical applications. It will summarize the values currently available for a large number of interstellar ice analogues. In this introductory section, we will first introduce the concept of binding energies in the solid state and discuss the role of thermal desorption parameters for dif-

ferent evolutionary stages. We stress that in the present consensus work we focus purely on thermal desorption of solids (zero order desorption) and monolayers (first order desorption) as these dominate in the literature and in the hope that further works would follow relating to other desorption orders (i.e. second order) and mechanisms (reactive desorption, photodesorption, ...).

The primary focus in this work is on the chemical physics of the gas-grain interaction for typical astronomical conditions, more than linking these to specific stages in the star and planet formation process. Here we refer the reader to the following reviews ^{2,11–14}.

The paper is organized as follows: in section 1 we give a simple definition of the controlling parameters of thermal desorption and we describe the astrophysical implications of the desorption parameters. In section 2, we present the methods used in experiments and computations to determine the desorption parameters and how such parameters are used in astrochemical models. Some relevant case studies are discussed in section 3 to illustrate both the issues that arise in experimentally and computationally exploring representative systems and the impact of such studies on astrophysical models. In section 4, we critically assess the desorption parameters (the binding energies E_b and the pre-exponential factor ν) commonly used in the astrochemical community for astrophysically relevant species and provide tables with recommended values. The desorption behavior of astronomically more realistic ices is discussed in section 5. In section 6, we present the limitations and the frontiers of methods (both experimental and computational) and astrochemical models dealing with desorption parameters. In the last section, we discuss the main conclusions of this review.

2 1. Thermal desorption: a simple definition of the controlling parameters

Gas-grain processes, as schematically illustrated in Fig. 2a, involve the interaction of an atom or molecule with a solid surface and are governed by the potential energy surface describing the surface-adsorbate system 15 . If the interaction involves simple electrostatics and dispersion, *i.e.* van der Waals interactions, and hydrogen bonding rather than electron exchange, a shallow *physisorption well* is observed at a "van der Waals distance", $r_{\rm eq}$, typically at 2–4 Å as in Fig. 2a. In this situation

$$E_{\rm b} = -E_{\rm des} \tag{1}$$

i.e. the binding energy, E_b , and activation energy for desorption, E_{des} , are equal in magnitude but opposite in sign as the system reference energy (i.e., E=0) corresponds to the adsorbate and substrate at infinite separation.

In the presence of a dynamical barrier associated with accommodation of the adsorbate and surface relaxation, E_{act} , which might be considered *precursor-mediated adsorption*, as in Fig. 2b, then Eq. 1 no longer holds and

$$E_b = E_{\rm act} - E_{\rm des}. (2)$$

The thermal desorption rate per molecule/atom i, $k_{td,i}$ can be defined by:

$$k_{\mathrm{td},i} \simeq \nu_i e^{-\frac{E_{b,i}}{k_B T_s}}.$$
(3)

where ν is the pre-exponential factor and T_s is the surface temperature,

It does not matter whether we investigate gas-grain interactions experimentally or theoretically, in the end E_b and ν are the quantities that have to be determined. For practical

purposes, the binding energy is sometimes approximated by the non-bonding interactions between the adsorbate and the substrate, schematically shown in orange in Fig. 2b. The non-bonded interaction is the sum of all physisorption contributions. The pre-exponential factor ν is often defined as the vibrational frequency of a given species i in the surface potential well.

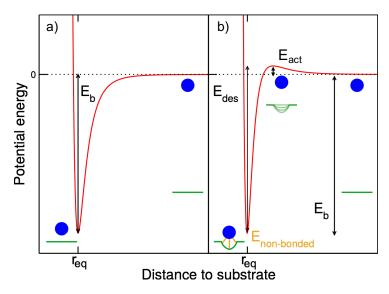


Figure 2: a) Schematic representation of a potential energy surface as a function of the distance to the substrate. The substrate is represented by the green line and the adsorbate by the blue sphere. There is a physisorption well at $r_{\rm eq}$ with a depth $E_{\rm b}$. The activation energy for desorption, $E_{\rm des}$, is equal to the depth of the well. b) A similar schematic for the case of surface accommodation of the adsorbate. This can cause a small (additional) activation barrier for adsorption and desorption. In some cases, the binding energy is approximated by the sum of the non-bonded interaction between the adsorbate and the surface depicted in orange.

3 Astrophysical implications of the desorption parameters

3.1 Dense interstellar medium

Ices are readily observed in the interstellar medium. Ices present in a molecular cloud can be seen in absorption as such clouds are located in the lines-of-sight of stars. Such absorption bands are shown in Fig. 3 towards the stars W33, L1014 IRS, and HH46.

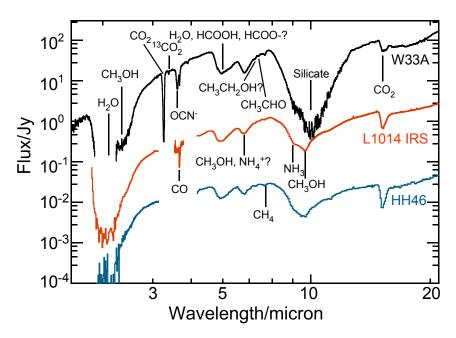


Figure 3: Spectra of interstellar ice absorptions seen towards 3 protostellar objects. Spectrum taken from Oberg et al. ¹⁶

These spectra show the strong and deep absorption by water ice at $2.8~\mu m$ as the most abundant ice component. Narrower features are seen for other ices that are present at a few to tens of percent relative to water in abundance, such as CO, CO₂, CH₄, NH₃. ^{16,17} Beyond these major ice components, there is evidence for developing chemical complexity as seen with the clear detection of CH₃OH and possibly of HCOOH or CH₃CHO. ^{17–19} Ices form in a variety of manners from direct deposition from the gas to assembly from constituent atoms and/or molecules in the ice mantle. For instance, CO forms primarily in the gas ^{20,21} concurrently with the initial development of hydrogen-rich polar ices H₂O, NH₃, CH₄ ¹⁷. The subsequent adsorption of CO onto grains provides the fuel for CO₂ and CH₃OH formation. These molecules, and their energetic processing, provide radicals that recombine within warming mantles to form larger complex organic molecules (COMs). ²². The mere presence of these ices confirms that the dust temperature in these objects is below the sublimation temperature set by the balance of gas phase adsorption and the sublimation governed by the intermolecular binding energy for a given molecule.

Hollenbach et al. 23 provide a useful description of this formalism where the thermal

desorption rate per molecule/atom i, $k_{td,i}(T_s, E_{b,i})$ is balanced by the flux of molecules deposited onto grain surfaces from the gas, $F_{ad} = 0.25n_iv_iS$ (where n_i is the volume density of the given species, v_i the thermal velocity, and S is the sticking coefficient). The temperature for which these two quantities ($k_{td,i}$ and F_{ad}) are equal provides the local sublimation temperature, T_{sub} , of that species,

$$T_{sub,i} \simeq \frac{E_{b,i}}{k_B} \left[57 + \ln \left[\left(\frac{N_{s,i}}{10^{15} \text{cm}^{-2}} \right) \left(\frac{v_i}{10^{13} \text{s}^{-1}} \right) \left(\frac{1 \text{cm}^{-3}}{n_i} \right) \left(\frac{10^4 \text{cm s}^{-1}}{v_i} \right) \right] \right]^{-1}, \quad (4)$$

where $N_{s,i}/10^{15}$ is the surface coverage. Thus, the sublimation temperature depend strongly on the desorption parameters (e.g., binding energy and pre-exponential factor) and weakly on the local gas density. Further the binding energy itself depends on intermolecular forces set by the dominant species on grain surfaces. For instance, we can take the case of CO; in pure CO ice ($E_b \simeq 900K$) it has a sublimation temperature near 16 K, while any CO bound to a surrounding water ice matrix has a higher binding energy ($E_b \simeq 1200K$) and a higher sublimation temperature around 23 K. Thus, the detection of CO ice towards L1014 IRS in Fig. 3 confirms the presence of very cold gas and grains along this line-of-sight, i.e. well below 25 K. At the same time absorption signals in the 4-7 μ m range indicate the likely presence of larger species, fully in line with the idea that smaller species on icy dust grains act as precursors for larger COMs.

3.1.1 Star formation

The first step in the cosmochemical evolution of molecular species is the formation of H_2 via catalytic reactions on bare grain surfaces. 10,24,25 At later stages CO and other simple molecules are formed in the gas phase, in part through ion/radical-molecule reactions. In parallel, ice layers start growing on the cold dust grains, either through direct accretion or upon surface chemistry, offering a molecular reservoir that acts as a starting point for solid state reactions. In collapsing dense cores, when the density of

molecular hydrogen exceeds $\sim 10^4$ cm⁻³, the collision time between gaseous molecules and interstellar dust grains becomes shorter than the dynamical timescales (i.e. free-fall). As sublimation temperatures exceed the typical temperature of \sim 10 K of star forming gas, most molecules carrying heavier elements (C, O, N) will freeze onto grain surfaces. As the most abundant molecule, H₂, is unemissive at these cold temperatures, astronomers rely on other calibrated probes (e.g. CO, HCO⁺, CH₃OH, etc.) as tracers of key properties (density, temperature, velocity field, mass) of this hidden H₂. Freezeout complicates this issue as the loss of key gas-phase tracers of H₂ (i.e. CO) has a significant impact on our ability to probe and characterize the initial phases of stellar birth. Such gas-phase depletions are now known to be wide-spread 20,21,26 - and knowledge of the gas-grain interaction lies at the heart of our understanding of how to interpret the observations of the emission from disparate molecules during star formation.²⁷ We stress that gas-phase tracers of H₂ are not only important to probe the initial phase of star formation. These molecules can have a direct impact on the dynamics of star formation. A prime example is the role of spontaneous dipole alignment during low temperature deposition of CO and other molecules from the gas phase. The spontaneous dipole alignment leads to the formation of a surface potential that impacts on ionization degree, which, in turn, determines the timescale of diffusion of magnetic fields. ²⁸ Further, ever present, cosmic rays generate a steady production of H₃⁺, the central engine of ion-molecule reactions in cold clouds.²⁹ The abundance of this molecule is held in control by abundant gas phase CO. The freeze-out of CO has two important effects. First, the depletion of CO leads to an increase in the abundance of the readily observable N_2H^+ ion which becomes a direct probe of dense gas on its way to making a star^{27,30–32}. Further, the depletion of CO is a central facet in powering strong deuterium fractionation in cold (10 K) gas 11,27,31,33 leading to high deuterium enrichments in species such as water ice and other species assisted by solid state processes ¹³. These enrichments are widely used to explore the origins of Earth's oceans. 34-36

At 10 K, the diffusion of these adsorbed molecules is strongly limited, except for atomic hydrogen. For simplicity, and because of the difficulty in determing the mobility of species from laboratory measurements, ^{37–41} the diffusion barriers are very often defined as a fraction of the binding energies. In astrochemical models, this fraction is usually assumed to be the same for all molecules, except for H for which laboratory data have been determined 42-46. Depending on the model, this fraction can be between 0.3 and $0.8^{10,47-51}$. Sometimes, the choice of the value is driven by the necessity to have the species move on the surfaces to produce larger molecules. The formation of CO₂ on surfaces, for instance, requires atomic oxygen or OH, which have larger binding energies, or carbon monoxide to move in order to encounter and react. 52,53 For cold dense cores, binding energies are important for the efficiency of non-thermal desorption processes, 54,55 and thus the composition of the ice surface layers, which in turn determines the efficiencies of diffusion and surface reactions. In other words, binding energies could be dependent on the temperature and pressure at which species from the gas phase adsorb on the dust. In some conditions, molecules arriving on the surface could bind only with 1 or 2 other species on the surface, meaning that the binding energy would be substantially lower than the surface binding energy derived from experiments. This could be the case for CO in starless cores, ⁵⁶ where the weakly bound molecules, easily released into the gas phase through evaporation, would change the balance between accretion and desorption, resulting in a larger abundance of CO at high extinction. This could explain the abundances of CO in starless cores^{20,21}, which are higher than predicted by freeze out models with non thermal desorption processes⁵⁷. Alternately, this could indicate that the rates of these processes are overestimated.

Binding energies play an important role around protostars as well. In the early evolutionary stage, the protostar is surrounded by a thick envelope of dust and gas and the physical structure of the envelope is characterized by a gradient of density and temperature towards the central object. The molecules trapped in the icy grain mantles can consequently

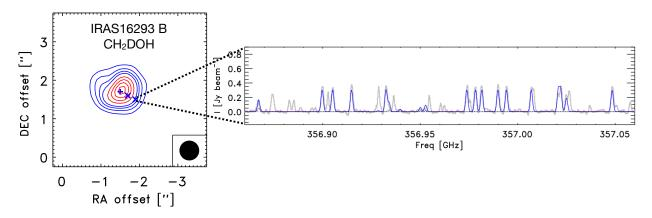


Figure 4: Map and spectrum of deuterated methanol (CH₂DOH) observed towards the component B of the solar-type protostar IRAS 16293–2422 in the framework of the Protostellar Interferometric Line Survey (PILS, 58). The map shows the extent of the hot corino. Most of the complex organic molecules present similar spatial distributions. The observed spectrum (at a full beam offset position from the continuum peak) is indicated in grey, while a synthetic model of CH₂DOH is shown in blue. The other lines correspond to other complex organic molecules. Figure adapted from Jørgensen et al. 58

desorb in the gas phase when the temperature reaches a certain value dependent on the binding energy. In the warm inner regions where the temperature is higher than about 100 K, many molecules such as water and complex organic molecules are detected in the gas phase. ^{58–60}

Whereas the solid state formation of many smaller species, such as H_2O , NH_3 and CH_4 is well established, and therefore such species are expected to have directly desorbed from the grains, for COMs both solid state and gas phase formation pathways (involving desorbed species) have been proposed. $^{61-67}$

These regions are called hot cores and hot corinos for the high-mass and low-mass star-forming regions, respectively ^{11,14,68–70}. There are well-known hot cores in the molecular clouds of Sgr B2 and Orion ^{71–75} while IRAS 16293–2422, NGC1333 IRAS2A, IRAS4A and IRAS4B were the first discovered hot corinos. ^{14,58,76–78} Figure 4 shows an example of the hot corino region observed towards the solar-type protostar IRAS16293–2422 B.

With low mass protostars, there is also evidence for sublimation fronts. For instance, the sublimation radius for the more volatile CO is observed to be located at larger radii

than that of water and other more complex species ^{79,80}. At face value, this validates the basic understanding of volatility and its link to the ice-gas interaction governed by the bond strength of the volatile to the ice-coated grain surface. Ice sublimation is also used to trace the temporal variation of the luminosity of the central protostar. For some objects the sublimation front is located farther away from the central star than predicted by the radiation transfer model with the current luminosity; it suggests that the luminosity was higher but recently declined to the current value. ¹⁴.

3.1.2 Planet formation

The presence and location of the gas-ice transition at a sublimation front will directly influence the composition of planetary bodies as they form ¹⁶ (see Fig. 1). Such a transition region is known as a "snowline", within the snowline a specific species has been thermally desorbed and is found in the gas phase, beyond the snowline the species is still frozen. The gas-ice transition at a snowline might also play an important role in planet formation. During the early stages of planetary assembly, ice coated silicates and carbonaceous refractory solids with typical sizes ranging from microns to up to pebble-sizes (mm/cm sizes) collide. According to current theories of planet formation, planets can grow quite quickly via accreting pebbles as opposed to gravitationally fed collisions with many km-sized rocks⁸¹. Further, the size of the pebbles can influence the growth of planetary embryos⁸². Pebble formation and pebble growth is thus a key facet alongside the overall mass distribution of solids with the disk.

Oberg & Bergin² outline four ways that the snowline can affect planet formation. These include (1) the accumulation of solid mass density behind the snowline due to the accumulation of abundant condensates such as water and CO⁵. (2) The increase of solid particle size due to condensation of water ice^{83,84}. (3) Changes in particle properties such as stickiness and/or fragmentation thresholds^{85–87} and (4) snowlines may induce changes in the pressure producing a localized dust trap⁸⁸. In all of these cases the volatility of

abundant ice carriers and the overall thermal structure is critical.

3.1.3 Summary of Astrophysical Implications

In summary, the actual physical value of the binding energy has a major impact on the interpretation and understanding of the physics and chemistry of star formation. As discussed above, the strength of the gas grain interaction influences the ability of astronomers to probe the evolution of star-forming cores and the development of chemical complexity in the vast cold environs of interstellar space. The COMs formed on ice surfaces certainly have a direct impact on the composition of cometary bodies⁸⁹ and they may (or may not) be important for the development of life on habitable worlds. Furthermore the binding energy directly influences the location of snowlines in planet-forming disks which plays a central role in the initial composition of forming planetary systems.

4 2. Binding energy in experiments, chemical computations and astrochemical models

4.1 Experimental methods

Experimentally, $E_{\rm b}$ can be approached through equilibrium considerations where the rate of adsorption, $k_{\rm ads}$, is equal to the rate of thermal desorption, $k_{\rm des}^{90}$. Alternatively, it is approached through non-equilibrium (kinetic or dynamical) measurements of $k_{\rm des}$ alone 90 . Generally, $k_{\rm ads}$ is

$$k_{\rm ads} = S(n_{i,\rm ads})k_{\rm coll} \tag{5}$$

with $S(n_{i,ads})$ the sticking coefficient, which varies from 0 to 1 and is inherently a function of the surface concentrations of adsorbed species $(n_{i,ads})$ and k_{coll} the collision rate which is given by

$$k_{\text{coll}} = n_{i,\text{gas}} \left(\frac{k_B T}{2\pi m_i}\right)^{1/2} = x_{i,\text{gas}} n_H \left(\frac{k_B T}{2\pi m_i}\right)^{1/2}.$$
 (6)

where $n_{i,gas}$ and m_i are the number density in the gas phase and molecular mass of species i respectively. Of course, the former can immediately be related to the fraction of species i, $x_{i,gas}$, and the number density of atomic hydrogen, n_H . The rate of desorption, k_{des} , is given by the Polanyi-Wigner equation

$$k_{\text{des}} = (n_{i,\text{ads}}/N_s)^0 \times \nu (n_{i,\text{ads}}) \times e^{-|E_{\text{des}}|(n_{i,\text{ads}})/\text{RT}}$$
(7)

where o is the order of desorption, N_s is the number of sites per surface area, ν is the surface concentration dependent pre-exponential factor and E_{des} is also generally found to be surface concentration dependent. A dependence on surface concentration reflects the presence of adsorbate-adsorbate interactions. One can note that for o^{th} order of desorption (o = 0), the desorption is independent of coverage, as in the case of multilayer desorption, while first order desorption (o = 1) corresponds to the thermal desorption of species already

formed and interacting with the surface.

Combining $k_{\rm ads}$ and $k_{\rm des}$ within the limit of monolayer growth, where the order of desorption is unity as explained below, Langmuir was able to demonstrate how measurements of surface concentration *versus* equilibrium gaseous number density (*i.e.* adsorption isotherms) as a function of equilibrium temperature could be interpreted within a Clausius-Clayperon framework to yield isosteric (*i.e.* coverage specific) enthalpies of adsorption, $\Delta_{\rm ads}H$. The latter can be linked to $E_{\rm b}$, which is equivalent to thermodynamic internal energies, through the classical thermodynamic relationship

$$\Delta_{\rm ads}H = E_{\rm b} + \Delta(PV) \tag{8}$$

where *P* is the pressure and *V* the volume, assuming ideal gas behaviour. Many experiments have been performed at equilibrium, including pure gas isotherms (see the review of Fray & Schmitt⁹²). However, it is well known that many astrophysical media are not at thermodynamic equilibrium, and that the species are mixed and not pure. We will therefore consider here the more realistic case of non-equilibrium systems, especially those where the gas pressure is very low. Turning to consider non-equilibrium studies, the goal is to measure k_{des} and hence determine the parameters o, v and E_{des} ; and hopefully the surface concentration dependence of the latter two. By far the most common method of doing so is temperature programmed desorption (TPD). TPD is a long established technique in surface $science^{93,94}$ which has been revolutionised in recent years by the adoption of line-of-sight methods developed by Hessey and Jones 95. Simply, under conditions of high pumping speed, changes in partial pressure measured by a quadrupole mass spectrometer can be shown to be proportional to $k_{\rm des}$. Analysis of TPD data is well-described in the literature 96 . However, the first step in any analysis is to determine o, the order of desorption. Strictly, as an empirical parameter, o can take any value. However, there are two common behaviours that can be recognised when surface concentration dependant TPD data are available; zero

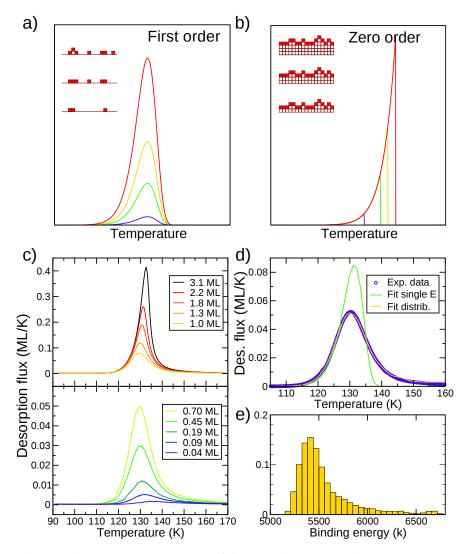


Figure 5: a) + b) Synthetic TPD spectra of first and zero order desorption, respectively, using Eq. 7 for a single desorption energy. The different traces indicate different initial amounts of adsorbate. The insets schematically depict the corresponding physical pictures. The full blocks represent species available for desorption, since they are facing the vacuum; empty blocks are currently unavailable for desorption. c) Examples of multilayer (zero) and monolayer (first order) desorption for CH₃OH adsorbed on HOPG. Data is taken from Ref. ⁹¹. d) Two fits to the 0.7 ML data are shown. Using a distribution of binding sites (e) results in a much better fit than applying only a single binding site.

and first order desorption. Examples of synthetic TPD spectra for both cases are given in Fig. 5a) and b). These are obtained using Eq. 7 with a single $E_{\rm des}$ and using different initial adsorbate concentrations. There is a clear visual difference between both orders: first order has common peak positions, whereas zero order has common leading edges. First order desorption is associated with desorption from films of up to a complete monolayer

while zero order desorption is observed from multilayer films. The cartoons in Fig. 5a) and b) depict the microscopic origin of the order. Note how in zero order desorption the number of adsorbate species in the top surface of the solid available for desorption remains constant. The impact of monolayer *versus* multilayer behaviour in a real system is nicely illustrated in the case of methanol (CH₃OH) on highly-oriented pyrolytic graphite (HOPG) in Fig. 5c)⁹¹. Where simple visual recognition fails, an application of the initial rate method in a leading edge analysis⁹⁷ will yield o.

Analysis of TPD data to yield $E_{\rm des}$ and ν for a given o can be approached through a hierarchy of simplifications. ⁹⁶ Monolayer $E_{\rm des}$ distributions are obtained from the simplest assumption of surface concentration independent $E_{\rm des}$ using Arrhenius analysis of TPD data assuming a fixed pre-exponential factor based on Redhead ⁹⁸ and Hasegawa, Herbst and Leung ⁴⁷ of 10^{12} s⁻¹. ⁹⁹ More recently an optimisation method was proposed by Kay and co-workers ^{100–103} to estimate both pre-exponential factor and monolayer $E_{\rm des}$ distribution. Fig. 5d) nicely illustrates the impact of the data inversion method on the simulation of the TPD of a sub-monolayer quantity of CH₃OH from HOPG with a single $E_{\rm des}$ and a distribution of $E_{\rm des}$ as given in Fig. 5e). ⁹¹

For the sake of completeness, we present below a brief overview of other experimental methods used to study adsorption-desorption mechanisms. In the 1970's, a technique relating the adsorbate structure determined by LEED (Low Energy Electron Diffraction) patterns with Clausius-Clapeyron analysis of equilibrium adsorption isosteres was commonly used to determine the binding energy. 104,105 More recently, desorption behavior of molecules was studied by the TD-XPS (Temperature Desorption X-ray Photoelectron Spectroscopy) method, a combination of desorption theory and surface spectroscopic techniques. 106 The main disadvantage of these techniques is that they can be mainly used for studying reversible adsorption systems. Surface calorimetry can be employed in the case of dissociative and reactive adsorption to measure the liberation of adsorption heat 107 (and references therein) and thus to derive the binding properties of the systems. Recently,

a TPD-derived technique, i.e. the TP-DED (Temperature Programmed-During Exposure Technique) was employed to deal with adsorption-desorption behavior of reactive systems. ³⁹ Collision-induced desorption is also used to look at desorption energetics using hyperthermal atom collisions with the surface bound species to cause desorption and measurement of the desorption cross-section using a surface sensitive spectroscopic method (RAIRS, XPS, TPD itself) to measure surface coverage as a function of time. Variation of the incident collider energy gives a threshold and using two colliders of different mass allows the binding energy to be determined. This is potentially a tool for measuring binding energies of radicals. ¹⁰⁸

Finally, nanoparticle mass spectrometry has been proposed as a method to study surface reactions, adsorption and desorption of gases on the surface of nanoparticles. ^{109–111} This nondestructive method, based on optical detection, allows the determination of the absolute mass of charged particles in a three-dimensional quadrupole trap.

4.2 Computational methods

In general, one could state that the desorption data of stable species are relatively straightforward to determine experimentally, whereas for unstable species, like radicals, this is much harder, since these are more difficult to prepare and deposit and once deposited they are likely to react before desorbing. Also the chemical energy released upon reaction may trigger a desorption event. Moreover, other characteristics of the surface (e.g., morphology and porosity) govern the thermal desorption process, inducing a coverage dependence of the binding energy or the distribution of binding sites. To this end, complementary computations are very useful, although open-shell systems are computationally also harder to treat.

The binding energy is typically defined as the desorption enthalpy at 0 K, $\Delta_{\text{des}}H(0)$, or the adsorption enthalpy at 0 K with opposite sign, $-\Delta_{\text{ads}}H(0)$. These are related to the

empirical binding energy, E_b, through

$$\Delta_{\text{ads}}H(0) = H(0)_{\text{S/M}} - (H(0)_{\text{S}} + H(0)_{\text{M}}) =$$

$$E_{\text{S/M}} + E_{\text{S/M}}^{\text{ZPE}} - \{(E_{\text{S}} + E_{\text{S}}^{\text{ZPE}}) + (E_{\text{M}} + E_{\text{M}}^{\text{ZPE}})\} =$$

$$\Delta_{\text{ads}}E + \Delta E^{\text{ZPE}} = -E_{b}$$
(9)

where $\Delta_{\rm ads}E$ is the adsorption energy based on the absolute electronic energies, ΔE^{ZPE} the variation of the ZPE corrections, and where the subscripts refer to the surface/molecule complex (S/M), the isolated surface (S) and the isolated molecule (M) supposedly at infinite distance from each other (for more details on the nature of these expressions, the reader may refer to these papers ^{112,113}). The ZPE corrections are typically carried out using frequency calculations in the harmonic approximation. Within these approximations, ZPE's are often overestimated, especially when dealing with relatively weakly bound systems which typically show a large anharmonicity in their interactions. ¹¹⁴

There is a whole arsenal of different computational techniques available, with different levels of accuracy and sophistication, to calculate the quantities in Eq. 9. In general, these techniques are classified by (i) how they determine the energy: quantum mechanically or classically, (ii) the description of the system: isolated molecule, cluster model, or periodic surface, (iii) the size of the system and (iv) dynamics of the system: only 0 K data or temperature dependence. Notice that Eq. 9 does not include any temperature effects. Here, we will briefly discuss these different aspects.

A variety of different quantum chemical methods, also often referred to as electronic structure calculations, exists, which can be classified into two major groups: methods based on the wave function (i.e., Hartree-Fock (HF) and post-HF methods) and those based on the electron density (i.e., the so-called density functional theory (DFT) methods). Post-HF methods yield, in principle, the most accurate computational binding energies. The golden standard in this respect are coupled cluster calculations (CCSD(T) and higher), ¹¹⁵ but these

methods are prohibitively expensive to apply to adsorbate-substrate interactions; they are hence mainly used for dimers and small clusters. Although dimer calculations between, for instance, water and the adsorbate of interest, can be a starting point for a binding energy estimate, 116 one will miss important features like many-body electrostatic and dispersion effects and binding site distributions over a large substrate. DFT methods have become computationally cheaper alternatives to the wave function-based ones, in which well-designed DFT methods provide acceptable accuracy. 117 The advantage of DFT over wave-function based methods is their applicability to both molecules and extended systems. However, the quality of the result heavily relies on the chosen functional. Despite many attempts to identify the "best functional for everything", the results remain ambiguous, as the trends are highly dependent on eventual peculiarities of the studied systems ¹¹⁸. For closed-shell species, it has been shown that the B3LYP-D3 method performs very well for a wide range of molecules, while for open-shell methods the M06-2X functional provides accurate values. 119 In the same line, the functionals wB97X-D and M06-2X have been shown to give very similar results for the interactions of OH, HCO and CH₃ on water ice surfaces ¹²⁰. Calculated binding energies are sensitive to the number of dangling-H and dangling-O atoms at the binding site that interact with the radical, where the electrostatic attractions, orbital interactions, and Pauli repulsion control the strength of the binding energy. ¹²¹ Thus, a range of binding energies is possible for each radical species.

Standard DFT methods, however, do not account for long-range non-covalent (i.e., dispersion-based) interactions ^{122,123}. A pragmatic solution is to add these contributions to the DFT energies *via* an *a posteriori* correction term (the so-called DFT-D scheme) ^{124–127}. While this works reasonably well for larger molecules, the adsorption of small molecules is one of the biggest challenges in DFT, even with modern methods to account for electron dispersion. ¹²⁸ Indeed, calculations of the adsorption energies of small molecules to graphene and benzene show serious overbinding. ^{129,130}

Classical simulations that use analytical descriptions for the interaction potential are

computationally much less demanding and can treat large amorphous surfaces with many different binding sites. With Molecular Dynamics (MD) simulations, it is further possible to include temperature, to perform statistical averaging and to study dynamical effects. Average binding energies, the related error (standard deviation) and binding energy distributions can be thus derived from the statistics, characterized by a most probable value and a distribution width that reveals information on the diversity of adsorption sites. 131 For some systems, information about surface diffusion can be obtained as well^{42,132}. The accuracy of these simulations depends heavily on the accuracy of the analytical interaction potential. Ab initio molecular dynamics simulations (AIMD), which use DFT to calculate the forces on the atoms, offer a plausible solution. However, the computational cost of AIMD limits the size and time scales of the systems to be studied and MD using classical potentials remains a method of choice for systems containing thousands of atoms. If accurate coupled cluster calculations of dimer structures are used to construct these potentials, the accuracy can be better than DFT. ¹³³ Recent studies have also successfully combined statistical exploration and electronic structure calculations using hybrid QM/MM methods. Here a QM part, which is treated at the quantum mechanical level, is embedded in a larger region which is described using computationally cheaper molecular mechanics (MM), or force fields. In addition, within the ONIOM scheme, ^{134–136} to avoid problems inherent to QM/MM methods, due in particular to the defaults of the classical force fields parametrization, a combination of various QM levels may be chosen with the important part of the system being treated at the high level and the rest at a lower, cheaper, level (this reads QMHigh:QMLow). When it is coupled with a MD sampling, several configurations can be explored resulting in distributions of the adsorption energies. This method has produced very satisfactory results for small molecules, atoms or radicals on both crystalline and amorphous ices. 120,137

Adaptive Kinetic Monte Carlo (KMC) is an alternative technique that combines the atomistic description of molecular dynamics simulations with the ability to probe the long

timescales of KMC. ^{134–136} These timescales are in the order of milliseconds, as compared to nanoseconds for classical MD and picoseconds for AIMD. Time-averaged binding energies, binding energy distributions and even diffusion constants can be obtained for a larger number of systems and larger temperature range than for MD^{114,133,136,138}.

Since only a limited number of atoms can be treated, a surface is typically artificially enlarged through periodic boundary conditions (PBC), where atoms on one boundary of the simulation cell interact with atoms on the other end. Surfaces are simulated using a "slab model", consisting of a finite number of atomic layers in one direction and PBC in the other two directions. The 3D bulk structure is shown in Fig. 6a. Fig. 6b shows slab models for the (001) and (100) surfaces of hexagonal water ice. Amorphous systems can also be modelled using a slab model, provided that the unit cell is large enough to ensure local disorder. As structural atomistic details are not available directly from experiments, the usual way to arrive at an amorphous material is to start from a crystalline bulk and simulate a melt/quench process using MD runs at relatively high temperature to ensure loss of order ^{139,140}. An example of this procedure is shown in Fig. 7a taken from Ásgeirsson et al. ¹⁴¹. Slab models can be used in combination with classical force fields and DFT using either Gaussian type functions or plane-waves to describe the electron density.

An alternative to PBC is using clusters, some paradigmatic examples for water ice being presented in ^{142–147}. This approach is particularly appealing in combination with post-HF methods as implemented in molecular codes which typically use atom-centered basis sets without periodicity. A cluster can either be generated by extracting a part from the bulk structure (see Fig. 6c) or by combining individual molecules (see Fig. 7b ^{148–150}). The main disadvantages of the cluster approach are the limited size of the clusters, a high surface-to-volume ratio and non-desired edge effects. A smart solution is the QM/MM approach as discussed previously. An example of the application for an amorphous water ice system is shown in Fig. 7b ^{151,152}. Here, ice was initially generated through MD simulations with PBC. Then, a large cluster was created by cutting out a hemisphere from the bulk. Only the

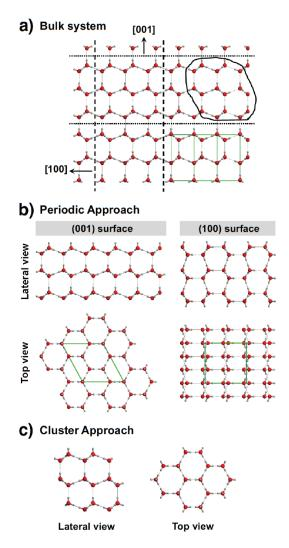


Figure 6: Modelling strategies to generate periodic and cluster water ice surfaces from the crystalline bulk of hexagonal ice. a) Periodic bulk structure of hexagonal ice. Unit cell is shown in green, b) Top and lateral views of the periodic (001) and (100) water ice surfaces. They are generated by cutting out along the [001] and [100] directions (shown in a). Unit cells are shown in green. c) Top and lateral views of a cluster model extracted from the bulk structure. The fragment to extract is the structure inset shown in a).

molecules visualized in ball-stick mode are at the QM level. For more details on surface modelling of interstellar materials, we refer the reader to this review. ¹⁵³

4.3 Astrochemical models

Astrochemical gas-grain models are typically based on integration of rate equations. ¹⁵⁴ The thermal desorption rate is one of many terms included in these equations. Generally,

Amorphous periodic systems Crystalline I_h surface Amorphous surface Amorphous surface Amorphous surface inset top view

Figure 7: Modelling strategies to generate amorphous structures for water ice surfaces adopting periodic (a) and cluster (b) approaches. a): Amorphisation of the crystalline I_h surface by means of Molecular Dynamics simulations (adapted from Ásgeirsson et al. 2017). b): Water clusters that are calculated at a full quantum mechanical (QM) level (top) or at a QM/MM level (bottom).

this rate is included following a first order desorption process according to Eq. 7, irrespective of the thickness of the ice. The surface concentration $n_{i,abs}$ is typically taken as the concentration over the full mantle per square area. Some models reduce this concentration by a factor for the thickness of the ice. For a pure ice, desorption changes from zeroth order in the multilayer regime, to first order in the monolayer regime using the reduction factor. For mixed systems, this does not fully hold since it assumes homogeneous mixing at every time. Multiphase models, like proposed by Hasegawa and Herbst, 155 solve this to some extent. Here, the ice mantle is divided into two parts; a surface part from which desorption can occur and an inert inner part which can replenish the surface. Fayolle et

al. 156 have shown that such a three-phase model can indeed capture some transitions from zero to first order.

Astrochemical databases for binding energies exclusively focus on tabulations of first order data as in Section 4. As explained above, experimentally the order is in many cases not limited to first order, depending on the system and the regime (monolayer vs. multilayer) that is probed. The presence of o in Eq. 7 complicates tabulating TPD data for direct use in astrophysical models. The unit of the pre-exponential factor, for instance, depends on the order of the desorption process. These pre-exponential factors can however be easily interconverted by placing the zero and fractional order data on a pseudo-first order basis using a suitable monolayer surface density, $n_{\rm i,ads,0}$, to scale the pre-exponential factor.

Penteado et al. ¹⁵⁷ studied the effect of uncertainties in the binding energies on an astrochemical two-phase model of a dark molecular cloud, using the rate equations approach. The binding energy of H₂ was found to be of critical importance for the chemistry of several simple ice species. The freeze-out of H₂ that occurs for high H₂ binding energies gives access to different parts of the reaction network, leading to a more methane-rich ice, instead of a methanol-rich ice that is found for lower binding energies. Grassi et al. ¹⁵⁸ found that the surface chemistry drastically changes when multiple binding sites are considered, instead of a single value binding site. They covered a range of different conditions, typical for the surroundings of a proto-star or in the disk mid-plane. A kinetic Monte Carlo study ¹⁵⁹ showed for H₂ formation that even the spatial distribution of the different binding sites over the surface can have a large effect on the chemistry. Implementation of different spatial distribution is not possible in rate equations and the implementation of a distribution of binding sites is computationally very costly. Moreover, the exact shape of the binding energy distribution function will play a key role in the evolution of these chemical models.

5 3. Case studies in models and experiments

To further this pedagogical discussion, it is appropriate to consider some relevant case studies to illustrate both the issues that arise in experimentally and computationally exploring representative systems and the impact of such studies on astrophysical models.

5.1 Thermal desorption of solid water

Water (H₂O) is the most abundant ice component in astrophysical environments 17,160 . H₂O is readily detected in the solid state through its 3.07 μ m O–H stretching absorption band and has been studied extensively $^{161-166}$ and references therein. These data allow us to explore some of the complexity of this simple system.

The first issue that we have to address is the structural complexity of solid water that gives rise to a multitude of different forms of solid water produced at low temperature and under high and ultrahigh vacuum (Table 1). In the laboratory, H_2O is typically deposited onto a solid surface at low temperatures, about 10 K, where it is believed that film growth occurs by ballistic deposition. The incoming H_2O molecules "hit and stick" to the surface leading to a low-density, porous amorphous solid H_2O with a relatively short average O–O distance in the ice matrix. ¹⁶⁷ Warming of this H_2O ice to temperatures between 30 and 70 K leads to the coalescence of the pores ^{168–170} or to their collapse to form high-density, non-porous (np) or compact amorphous solid H_2O ; this phase change is not apparent in infrared spectroscopy, but can be detected through various other analytical techniques ^{171–173} and is accompanied by an increase in the average O–O distance in the solid matrix. Further annealing leads to the formation of the cubic crystalline phase above 140 K ^{174,175}. At higher pressures, approaching those of planetary atmospheres, crystallisation is into the well-known hexagonal phase of crystalline solid H_2O .

In addition to thermal processing, radiation of various types can result in compaction of porous amorphous solid H_2O^{176} . Radiation can also induce amorphisation of crystalline

Table 1: Overview of names for the different solid water phases upon deposition under low pressure (i.e. high and ultrahigh vacuum) conditions and the temperatures at which they occur.

0–80 K	80–120 K	120–160 K	> 160 K
Porous amorphous	Compact amorphous	Crystalline	Gas
HDA	LDA	I _c (cubic)	
p-ASW	np-ASW	I _h (hexagonal)	
_	c-ASW	CSW	

 $H_2O^{177,178}$. However, it should be recognised that in cold dense astrophysical environments, H_2O is reactively accreted from H and O atoms rather than growing by simple molecular deposition $^{179-182}$. In principle, the release of reaction enthalpy in forming H_2O should provide sufficient local thermal input to ensure that the resulting amorphous film is of a compact nature. Moreover, reaction enthalpy release from other molecular formation processes can also drive compaction 183,184 . Thus, it is highly likely that H_2O ice in most astrophysical environments is of a compact, amorphous solid nature $^{183-185}$.

High quality TPD data for solid H_2O exist that on some substrates demonstrates zero order desorption from the lowest of coverages, 99,186,187 which is consistent with de-wetting of the H_2O from the surface and formation of agglomerated water clusters as the film sublimes; *i.e.* the H_2O - H_2O interactions are stronger than the H_2O -surface interactions. While on other surfaces, there is clear evidence of wetting behaviour, *i.e.* the H_2O - H_2O interactions are weaker than the H_2O -surface interactions, and the formation of a monolayer occurs at the substrate surface on which multilayer growth occurs. ¹⁸⁸ Fig. 8 illustrates these observations in the case of H_2O adsorbed on San Carlos Olivine and on HOPG. The leading-edge analysis (dashed curve) shows an example of how desorption parameters can be determined from TPD curves in the case of zero order desorption. One can note that such parameters are in good agreement with that presented in table 3 of section 4. Finally, we stress that both TPD curves in Fig. 8 show evidence for the crystallisation of H_2O as a low temperature shoulder on the TPD profile (around 145 K).

Of course, analysis of the zero order behaviour of the multilayer films yields consistent

activation energies for desorption and pre-exponential factors for both the amorphous and crystalline phase. This is consistent with the general view that desorption of multi-layer films is unaffected by the nature of the underlying substrate. On those substrates from which only zero order desorption is observed a logical question springs to mind. When does H_2O become mobile enough to agglomerate? Temperature programmed IR spectroscopy suggests that de-wetting might occur on a laboratory timescale at around $40~\mathrm{K}^{99}$. However, more detailed time- and temperature-resolved IR studies reveal that agglomeration occurs on laboratory timescales at temperatures as low as $18~\mathrm{K}^{189}$ and is accelerated by reaction enthalpy release 190 . However, the latter is likely to have less impact in astrophysical environments where the rate of enthalpy release is much lower. This points to a picture of the initial phases of icy mantle development on a grain where three dimensional H_2O islands pepper the grain surface with bare grain surface between. This contrasts markedly with the widespread belief that icy mantles grow in a layer-by-layer fashion.

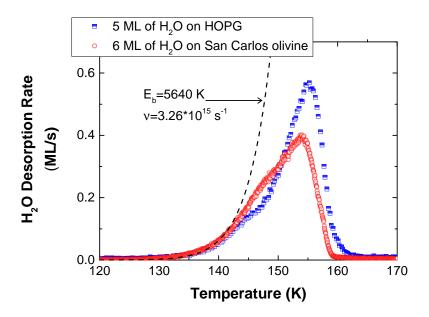


Figure 8: Comparison of TPDs of solid water from HOPG or San Carlos olivine surfaces. The dashed curve is an exponential trend obtained by using an E_b =5640 K and a ν =3.26 × $10^{15} {\rm s}^{-1}$.

5.2 Thermal desorption of carbon monoxide on and from solid water

After H_2O , carbon monoxide (CO) is the next most abundant species found in astrophysical ices. CO ice is readily detected in the infrared via the C-O stretching vibration at around 4.67 μ m. Three peaks are frequently evident in this spectral window - two relatively narrow features around 4.674 and 4.665 μ m and a broader component around 4.681 μ m. The first is usually attributed to CO in an 'apolar' environment, *i.e.* an environment where weak van der Waals interactions dominate, as in a pure CO ice. The small feature at 4.665 μ m is either ascribed to mixtures of solid CO and $CO_2^{191,192}$ or to crystalline CO ice 193 . The broad feature $^{193-195}$ is generally attributed to CO in a hydrogen bonding environment 196,197 . This motivated many experimental studies on CO mixed with H_2O . However, recent observational studies show that the hydrogen-bonding environment is likely due to CH₃OH instead of water 159,198 , where CH₃OH is formed through the hydrogenation of CO. $^{54,199-201}$

Equilibrium measurements of CO adsorption on ice have been reported by Allouche *et al.* 202 . Single values for the enthalpy of adsorption are reported for a number of samples of ice derived from isosteric measurement at temperatures between 43 and 48 K in the range 1060-1240 K. This is perhaps a hint towards the heterogeneity of the solid H₂O surface and a distribution of the CO binding energies. Detailed surface science studies of the CO-H₂O system followed 164,203 . While the focus of these works was clearly on the role of trapping of CO in the ice, a kinetic analysis of the TPD data yielded desorption parameters for CO solid ($E_b = 830\pm25$ K and $\nu = 7\pm2\times10^{26}$ cm⁻² s⁻¹) and for the monolayer of CO adsorbed on solid H₂O ($E_b = 1180\pm25$ K and $\nu = 5\pm1\times10^{14}$ s⁻¹). 164 A comparison of the detailed kinetic analysis of these experiments is shown in Fig. 9. Clearly, the single activation energy for desorption of CO from the solid H₂O surface ensures adequate reproduction of the experimental data. However, the tailing to high temperatures suggests that this might be a woefully inadequate description of the interaction of CO with a porous amorphous solid H₂O surface. Indeed, in Collings et al., 164 this tailing is discussed in

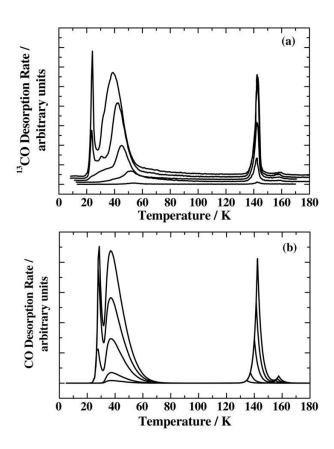


Figure 9: TPD of 13 CO (1.28, 5.13, 25.6, 51.3, and 76.9×10^{14} molecules cm⁻²) adsorbed at 8 K on H₂O (5.7 × 10^{17} molecules cm⁻²) adsorbed at 8 K, at a heating rate of 0.08 K s⁻¹, offset for clarity; (b) Simulated TPD of CO (1.28, 5.13, 25.6, 51.3, and 76.9×10^{14} molecules cm⁻²) from H₂O (5.7× 10^{17} molecules cm⁻²) using the model with rate equations listed in the paper using a heating rate of 0.08 K s⁻¹, initial populations of CO bound to water in pores are 1.28, 5.13, 20, 20, and 20 × 10^{14} molecules cm⁻² respectively, with the balance as solid CO. Reproduced from Collings et al. 164

terms of CO diffusion into the porous structure of the substrate over the solid H_2O surface and out of the porous structure via gaseous diffusion. However, the commonality of the trailing edges and the lowering of the peak desorption temperature for CO leaving the solid H_2O surface is entirely consistent with first order desorption from a heterogeneous surface exposing a range of binding sites and hence a distribution of binding energies. Kay and co-workers have recently measured this distribution 103 and report binding energies ranging from 11 to nearly 2040 K with an optimised pre-exponential factor of 3.5×10^{16} s⁻¹. Even in the simpler case of compact ASW (Amorphous Solid Water) where trapping and

diffusion are limited, three independent studies $^{205-207}$ have used fixed pre-exponential factors derived from the harmonic approximation by Hasegawa et al. 47 of 7.1×10^{11} s⁻¹, or from the work of Redhead 98 as 1.0×10^{12} s⁻¹; (see table 5 for a more detailed list of pre-exponential factors), and obtained binding energy distributions ranging from 1000 to 1400 K. These values however differ from the one determined by more recent and detailed work of Smith and co-workers 103 (1503 K, 1.9×10^{13} s⁻¹).

Furthermore, the question as to which set of parameters to use is moot as it is possible to compare the data by recognising that, as proposed in reference, ²⁰⁸

$$k(T) = \nu_1 e^{E_{1,des}/k_B T} = \nu_2 e^{E_{2,des}/k_B T},$$
 (10)

where ν_1 and ν_2 are the pre-exponential factors, associated with the desorption energies $E_{1,des}$ and $E_{2,des}$, respectively, of the adsorbed molecules on the surface, and T is the experimental temperature of the surface, at which the desorption is observed. To illustrate, we compare the apparently contradictory results from above. Re-scaling the pre-exponential factor of $3.5 \times 10^{16} \ s^{-1}$ to $7.1 \times 10^{11} \ s^{-1}$ corresponds to reducing the lower bound of the binding energy from 1320 to 1000 K (assuming T = 30 K), and the upper bound from 2040 to 1560 K (assuming T = 45 K). In others words, the lower bound exactly matches, and the upper bound is slightly higher in the case of porous water ice than that of compact ice, which is exactly as reported in the literature. 205,207

We underline here that experimental studies agree on the desorption rate, but the choice of the coupled parameters, E_{des} and ν , may lead to apparent discrepancies. The use of equation 10 makes it possible to compare the derived coupled parameters.

The final important point to make is that the surface morphology, as well as composition, directly influences the binding energy distribution of adsorbates on the water ice surface. We can see the effect of this surface heterogeneity on the water ice surface in relation to its significant impact on the position and width of the spectral bands of

adsorbed CO^{209} . Interactions of CO with other model substrates have been reported including amorphous silica 99,209 . Typically on amorphous silica, the interaction with CO is considerably weaker and ranges from 720 to just over 1200 K assuming a pre-exponential factor of $1.0 \times 10^{12} \, \mathrm{s}^{-1}$, as is normally, if incorrectly, assumed for a physisorption interaction. This would clearly suggest a preference for adsorption of CO on solid water surfaces over the bare substrate if thermal desorption was the only desorption pathway available in astrophysical environments.

6 4. Tables of recommended values

Astrophysical models are all based on a parameterization of the physical properties of matter. In particular, in astrochemical models, physical parameters, such as the binding energy of chemical species on icy/bare surfaces are assigned to each species used in the model. The focus of this section is to review and discuss the values of binding energies commonly used in the astrochemical community. Taking into account the diversity of astrophysical environments in terms of chemical composition and the characteristics of the dust grains, it is not possible to provide a complete overview here, and we have restricted our selection to the most abundant molecules clearly identified as solid state species and to those species that hopefully will be identified on interstellar ices in the frame of the upcoming JWST programs.

It has long been assumed that the binding energies of pure chemical species could represent the volatility of a species in different astrophysical environments. However, it is established that molecular ices are composite, and moreover that only molecules at the surface (or able to access the surface through cracks in ice cover) may desorb. Thus we have seen before that we can distinguish desorption of thick layers of pure bodies from the surface desorption of these same species. We have therefore chosen for this article not to recall the properties of pure substances, which can for example be found in Fray & Schmitt⁹² (and references therein), but to compile data on binding energy from model surfaces. We have considered three types of astrophysically relevant surfaces: *water ice*, and in particular compact ASW, since it is the major constituent of astrophysical ices; *silicate and carbonaceous surfaces* that represent bare grain surfaces (we propose a compilation of existing values of both silicates and/or carbonaceous surfaces).

The objective of the tables is to list the existing experimental and theoretical values on the different surfaces and in the sub-monolayer regime, showing the disparity of the studies, and then to propose a single value, a simplified version recommended to those who would like to use a single value in the framework of a more complicated astrophysical

model, which would not be able to deal with energy distributions for example.

6.1 Description of the parameters

We have seen in section 2 that there are many ways to represent a binding energy, but that one can concentrate on a couple of values (E_b , ν) *i.e.* binding energy and pre-exponential factor, if one approximates a desorption of order 1. However, E_b is dependent on the fractional coverage of the surface and binding energies are in principle represented by a distribution. When this distribution is measured or calculated, we provide the values E_{10} and E_{90} which correspond respectively to 10% and 90% of the monolayer desorption (and therefore inversely for the coverage fraction), as well as E_{mode} which corresponds to the maximum of the distribution. Since the E_b increases with decreasing coverage, we will therefore need to have $E_{10} < E_{mode} < E_{90}$. Fig. 10 illustrates our convention for the parameters.

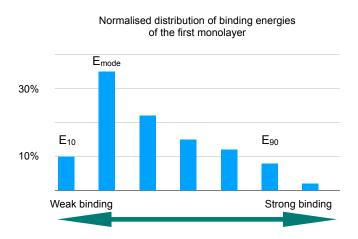


Figure 10: Representation of the binding energy distribution of the first monolayer of adsorbate. E_{10} (resp. E_{90}) represents the binding energy after 10% (90%) of desorption. E_{mode} corresponds to the E_b of the largest number of adsorption sites.

In this review, we present a table containing E_b and ν for different chemical species and surfaces. When the distribution is not measured, the average value and its uncertainty is given. The same is done for the pre-exponential factor ν . We choose a value of 10^{12} s⁻¹, if

the value of ν is not clearly specified in the considered reference.

For the Tables in this section, we distinguish reliable and well-established values from simple educated guesses by using two safeguards: i) each parameter is associated with a reference in the text that will quote as exhaustively as possible the related articles. When several sources exist, then we show the value **in bold** and motivate our choice. When there is at least one study, then we use normal font, and when it is a default choice, or established with empirical rules we use italics. ii) we divide explicitly the table into two parts. One is devoted to the collection of literature data, and it can be left empty if not existing. The second one is for recommended values and will be completed. We provide all relevant information in order for readers to make well motivated choices, as eventual issues are clearly mentioned as well. Generally speaking, when we have to pin point a value from a distribution to a "unique recommended value" (knowing that it is an oversimplification), we consider whether the species is abundant or not. If it is an abundant species, its surface coverage can be important, and therefore we chose the mean values (or E_{mode}). If the species is less abundant we consider the values of the low coverage, which is defined by the upper bound of the distribution.

We stress that the recommended ν has been estimated through the Transition State Theory (TST) (see the extensive discussion in section 6) while by equalizing the desorption fluxes of the given species at T_{peak} :

$$\nu_{TST} * e^{-\frac{E_b}{k_b T_{peak}}} = \nu_{LV} * e^{-\frac{E_{LV}}{k_b T_{peak}}} \tag{11}$$

we can calculate the recommended E_b using:

$$E_b = E_{LV} - T_{peak} * ln(\nu_{LV}/\nu)$$
 (12)

where E_{LV} , v_{LV} , and T_{peak} are the desorption parameters chosen from literature; T_{peak} is the temperature at which the maximum desorption rate for a 1 ML TPD is found for a given

species. We stress that the selected species are listed, both in the tables and in the guiding text, in ascending order of the recommended E_b value.

6.2 Parameters for species thermally desorbing from compact ASW

The first column of Table 2 lists our choice of the 21 most important molecules. The second set of columns entitled "Literature data" corresponds to values gathered from the literature and presented as a couple of pre-exponential factors and binding energies, in terms of a distribution if possible, or mean and spread or unique value if not. These can be experimental or calculated values. Then the last column, one of the legacies of this article, consists of recommended couples of pre-exponential factors and binding energies. The way we determine the pre-exponential factor will be explained in the next section. Below we discuss separately the properties of the 21 selected species.

- H_2 There have been many studies reporting directly or indirectly the binding energy of H_2 on porous ASW, both experimentally and theoretically $^{119,210-212}$. Sophisticated quantum statistical treatments have even established the difference in binding energy of ortho- and para- H_2 , that was observed and calculated in previous work 210,213,214 . We adopt the mean value E_{mode} since H_2 is over-abundant at low temperatures (< 15 K). We draw attention to the fact that reading the overview table could suggest that the binding energy of H is less than that of H_2 . This is not clearly established. The lower limit for E_b of H_2 from experimental work is shown in italics. However, given the temperatures of the measurements (usually at least 8 to 10 K) it is not possible to measure E_b values much smaller than 300 K (because it would desorb rapidly). The multilayer E_b of H_2 is estimated to be 111 K ($\nu = 10^{12} s^{-1}$). 215
- **H** Despite the fact that H is certainly the most important reactive species to consider in astrophysics, experimentally measuring the binding energy of such a radical to a

surface is a real challenge. Most experimental studies have focused more on diffusion than on desorption. However, these two processes are almost impossible to decouple. There is a reported experimental value $E_b = 50 \text{ meV}$ (580 K) for *porous* amorphous ice, reported in the article of Wakelam et al. 25 In this article, several experimental references are compiled. 43–45,212,216,217 Since binding energies of atomic H cannot be directly determined, most values originate from computational work. However the difficulty here is to define properly compact ASW from a theoretical point of view. Porous amorphous water ice can be simulated with cluster calculations²¹⁸ because the binding energy is determined by the topology of the water ice surface at the molecular scale. 219 Theoretical results obtained with crystalline ice match better with experimental findings on compact amorphous surfaces (and of course crystalline ones) whereas calculations on amorphous surfaces compare very well with experiments made on porous amorphous surfaces. ²²⁰ Therefore it is not a priori clear to decide which set of values should be recommended for use. The binding energy ranges from 20 to 24 meV for the case of crystalline ice, whereas it is 22-63 meV in the case of ASW. Despite the fact that experimental estimates are pointing to values lower than 29 meV for D atoms, ²¹² we adopt the conservative values of the calculations made on the ASW substrate by Senevirathne et al., 220 and which correspond to values determined experimentally for *porous* ASW, and to the conclusion in Wakelam et al.²⁵ The values recommended for future use are the conversion of the couple E = 580 K = 50 meV, to the new proposed value of ν (T = 12 K) (see next section for the determination of pre-exponential factors). We mentioned earlier that we would adopt the high value of the binding energy distribution in the case of an adsorbate of low surface concentration. So we need to justify why H is considered to have a low coverage on grain surface: it is due to its high mobility and high propensity to react even through tunneling, that makes this atom, while very abundant, quickly transformed at the surface of grains.

- N Due to similar polarisabilities, C, O, and N binding energies have been established at 800 K in the pioneering paper of Tielens & Hagen. 221 The E_b of N has been found to be relatively close to the initial value. Calculations have confirmed the lower value range of this E_b . 147
- N₂ Different works measured values between 970 and 1155 K for the mono- or submonolayer regime 103,206,222,223 with big discrepancies for the ν value: Smith et al. 103 measured 4.1×10^{15} s⁻¹, Fayolle et al. 206 6- 10×10^{11} s⁻¹, while Nguyen et al. 223 reported 10^{13} s⁻¹. To calculate the recommended value, we consider the probable presence of co-absorbed CO that lowers the binding energy (see later paragraph on surface segregation effects). E_b for this species on both crystalline and ASW has also been calculated theoretically. 119
- O_2 Binding energies of O_2 span from 1500 to 900 K for coverages that go from 0 to 1 ML, respectively. ^{205,207,222,224} To calculate the recommended value, we consider the couple of values (1104 K, 5.4×10^{14} s⁻¹) proposed by Smith et al. ¹⁰³ E_b for this species on both crystalline water and ASW has also been calculated theoretically. ¹¹⁹
- ${
 m CH_4}$ The methane parameters in the sub-monolayer regime have been measured both on ASW and on graphene 103 as well as computed theoretically. 119
- CO CO is an emblematic molecule for which desorption from water has been widely studied, theoretically and experimentally (e.g. 114,119,164,222). Distributions of E_b have been independently established experimentally on compact ASW, leading to close conclusions. 205,206 We note here that values on porous water ice can be much higher (up to 1500 K).
- O Tielens & Hagen²²¹ have proposed a value of around 800 K. In recent years, the binding energy of O has been challenged both experimentally and theoretically, and a value about twice higher (1300-1700 K) was estimated.^{39,225}

- C_2H_2 A recent study ²²⁶ has measured the binding energies of many small hydrocarbons, and we kept C_2H_2 as an example. In this paper, distributions, pre-exponential factors and variations from one molecule to another can be found.
- CO₂ Different studies^{205,227–229} have led to close results, also from a theoretical side.¹¹⁹ As an example direct comparisons from the table are not easy since order of desorption and pre-exponential factor vary. The binding energy of the monolayer is actually very close to that of the multilayer.
- H_2S We use 2700 K, the empirical value derived by Wakelam et al.¹¹⁶ that is in good agreement with the theoretical value derived by Oba et al.²³⁰ and those by Ferrero et al.¹¹⁹ For the sake of completeness, we stress that two E_b values (1800 and 2800 K) have been calculated depending on the bonding arrangement between H_2S and H_2O .
- H_2CO This molecule has been studied in sub-monolayer regime²³¹ and E_b = 3260 K was measured. H_2CO is known to readily polymerise and therefore as the concentration rises during desorption when mixed with water will self-react prior to its desorption. E_b for this species on both crystalline water and ASW has also been calculated theoretically.¹¹⁹
- **CS** Wakelam et al¹¹⁶ provided an estimation of E_b of 3200 K (ν = 10¹² s⁻¹)
- **HCN** We use the empirical value derived by Wakelam et al., 116 which is in agreement with TPD curves published in Theule et al. 232 E $_b$ for this species on both crystalline water and ASW has also been calculated theoretically. 119
- **NH**₃ The multilayer E_b of NH₃ is often reported (e.g. 3070 K, ν = 2×10¹² s⁻¹²³³), but there is no specific experimental study of NH₃ on ASW. Due to its H bonding, it may be partly integrated to the water network and its E_b on ASW is actually higher. TPD data are shown in Collings et al. ¹⁶⁴ A peak is seen at around 90 K, compatible with

the multilayer desorption, and followed by a desorption tail. Although the initial substrate is not compact ASW but porous ASW, it is more or less what was measured from compact ASW (Dulieu, private com). So there is a broad distribution of binding energies starting from approximately 3000 K (ν =10¹² s⁻¹) to 4800 K (ASW itself). These values are in agreement with the lower limit range of E_b provided by Ferrero et al. ¹¹⁹ by means of quantum chemical simulations. A higher value has been reported (empirical method) by Wakelam et al., but taking into account the desorption of water itself, we keep the ceiling value of 4600 K because of the low abundance of NH₃ (< 0.1 of H₂O).

- OH OH is a radical, therefore, during the heating ramp of conventional TPD, it has a large chance to diffuse and react, making the experimental evaluation of the desorption parameters almost impossible. There is however an experimental value reported but not detailed 234 of 4600 K, slightly less than the E_b of water, but well above the reference value of OSU gas-phase database (2850 K). It has been confirmed by a systemic empirical approach, 25 and by quantum calculations where broad binding energy distributions have been found, also in an independent work. 119 Average values have been estimated to lie between 4300 and 4990 K. 120,235
- H_2O It is intrinsically not possible to provide a value for the binding energy of water on ASW in the sub-monolayer regime, since it constitutes the surface. Moreover, we have seen that the water can undergo crystallisation before it desorbs, thus delaying the desorption (shoulder in Fig 8). Therefore we can provide the binding energy of ASW itself, which is different and slightly lower than that of crystalline water. This value has been measured ($E_b = 5640 \text{ K}$, $\nu = 3.26 \times 10^{15} \text{ s}^{-1}$) 236 and is in agreement with other measurements 186,229 and theoretical calculations. 119 We remind the reader that this value is lower than that of crystalline (cubic) ice. See ref 236 for comparison as well as for values of deuterated water.

- **CH**₃**CN** Together with its isomer CH₃NC, acetonitrile has been studied both experimentally and theoretically, and distributions of E_b as well as pre-exponential factor have been provided. ^{119,237,238}
- CH₃OH The desorption parameters of methanol have been studied both experimentally and theoretically 119,239 on ASW, even if it was a D₂O thin film. The authors report a value of 4800 K for ν = 10^{13} s⁻¹. It is close to the empirical value reported in Wakelam et al. of 5000 K, but this last one is discarded because it is slightly above the value of water, which is not what is observed. Methanol can partly co-desorb with the water, or in greater amounts prior to the ASW.
- NH₂CHO It has been shown that formamide desorbs after the water substrate, therefore there is no direct measurement possible. However, the E_b for this species on both crystalline and ASW has been calculated theoretically. We also provide in the table an estimate of the desorption energy of NH₂CHO, which is an average from the silicate and carbonaceous substrates. This value is slightly higher than the predicted empirical one.
- C Wakelam et al. ¹¹⁶ suggested that C atoms should react with water, and so the binding energy of C has nothing to compare with physisorption and is probably an order of magnitude higher. This has been confirmed by a quantum calculation study, ¹⁴⁷ establishing the binding energy of C as chemisorption at 14300 K. This has not been confirmed experimentally and we keep this value.

6.3 Parameters for species thermally desorbing from other surfaces

In this subsection we comment on Table 3 where we report the desorption parameters of atoms/molecules interacting with bare surfaces (i.e. not covered with water ice) of astrophysical interest, e.g. graphite or silicate. The table structure is similar to Table 2. N

Table 2: Binding energies of sub-monolayer regimes on compact ASW. ν in s⁻¹ and E in K. The selected species are listed in ascending order of E value.

	Literature values							Recommended values	
Species	ν	E_{10}	E_{mode}	E ₉₀	$E_{mean} \pm \Delta E$	Reference	ν	E	T _{peak} K
H ₂	10 ¹³	300	450	600	Lmean _ \(\Delta L\)	25,210–212	1.98×10^{11}	371	20
	10^{10} 10^{12}				_	43–45,212,216,217,220			
H		255	-	700	-	39	1.54×10^{11}	450	15
N	10^{12}	640	720	880	-		1.17×10^{13}	806	35
N_2	$10^{13}/4.1\times10^{15}$	970	-	1350	1152 ± 50	103	4.51×10^{14}	1074	35
O_2	5.4×10^{14}	-	-	-	1104 ± 55	103,205	5.98×10^{14}	1107	35
CH_4	9.8×10^{14}	-	-	-	1368 ± 68	103	5.43×10^{13}	1232	47
CO	7.1×10^{11}	960	1140	1310	_	205	9.14×10^{14}	1390	35
O	10^{12}	1300	-	1700	1586 ± 480	39,116,207	2.73×10^{13}	1751	50
C_2H_2	3×10^{16}	-	-	-	3000±220	226	4.99×10^{15}	2877	70
CO_2	$9.3 \times 10^{11} / 3.0 \times 10^{7b}$	2236	2300	2346	2105±902	116,205,228	6.81×10^{16}	3196	80
H_2S	10^{12}				2700	116,165,230	4.95×10^{15}	3426	85
H_2CO	10^{13}	-	-	-	3260	231	8.29×10^{16}	4117	95
CS	10^{12}	-	-	-	3200	116	6.65×10^{16}	4199	90
HCN	10^{12}	-	-	-	3700	116,232	1.63×10^{17}	5344	137
NH_3	10^{12}	-	-	-	4600	116,164,233	1.94×10^{15}	5362	105
OH	10^{12}	-	-	-	4600	120,234,235	3.76×10^{15}	5698	140
H_2O	3.26×10^{15}	-	-	-	5640	186,229,236	4.96×10^{15}	5705	155
CH ₃ CN	10^{17}	5802	6150	6383	_	237,238	2.37×10^{17}	6253	120
CH₃OH	10^{12}	-	-	-	5000	116	3.18×10^{17}	6621	128
NH ₂ CHO	10^{12}	_	-	-	6900	116,208,240	3.69×10^{18}	9561	176
C	10 ¹²	-	-	-	14300	147	7.38×10^{14}	15981	300

^asee text for the choice of the preferred value. ^border of desorption is 1.07

and CS were not included in the present list since no data have been found in the case of physisorption. Binding properties of atomic nitrogen on bare surfaces were mainly studied in the chemisorption regime. Finally, we stress that recommended ν values can differ up to 30-40% with respect to those listed in Table 2 since T_{peak} depends on the considered surface.

H We consider here only physisorption of H atoms. There are values derived from experiments and computations for many different types of surfaces. On silicates (i.e. olivine) it ranges from 290 K to 510 K depending on the morphology (crystalline vs amorphous). ^{243,244} There is a rather converging estimate of H on graphite of 460 K ^{245,246} slightly below the values of 660 K measured on amorphous carbon, ²⁴⁷ but discussed in the literature. ²⁴⁸ Moreover the main difference between amorphous or crystalline is found in the diffusion properties of the H atoms, that are much less diffusive in amorphous environments (see review and references within ¹¹⁶). Having

- warned that the treatment of H adsorption/desorption shall include some aspects of chemisorption as well as some reactivity, we adopt a mean value of 500 K.
- $m H_2$ Contrarily to the case of the water ice surface, the desorption of $m H_2$ has not been studied specifically on bare surfaces, but through the study of $m H_2$ formation. $m ^{249,250}$ As with the water ice, the morphology of the surface is critical for establishing the binding energy. For the case of silicates the binding energy of $m D_2$ peaks at 25 meV (290 K) (ν =10¹² s⁻¹) whereas on amorphous surfaces it ranges from 290 to 900 K with a broad maximum at around 560 K, like shown in Fig. 4 of He et al. $m ^{243}$ We adopt this mean value, insisting on the importance of a broad distribution of $m E_b$.
- O_2 Desorption of O_2 from HOPG was studied by Ulbricht et al.²⁵¹ and Smith et al.¹⁰³ who obtained similar couple of values [1440 K, 8×10^{13} s⁻¹] and [1419 K, 1.1×10^{13} s⁻¹] respectively. Noble et al.²⁰⁵ reported a value of 1255 K of O_2 from SiO_x surface. A similar value (between 1100 and 1347 K) was measured by Collings et al.⁹⁹ for 0.1 ML of O_2 on amorphous SiO_x .
- N_2 Two works studied N_2 desorption from HOPG surfaces by measuring a couple of values of [1560 K, $5 \times 10^{10} \mathrm{s}^{-1}$] 251 and [1395 K, $1.7 \times 10^{13} \mathrm{s}^{-1}$] K. 103 Ulbricht et al. 251 find lower values for the pre-exponential factor with respect to TST theory or to similar molecules, such as O_2 or CO. For such reason, it seems more reasonable to use the Smith et al. 103 couple to calculate the recommended value. A value of 1058 -1347 K was measured by Collings et al. 99 for 0.3 ML of N_2 on amorphous SiO_x .
- CH₄ Methane binding energies on HOPG span from 2040 K (with $\nu = 4 \times 10^{15} \text{ s}^{-1}$)²⁵¹ to 1760 K.²⁵² Smith et al.¹⁰³ reported a couple of values of [1792 K, 2.1×10¹³ s⁻¹].
- CO As in the case of O₂, Ulbricht et al. ²⁵¹ and Smith et al. ¹⁰³ reported similar values for CO desorbing from HOPG [1560 K, 2×10^{14} s⁻¹] and [1503 K, 1.9×10^{13} s⁻¹]. A lower binding energy of 1418 K was measured for a 0.1 ML adsorbed on SiO_x surface. ²⁰⁵

- Recently Taj et al.²⁵³ reported values between 750-1100 K for a monolayer of CO adsorbed on amorphous SiO_x .
- **O** We used the value estimated by Minissale et al.³⁹ on oxidised HOPG. Similar results were obtained experimentally by He et al. on amorphous silicate^{38,225} or theoretically by Bergeron et al.²⁵⁴ on a graphitic surface.
- H_2S In spite of different works dealing with desorption properties of H_2S on a bare surface, only one study reports desorption parameters of hydrogen sulfide on HOPG (Puletti's PhD thesis ²⁵⁵). They reported an average value of 2290±360 K and ν =9.6×10¹² s^{-1§}.
- C_2H_2 Acetylene desorption from bare surfaces has been scarcely studied. Behmard et al. ²²⁶ investigated C_2H_2 desorption from a CsI window in the multilayer regime reporting a couple of values of [2800 K, 3×10^{16} s⁻¹]. Acetylene desorption was also studied by Collings et al. ¹⁶⁵ on bare gold surface but no desorption parameters are clearly evaluated and reported. Peters and Morrison ²⁵⁶ estimated theoretically a binding energy between 2300 and 3010 K on a graphite surface.
- CO₂ Adsorbed CO₂ molecules on HOPG present binding energies between 2430²²⁸ and 2890 K²⁵¹ and ν of 6.0-9.9×10¹⁴ s⁻¹. The binding energy is slightly higher on SiO_x (3008 K)²⁰⁵
- NH₃ Desorption of ammonia in the multilayer regime from HOPG was studied by Bolina et al. ²⁵⁷ They found $E_b = 2790$ K and $\nu = 8 \times 10^{25}$ molecules m⁻² s⁻¹. In the monolayer regime on HOPG, Ulbricht et al ²⁵¹ measured 3010±240 K and 5×10^{13} s⁻¹. More recently Suhasaria et al. ²⁵⁸ obtained a similar value on a crystalline forsterite (Mg₂SiO₄) surface: 3103 K for the multilayer desorption and from 4100 to 3300 K for coverages of 0.2 and 1 ML, respectively.

 $^{^{\}S}$ We stress that authors report a value of 10^{13} (molec \times m $^{-2}$) $^{0.1}$ s $^{-1}$ where n=0.1 is the order of desorption. We recalculate the pre-exponential factor for n=1

- **H**₂**CO** Studies in which this molecule is adsorbed on San Carlos olivine measured a $E_b = 3730 \text{ K}$ ($\nu = 10^{13} \text{ s}^{-1}$) in the sub-monolayer regime, ²³¹ a larger value than on ASW.
- **HCN** No desorption parameters on bare surfaces of astrophysical interest have been found. To calculate the recommended values, we used the value of 3600 K measured by Noble et al.²⁵⁹ on a copper mirror.
- **CH**₃**CN** Abdulgalil et al.²³⁷ measured binding energies of 4210-6010 K in the sub-monolayer regime for acetonitrile desorption from amorphous silica while Bertin et al.²⁶⁰ report both E_b and ν [5106 K, 8×10^{17} s⁻¹] on graphite. Recently, Ingman et al.²⁶¹ have reported values of 3464 4715 K for monolayer desorption from HOPG, with a pre-exponential value of 3.4×10^{15} s⁻¹].
- OH The study of the binding properties of OH is as puzzling as for all radical species. From an experimental point of view, the problem is even more complicated in the case of OH interaction with bare surfaces since the presence of hydroxyl radicals on the surface rapidly leads to the formation of ASW, thus preventing the study of interaction with bare surfaces. Dulieu et al.²³⁴ report a binding energy of 4600 K on silicates.
- **CH**₃**OH** Methanol desorption from graphite was firstly studied by Bolina et al.²⁶² and Green et al.⁹⁷ who report values of E_b between 3970 to 5770 K going from 0 to 1 ML. More recently Doronin et al.⁹¹ measured a couple of values of [5454 K, 8×10^{16} s⁻¹] in agreement with values found by Ulbricht et al.²⁵¹ on HOPG [5770 K, 3×10^{16} s⁻¹].
- H_2 O Water desorption from bare surfaces was extensively studied in the past. We cite here only a few cases: 4800 K on graphite ¹⁸⁸ and 4800 K on San Carlos olivine. ²³⁴ Ulbricht et al. ²⁵¹ measured the following desorption parameters on HOPG: $E_b = 5530$ K, $\nu = 9 \times 10^{14} \ {\rm s}^{-1}$

NH₂**CHO** Formamide desorption from SiO₂ nanoparticles presents a value around $E_b = 7400 \text{ K.}^{240}$

C As in the case of C on ASW, we consider the chemisorption energy of 14300 K evaluated by quantum calculation study. ¹⁴⁷

Table 3: Binding energies of sub-monolayer regimes on other surfaces. ν in s⁻¹ and E in K. The selected species are listed in ascending order of E value.

	Literature values						Recommended values		T _{peak}
Species	ν	E ₁₀	E_{mode}	E_{90}	$E_{mean} \pm \Delta E \mid Surface/Reference \mid$		ν	E	K
Н	10^{12}	290	380	510	-	Olivine ^{243,244}	1.15×10^{11}	351	13
П	10^{12}	_	-	-	460	Graphite ^{245–247}	1.15×10	431	13
H_2	10^{13}	290	560	900		Silicate ²⁴³	$\bar{1.98} \times \bar{10^{11}}$	468	20
	-8×10^{13}		-		1440	HOPG ^{103,251}	5.98×10^{14}	1522	41
O_2	7×10^{11}	945	1019	1255		SiO_x^{205}		1385	
N_2	1.7×10^{13}				1395	HOPG 103,251	$\bar{4.11} \times \bar{10^{14}}$	1538	$\overline{41}$
CH_4	4×10^{15}	1760	1800	2040	-	Graphite ^{103,252}	1.04×10^{14}	1593	56
СО	$\bar{2} \times 10^{14}$	-			1560	HOPG ^{103,251}	1.23×10^{15}	1631	47
	10^{12}	896	1045	1418		SiO_x^{205}		1365	
O	10^{12}	1400	·	1900	1650	oxidised HOPG ³⁹	$\bar{3}.\bar{1}\bar{0}\times\bar{1}\bar{0}^{\bar{1}\bar{3}}$	1821	55
H_2S	9.6×10^{12}	-	-	-	2290±360	HOPG ²⁵⁵	4.91×10^{15}	2616	75
C_2H_2	10^{13}	2300	2500	3010	-	Graphite ²⁵⁶	5.21×10^{15}	2922	70
CO_2	9.9×10^{14}	2430	2620	3000	2890	HOPG ^{228,251}	7.43×10^{16}	3243	82
CO_2	10^{13}	2317	2487	3008		SiO_x^{205}	7.43×10	3738	02
NH ₃	$\bar{5} \times \bar{10}^{13}$	-	-		3010±240	HOPG ^{251,257}	1.41×10^{15}	3330	96
Ü	10^{13}	3300	-	4100	-	Mg ₂ SiO ₄ ²⁵⁸		4175	
H ₂ CO	10^{13}				3730	Olivine ²³¹	$\bar{2.98} \times \bar{10^{16}}$	4570	105
HCN	10^{13}	_	-	-	3600	Cu ²⁵⁹	1.63×10^{17}	4909	135
CH ₃ CN	8×10^{17}	-	-	-	5106	Graphite ^{237,260}	2.73×10^{17}	4954	125
OH	10^{12}	_	-	-	4600	Olivine ²³⁴	3.76×10^{15}	5698	140
CH_3OH	8×10^{16}	_	-	-	5454	HOPG ^{91,251,262}	5.17×10^{17}	5728	147
H ₂ O	-9×10^{14}		·		5530±360	HOPG ^{188,251}	4.96×10^{15}	5792	154
	10^{13}	-	-	-	4800	Olivine, ²³⁴	4.96×10^{13} 5755		
NH ₂ CHO	10^{13}	<i>-</i>			-7400	SiO ₂ ²⁴⁰	$\bar{9.53} \times \bar{10^{18}}$	10539	$-\bar{2}\bar{2}\bar{8}^{-1}$
С	10^{12}	-	-	-	14300	147	7.38×10^{14}	15981	300

^asee text for the choice of the preferred value. ^border of desorption is 1.07

6.4 Comments on recommended values

In this paragraph, we comment on the uncertainty of the recommended values provided in Tables 2 and 3. The first source of uncertainty is directly coming from errors in the experimental measurements or quantum chemical estimations. The order of magnitude

of absolute error in quantum chemical calculations is usually 1 kcal/mol~500 K, but the accuracy can be improved by comparison between different systems. In experimental measurements, where the desorption fluxes are measured as a function of temperature, the accuracy can go up to few percent of the estimated value, as shown by the reduced dispersion of results of the different studies on the same system (e.g. CO, CH₃OH...). The second source of uncertainty comes from the difficulty of converting a desorption flux into E_b and ν parameters, or, more precisely, by the fact that these two parameters are coupled and that there is a large latitude in the choice of the couple. We will have a full discussion of this subject in the next section. Here, we simply stress that the uncertainty in the estimation of one directly affects the calculation of the other. Nevertheless, since E_b depends exponentially on the temperature, its estimation accuracy has a major impact on the results in the models. We restate that the recommended E_b was found by equalizing the desorption fluxes at T_{peak}. This last parameter introduces the greatest source of uncertainty since it appears both when equalizing the desorption fluxes and in the determination of ν by TST. Clearly, the uncertainty in the T_{peak} parameter affects the estimate of E_b , but the effect can be corrected by the benchmark on experimental values. We consider that the method increases the uncertainty, but that the relative uncertainty both for ν and E_b remains below 10% of the proposed values. Finally, the last source of uncertainty is of physical origin and lies in the intrinsic distribution of E_b . For example, for H there is more than a factor of 2 between the lowest and highest estimates. For CO, which has been extensively studied, there is a variation of the E_b with the coverage of almost 40%. It is thus clear that the E_b distribution remains the main uncertainty source in the choice of the E_b and ν parameters for astrochemical models. In summary, we consider that the experiments can have intrinsic precision of a few % and the methodologies for obtaining the couples limit the precision to 10%. On the other hand, the main uncertainty is introduced by the variety of the compositions of the substrates, including the molecular neighbourhood, particularly for the most volatile species.

It should be noted that the choice of ν has an effect on the ranking of E_b . We can see in particular that on ASW for both H_2/H and O_2/O couples the atom is more bound to the surface than the molecule while it is the opposite for N and N_2 . As noted earlier, this result is highly questionable for H and H_2 due to the large energy distributions. On the other hand, it is firmly established for oxygen, and only partially for nitrogen. More surprisingly, we see that CH_3OH and especially CH_3CN have higher E_b than water when absorbed on ASW, even though these species are known to be more volatile. However, when recalculating the desorption fluxes, we find that CH_3CN and CH_3OH desorb at lower temperatures than H_2O due to the different ν value. For much lower desorption flux conditions such as those of astrophysical environments, we will see in the final section that the snowline of methanol is now almost identical to that of water.

7 5. Mixtures

Whilst much of the discussion in this article has focused on pure ices on a range of surfaces (water ice, carbonaceous and silicaceous surfaces), real ices in astrophysical environments consist of a mixture of components. The physical chemistry of mixing is, in general, well understood ²⁶³ at equilibrium. However, under the non-equilibrium conditions that exist in TPD experiments, the thermodynamics of mixing is less well understood. Depending on the region, the main component of astrophysical ices is usually water. 17,264 Hence, understanding the desorption of ice mixtures containing water and other components is extremely important in an astrophysical context. The presence of mixed ices in astrophysical environments adds considerable complexity, with processes such as diffusion, ^{37,44,53} segregation, ^{203,223,224} and crystallisation ^{175,265} all playing a part in the thermal processing and desorption of mixed ices. One of the results of this complexity is that it is generally not possible to derive specific binding energies for molecules in mixed ices in the same way as for pure ices (see section 4) as these different physical processes cannot usually be deconvoluted.²³³ Since it is not possible to determine accurate binding energies for mixed ices, it is instead necessary to determine ways of describing the desorption (and the co-desorption) of the components of mixed ices so that these can be incorporated into astrophysical models in a realistic manner. We stress that the desorption behaviour of a mixed ice is not the same as the sum of the desorption behaviour of the individual components. Fig. 11 (from Collings et al. 164) shows an example of how the presence of water ice in a mixture affects the desorption of a common ice component, CO. 164 Clearly the presence of water ice has a big effect on the desorption of CO (from Fig.11b to Fig.11e)). In particular, CO is trapped within the pores of the water ice structure and desorbs from the surface at a much higher temperature than observed for pure CO ice (Fig.11(a)). Hence, it is clear that the presence of water in an ice mixture adds a considerable amount of complexity which has to be accounted for in order to account for desorption in astrophysical models appropriately. The desorption of ice mixtures and thermal co-desorption can be considered as an

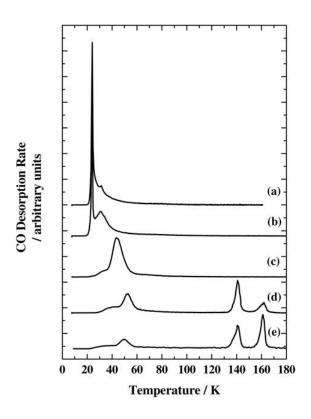


Figure 11: The effect of water on the desorption of CO ice. TPD of 13 CO deposited at 8 K (a) on a gold substrate; (b) on low density amorphous water ice deposited at 120 K; (c) on low density amorphous water ice deposited at 70 K; (d) on high density amorphous water ice deposited at 8 K; and (e) deposited simultaneously with H_2O at 8 K. Heating rate = 0.08 K s⁻¹. Traces are offset for clarity. Reproduced from Collings et al. 164

efficient grain-gas bridge mechanism, likewise UV-induced photodesorption and chemical desorption. ²⁶⁶ The question then remains as to how to accurately model desorption from water ice mixtures, since binding energies cannot easily be determined. An important step towards solving this problem was made by Collings et al. ¹⁶⁵ by investigating the desorption of a broad range of astrophysically relevant molecules. The molecules were placed into categories, according to their behaviour in the presence of water ice. This behaviour depends on a number of factors, including their ability to hydrogen bond to water (so-called water-like species) and their ability to diffuse through the water ice and become trapped in the pores of the water ice structure. This latter effect depends on several

factors, including the size of the molecule.

Fig.12 illustrates the general properties of molecules classified as volatile (so-called CO-like according to, ¹⁶⁵ non-volatile (intermediate species according to Collings classification), refractory (species that have a higher desorption temperature for the pure ice and generally desorb after water ice ²⁶⁷) and hydrogen bonding species (classified as water-like by Collings et al). In general, as shown in Fig.12, volatile species diffuse into the water

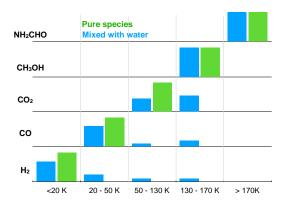


Figure 12: Typical fraction of the desorbed species in the different temperature domains in usual TPD conditions (0.1 - 1 K/s) and for deposition temperatures lower than 20 K, leading to the formation of porous amorphous ice. The water desorption occurs in the 130-170 K window.

ice structure and become trapped in the pores of water ice, when found in a mixed ice, and only desorb when the water desorbs (Fig.12). These species also show a small amount of desorption that can be assigned to desorption of a monolayer of the molecules on the surface of the water ice. Common astrophysical species that fall into this category include CO, N₂, O₂ and CH₄. Water-like species, on the other hand, form strong hydrogen bonds to water and hence only desorb from a mixed ice when the water itself desorbs (co-desorption). This is illustrated in Fig.12. Molecules in this category include CH₃OH, NH₃ and HCOOH. Intermediate species (otherwise known as non-volatile species) fall in between these two categories and include molecules such as H₂S, CO₂, OCS, SO₂, CS₂, C₂H₂ and CH₃CN. These species can diffuse into the water structure and be trapped in the pores, but the extent of this is much less than for volatile species. These species also show

evidence of the formation of a monolayer on the water ice surface, even when adsorbed in a mixed ice. The size of the molecule is particularly important for these molecules in dictating their diffusion through the pores of the water ice.

7.1 Mixtures in the sub-monolayer regime and segregation effects

Binding energies of pure ices strongly depend on the nature of the underlying substrate in the case of the submonolayer regime. ²⁰⁶ For example, on a non-porous ASW surface, the measured binding energy of a ML of CO is 870 K, while on porous ASW the binding energy is 980 K. Similarly for N_2 on np-ASW $E_b = 790$ K while it is 900 K on p-ASW, an increase of 14%. 207 In the sub-monolayer regime, the coverage influences even more the binding energy with differences up to 50% between a full monolayer and 0.1 ML. ^{205,207} Such strong dependence on the substrate and coverage has been also observed for mixtures in the sub-monolayer regime where segregation can further affect binding energies. Segregation effects were observed for light species such as H₂; Dulieu et al. ²⁶⁸ show experimentally a strong isotopic segregation of molecular hydrogen on the surface of p-ASW when co-deposited with D2. Similarly, segregation of O2 and N2 was observed when these molecules are mixed with CO. Contrary to the multilayer regime, Noble et al. 224 show that co-adsorbed O2 and CO molecules present very different desorption behaviour when mixed and when adsorbed separately on an amorphous surface. Similar results have been observed in the case of N_2 and CO molecules. ^{222,224} The two molecules present a similar shape of their binding energy distribution when deposited as pure species. On the contrary, when mixed, CO forces N₂ to lower energy adsorption sites, and nitrogen almost completely desorbs from the surface before CO desorption begins. 223 CO molecules are able to dislodge O2 or N2 molecules, thanks to a slightly higher affinity with the surface, by provoking a strong reduction of the binding energy of O_2 and N_2 . Nguyen et al. 223 measured a decrease of around 150 K for N₂ molecules mixed with CO as shown in Fig. 13 (from Nguyen et al. 223) where binding energies of CO and N₂ are compared in the case

of CO:N2 mixture (solid lines) and pure species (dashed lines) experiments. The surface

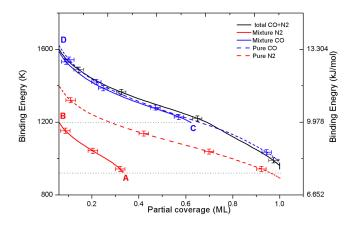


Figure 13: Binding energy distributions of pure CO and N_2 (dashed lines) and of a 0.65 ML CO - 0.35 ML N_2 mixture (solid lines) on c-ASW obtained using the classical inversion method. Reproduced from Nguyen et al.²²³

segregation mechanism should not affect the depletion for dust temperatures lower than $15 \, \text{K}$. However, it appears that for temperatures between $15 \, \text{and} \, 30 \, \text{K}$, where dust grains are partially covered with CO, O_2 and N_2 present on the grain, these species could be forced to thermally desorb. Moreover, it seems that the segregation mechanism is likely to occur for molecules with similar properties. As claimed by Noble et al. 205 in molecular clouds, where densities and temperatures continuously evolve, it is possible that the dislodging mechanism can strongly affect the gas and solid phase abundances of key species.

8 6. Limitations and frontiers

8.1 Estimating the pre-exponential factor

It is found experimentally that ln(k) (where k is the rate) of many processes involving atoms and molecules (reactions, desorption, diffusion) gives a straight line when plotted against 1/T. This behavior is usually described by the Arrhenius equation:

$$k = v \exp\left(-\frac{E_a}{k_B T}\right) \tag{13}$$

where ν is the pre-exponential factor, E_a the activation energy, and k_B the Boltzmann constant. ν is often called the frequency factor or attempt frequency since it is related to the frequency of vibration of a particle (atoms or molecules) in a potential well or, in other words, the number of attempts per second to overcome a given activation barrier. The Arrhenius equation is also used to describe the desorption process and the following law 155,221 is usually used to evaluate the pre-exponential factor:

$$\nu = \sqrt{\frac{2N_s E_a}{\pi^2 m_X}} \tag{14}$$

where N_s is the number of sites per surface area and m_X is the mass of species X. For typical values of the binding energy in the case of physisorption, this formula leads to prefactor values of about $10^{12} - 10^{13}s^{-1}$. This approach works to evaluate the pre-exponential factor of atoms or small molecules such as Ar or N_2 . However, several experimental works have pointed out that bigger molecules may exhibit prefactor values several orders of magnitude higher than what is predicted by the previous formula, sometimes reaching $10^{20}s^{-1}$. 91,101,269,270 This discrepancy originates from the fact that the previous formula neglects the rotational partition function of the desorbing molecules. Indeed, the pre-exponential factor reflects the entropic effect associated with the desorption kinetics, that

is, in the Transition State Theory (TST), it can be written as:

$$\nu_{TST} = \frac{k_B T}{h} \frac{q^{\ddagger}}{q_{ads}} \tag{15}$$

where q_{ads} and q^{\ddagger} are single-particle partition functions for the adsorbed (initial) state and the transition state, respectively, calculated at the temperature T. The partition function is obtained only considering the rotational and the translational degrees of freedom, since both electronic and vibrational partition functions are equal for adsorbed and TS particles mainly because typical desorption temperatures that we consider here (< 200 K) are not sufficient to populate excited vibrational or electronic states. To evaluate the ratio, we consider the limit of a completely immobile particle in the adsorbed state: Tait et al. ¹⁰¹ have proposed a method for estimating this partition function ratio, using the following equation

$$\nu_{TST} = \frac{k_B T}{h} q_{tr,2D}^{\ddagger} q_{rot,3D}^{\ddagger} \tag{16}$$

with q_{ads} = 1. We use a 2D-translational partition function instead of a 3D equivalent since we subtract the contribution from translational motion perpendicular to the surface. The 2D translational partition function parallel to the surface plane is given by:

$$q_{tr,2D}^{\ddagger} = \frac{A}{\Lambda^2} \tag{17}$$

where A is the surface area per adsorbed molecule and Λ is the thermal wavelength of the molecule, calculated by

$$\Lambda = \frac{h}{\sqrt{2 \pi m k_B T_{peak}}} \tag{18}$$

where m is the mass of the particle, T_{peak} is the approximated desorption temperature that may be associated with the temperature of the TPD peak. A is fixed to 10^{-19} m² (the inverse of the number of sites per unit area) for all molecules in Table 5, except for coronene ($C_{24}H_{12}$) for which we used 1.1×10^{-18} m².²⁷¹ We stress that T_{peak} can vary with

the coverage and heating ramp as discussed in section 2. Such variations can lead to a variation of 20-30 % in the determination of the pre-exponential factor, but basically will not alter the order of magnitude of the final result. The rotational partition function given in Eq. 16 is calculated using

$$q_{rot,3D}^{\ddagger} = \frac{\sqrt{\pi}}{\sigma h^3} (8 \pi^2 k_B T_{peak})^{3/2} \sqrt{I_x I_y I_z}$$
 (19)

where I_x , I_y , and I_z are the principal moments of inertia for rotation of the particle, obtained by diagonalizing the inertia tensor. The symmetry factor, σ , can be thought of classically as the number of different but indistinguishable rotational configurations of the particle. For diatomic molecules, we only consider the partition function in two dimensions

$$q_{rot,2D}^{\ddagger} = \frac{\sqrt{\pi}}{\sigma h^2} (8 \pi^2 k_B T_{peak}) \sqrt{I_y I_z}$$
 (20)

For atoms, the rotational partition function is negligible and only the translational partition function is considered. To evaluate the principal momentum of inertia, we used the chemical structure provided by the ChemSpider database (http://www.chemspider.com). The main parameters used to calculate the rotational partition functions for a collection of molecules can be found in Table 4.

In Table 5, we give a list of pre-exponential factors v_{TST} calculated using Eq. 16 using the approximations depicted above, together with the experimental values of the prefactor v_{exp} as derived from TPD studies. For these species, the prefactor using the Hasegawa & Herbst (HH hereafter) formula (Eq. 14 - v_{HH}) commonly used in the astrochemical models, was also calculated. A comparison of these values can be found in Fig. 14. As can be seen from the values in Table 5, the rotational part of the partition functions accounts for an increasing weight in the total prefactor as the molecular complexity and size increases. Since this is neglected in the HH formula, we expect this formula to underestimate the pre-exponential factor. Indeed, Fig. 14 shows that the experimental values for the prefactors

Table 4: Symmetry numbers, σ ; principle moments of inertia, I_x , I_y , and I_z ; monolayer peak desorption temperatures, T_{peak} ; thermal length of the molecule at T_{peak} , Λ ; rotational partition functions, $q_{rot,3D}^{\ddagger}$ and translational partition functions, $q_{tr,2D}^{\ddagger}$, calculated for T_{peak} . The selected species are listed in ascending order of mass value.

Species name	Mass	σ	I_x	I_{ν}	I_z	T_{peak}	Surface	Λ	$q_{rot,2D}^{\ddagger}$	q [‡] _{rot,3D}	$q_{tr,2D}^{\ddagger}$
_	(amu)			(amu Å ²)		(K)		(pm)	1701,22	1,00,02	,
Н	1	1	_	_	_	15^{a}	_	450	_	_	0.49
H_2	2	2	_	0.28	0.28	20^{b}	ASW	276	0.36	_	1.31
C	12	1	_	_	_	$\geq 300^{c}$	_	29.1	_	_	118.11
N	14	1	_	_	_	35^{d}	ASW	78.8	_	_	16.08
O	16	1	_	_	_	50^{d}	ASW	61.7	_	_	26.25
CH_4	16	12	3.17	3.17	3.17	47^e	ASW	73.5	_	2.25	24.67
OH	17	1	_	0.91	0.91	140^{c}	ASW	35.1	16.50	_	78.08
NH_3	17	3	2.76	1.71	1.71	105^{c}	ASW	41.3	_	15.11	58.56
H_2O	18	2	1.83	1.21	0.62	155^{c}	ASW	33.0	_	16.77	91.54
D_2O	20	2	1.85	1.21	0.64	155^{c}	ASW	31.3	_	17.14	101.71
C_2H_2	26	2	_	13.2	13.2	70^{p}	ASW	39.5	59.8		58.7
HCN	27	1	3.36^{1}	10.81	10.81	137^{f}	Gold	28.7	_	471.48	121.36
CO	28	1	_	8.60	8.60	35 ^g	ASW	55.8	38.98	_	32.15
N_2	28	2	_	8.43	8.43	35 ^g	ASW	55.8	19.26	_	32.15
H_2CO	30	2	14.36	12.88	1.48	95^{h}	HOPG	32.7	_	113.67	93.51
C_2H_6	30	6	6.46	25.30	25.30	75^{e}	ASW	36.8	_	103.29	73.82
O_2	32	2	_	9.85	9.85	35 ^g	ASW	52.2	22.33	_	36.75
CH ₃ OH	32	1	21.06	20.24	4.01	128^{i}	HOPG	26.4	_	983.73	143.38
H_2O_2	34	2	16.40	16.14	1.67	170^{c}	ASW	22.9	_	345.75	189.64
H_2S	34	2	3.62	1.93	1.69	85^{j}	ASW	30.7	_	23.592	105.97
Ar	40	1	_	_	_	26^{k}	ASW	54.1	_	_	34.12
CH ₃ CN	43	3	50.60	50.59	3.19	120^{l}	ASW	24.9	_	587.60	161.42
CH ₃ NC	43	3	45.60	45.60	3.19	120^{l}	ASW	24.9	_	529.54	161.42
C_3H_8	44	2	17.70	58.40	66.60	93 ^e	ASW	27.3	_	1745.88	134.26
CO_2	44	2	42.45	42.45	2.47	80^{m}	HOPG	29.4	_	354.18	115.49
CS	44	1	_	23.24	23.24	90 ^f	ASW	27.7	273.02	_	129.93
NH ₂ CHO	45	1	46.59	39.87	6.72	176^{n}	ASW	19.6	_	3870.91	259.85
Xe	84	1	_	_	_	39 ^k	ASW	30.5	_	_	107.48
Kr	131	1	_	_	_	55^{k}	ASW	2.07	_	_	232.78
$C_{24}H_{12}$	300	12	3011.38	1505.70	1505.68	400^{o}	HOPG	5.03	_	8.17×10^5	3937.14

a 25 b 116 c 234 d 39 e 100 f 232 g 103 h 272 i 91 f 165 j 255 k 273 l 238 m 205 n 208 o 271 p 226

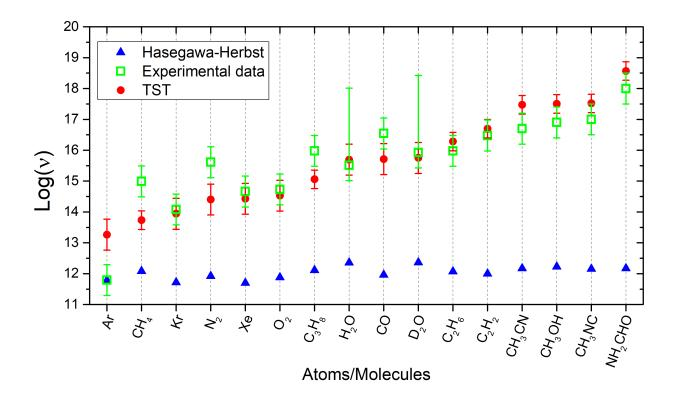


Figure 14: Theoretical values for pre-exponential factors of a collection of species adsorbed onto water ices or graphite surface (blue) using the Hasegawa & Herbst formula ¹⁵⁵ and (red) using the proposed simplified Tait formula from the Transition State Theory - Eq. 16. A comparison is made with experimental values (green) derived from TPD experiments in ref. ^{91,100,103,208,236,238,265}

are always higher, sometimes by several orders of magnitude than the values given by the HH formula, except for the simplest system which is Ar. The proposed formula (Eq. 16), derived from ref., ¹⁰⁰ gives much better agreement with the measured values. This relatively simple formula for estimating pre-exponential factors based on a knowledge of the molecular parameters of the relevant species should therefore guarantee better modeling of thermal desorption by taking into account the entropic contribution to the process.

Fig. 15 shows the fraction of CO₂ in the ice at different points in a protoplanetary disk with a mass of 1.0 M_{\odot} , a sound speed of 0.26 km s⁻¹ and a uniform rotation rate of

Table 5: List of pre-exponential factor measured experimentally, calculated through the Hasegawa & Herbst 155 formula using the listed binding energy and through the Transition State Theory formula adapted from Tait et al. 101 in the case of rotation and rotation + translational motions. All values for pre-exponential factors are given in $\rm s^{-1}$. The selected species are listed in ascending order of mass value.

Species name	ν_{exp}	ν_{HH}	$E_{HH}(K)$	ν_{rot}	$\overline{ u_{TST}}$
Н	_	2.25×10^{12}	300	_	1.54×10^{11}
H_2	_	1.59×10^{12}	300	1.51×10^{11}	1.98×10^{11}
C	_	3.75×10^{12}	≥ 10000	_	7.38×10^{14}
N	_	9.31×10^{11}	720	_	1.17×10^{13}
O	_	1.22×10^{12}	1410	_	2.73×10^{13}
CH_4	$9.80\pm4.90\times10^{14a}$	1.20×10^{12}	1368	2.20×10^{12}	5.43×10^{13}
OH	_	2.14×10^{12}	4600	4.81×10^{13}	3.76×10^{15}
NH_3	_	1.65×10^{12}	2760	3.31×10^{13}	1.94×10^{15}
H_2O	$1.1\pm0.1\times10^{18b}/3.26\times10^{15c}$	2.29×10^{12}	5600	5.41×10^{13}	4.96×10^{15}
D_2O	$5.3\pm0.4\times10^{18b}/8.45\times10^{15c}$	2.17×10^{12}	5600	5.53×10^{13}	5.63×10^{15}
C_2H_2	$3\pm 2.5\times 10^{16}$	1.56×10^{12}	3000	8.36×10^{13}	5.21×10^{15}
HCN	_	1.86×10^{12}	4200	1.34×10^{15}	1.63×10^{17}
CO	$3.50\pm1.75\times10^{16a}$	9.24×10^{11}	1416	2.84×10^{13}	9.14×10^{14}
N_2	$4.10\pm2.05\times10^{15a}$	8.34×10^{11}	1152	1.4×10^{13}	4.51×10^{14}
C_2H_6	$9.50\pm4.75\times10^{15a}$	1.18×10^{12}	2484	1.61×10^{14}	1.19×10^{16}
H_2CO	_	1.34×10^{12}	3200	9.05×10^{14}	8.29×10^{16}
O_2	$5.40\pm2.70\times10^{14a}$	7.63×10^{11}	1104	1.63×10^{13}	5.98×10^{14}
H_2O_2	_	1.72×10^{12}	6000	1.22×10^{15}	2.32×10^{17}
H_2S	_	1.11×10^{12}	2500	4.67×10^{13}	4.95×10^{15}
CH ₃ OH	$8.0\pm3.0\times10^{16d}$	1.70×10^{12}	5512	2.36×10^{15}	3.18×10^{17}
Ar	$6.2\pm3.1 \times 10^{11a}$	6.04×10^{11}	864	_	1.84×10^{13}
CH ₃ CN	$1.0\pm0.5 imes 10^{17e}$	1.54×10^{12}	5802	1.47×10^{15}	2.37×10^{17}
CH ₃ NC	$5.0\pm2.5 \times 10^{16e}$	1.48×10^{12}	4874	1.32×10^{15}	2.13×10^{17}
C_3H_8	$1.10\pm0.55\times10^{16a}$	1.29×10^{12}	3156	3.38×10^{15}	4.54×10^{17}
CO_2	3.26×10^{15}	9.31×10^{11}	2260	5.90×10^{14}	6.81×10^{16}
CS	_	1.01×10^{12}	2700	5.12×10^{14}	6.65×10^{16}
NH ₂ CHO	$1.0 \times 10^{18^g}$	1.49×10^{12}	7460	1.42×10^{16}	3.69×10^{18}
Kr	$1.2\pm0.6\times10^{14^h}$	5.25×10^{11}	1368	_	8.73×10^{13}
Xe	$4.6\pm2.3\times10^{14^h}$	5.01×10^{11}	1956	_	2.67×10^{14}
$C_{24}H_{12}$	$3.5 \times 10^{18 \pm 1g}$	9.55×10^{11}	16.2×10^3	9.14×10^{18}	4.45×10^{23}

a 103, b 265, c 236, d 91, e 238, f 208, g 271, f 273

 $10^{-14}~{\rm s}^{-1}$. The same two-dimensional (2D) chemodynamical model set-up as in Visser et al. ²⁷⁴ was used. The chemistry was described by the model by Drozdovskaya et al. ²⁷⁵, ²⁷⁶ with latest updates in the chemistry from Fredon et al. ²⁷⁷. The first panel shows the results with the original binding energies – typically E_{mode} – and v_{HH} , the second panel shows the results with the recommended values reported from Table 2 and $\nu_{\rm HH}$, and finally, the third panel shows the effect of changing both the binding energy and the prefactor v_{TST} . Prefactors of all molecules in the model have been updated to v_{TST} , as well as all binding energies listed in Table 2. We stress that the second case is shown only for the "pedagogical" purpose of showing the effect of changing the desorption parameters. In fact, the choice of the E_{mode} and v_{HH} value pair in the model is not based on any realistic physical assumption. In the original model of Visser et al. ²⁷⁴ a binding energy of 2300 K was used and a prefactor according to equation 14. The higher binding energy has clearly shifted the CO₂ snow line much closer in, whereas the addition of the increased prefactor moves the snowline almost completely back. This shows that it is important to always use the combination of prefactor and binding energy. The results further show that the new recommended values shift the CO₂ snowline further in. This is generally true for the species in Table 2. For the sake of completeness, we stress that the prefactor can be calculated using an alternative to the approach presented above; Campbell & Sellers ²⁷⁸ used the thermodynamic formulation of TST, where the prefactor is linked to the standard-state entropies of molecularly adsorbed species that linearly track entropies of the gas-phase molecule.

8.2 *f*: the desorption/diffusion ratio

Diffusion on dust grains is a key process in understanding the chemical evolution of molecular clouds. ^{279,280} Many molecular species are believed to be formed through the diffusive Langmuir-Hinshelwood mechanism on dust grain surfaces and icy mantles. Diffusion is often the rate-limiting step in the increasing of molecular complexity both at low temperatures, when the surface chemistry is dominated by hydrogenation reactions,

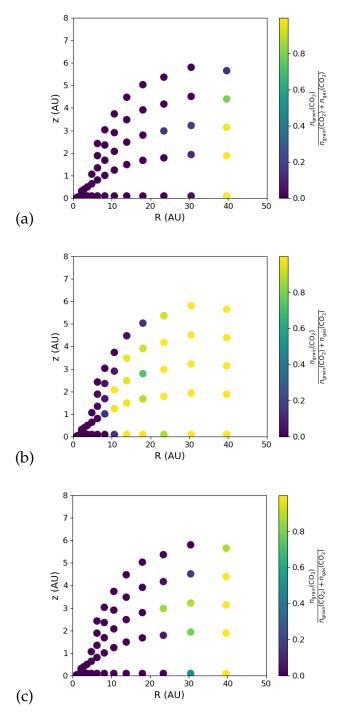


Figure 15: Fraction of CO_2 in the ice at different points in a protoplanetary disk with a mass of $1.0~M_{\odot}$, a sound speed of $0.26~km~s^{-1}$ and a uniform rotation rate of $10^{-14}~s^{-1}$. The panel (a) shows the results with the $E_{\rm mode}$ binding energies and $\nu_{\rm HH}$, (b) with the recommended values reported from Table 2 and $\nu_{\rm HH}$, and (c) with the recommended binding energies and $\nu_{\rm TST}$.

and at higher temperature, when larger species become mobile. Furthermore, diffusion processes can strongly influence the conditions under which species are released back into the gas phase as the cloud collapses. Despite its critical importance, diffusion is a poorly understood process in the field of solid-state astrochemistry 154 and diffusion energy barriers are often not well defined. In astrochemical models, the diffusion of species is very often directly and simply assumed to be linked to the desorption energy through the f ratio: $f = E_{dif} / E_{des}$. Since all solid-state chemistry is ruled by diffusion/reaction and diffusion/desorption competitions, this strong assumption has far going consequences. The use of the f ratio is a key limitation for the models, because there is no fundamental physical argument for such a universal ratio to even exist. Such ratio can depend on different physical-chemical parameters such as the temperature, the substrate, the surface coverage, and clearly the diffusing species. The f ratio is very poorly constrained and values between 0.3 and 0.8 are used by the modeling community 22,47,154 . Currently, the f ratio has been determined only for few species and we give in Table 6 a list of measured and calculated f values.

Table 6: List of f ratios, E_{dif}/E_{des} , for various atomic and molecular species.

Species	f ratio	Surface
0	0.51^{a}	ASW^e
O	0.53^{a}	Oxidised graphite
N	$0.50-0.80^a$	ASW
CH_4	$0.34 - 0.50^b$	ASW
	$0.31-0.56^b$	ASW
CO	$0.30 - 0.40^{c}$	ASW
	$0.21-0.24^d$	CO ₂ ice
N_2	$0.34 - 0.57^b$	ASW
O_2	$0.29 - 0.48^b$	ASW
Ar	$0.31 - 0.48^b$	ASW
CO ₂	$0.30 \text{-} 0.40^{c}$	ASW

a 39 b 51 c 281 d, 282 e ASW is compact for all the cases listed in this table.

In particular, the CO molecule has been extensively studied: Karssemeijer & Cuppen²⁸¹ have estimated theoretically a f ratio lying within the 0.3-0.4 range for CO on np-ASW not far from the value measured by He et al.⁵¹ of 0.31-0.56. On the other hand, Cooke et al.²⁸² reported f values ranging from 0.21 to 0.24 in the case of CO diffusing on CO₂ ice. The

f ratio has been estimated even in the case of radicals, like O and N atoms. Minissale et al. ³⁹ have determined a $f \sim 0.57$ for O atoms on np-ASW and 0.53 on oxidized graphite, while they reported a big range for N atoms on np-ASW (0.5-0.8). We stress that such a large range is a direct consequence of our poor knowledge of the diffusion mechanism of N atoms. Such diffusion parameters are obtained by a macroscopic law (Fick's law), but do not agree with microscopic approaches such as Monte Carlo simulations. For the diffusion of CH₄ within water ice, these experimental results can be reproduced by Monte Carlo simulations only using a diffusion rate at least 50 times higher. ⁴¹

8.3 Neighbors and clusters

The binding energy of a chemical species depends on the number of other species it is attached to, e.g. number of neighbours. For water, the binding energy has been assumed to increase linearly with the number of water molecules in its neighborhood, estimated at 0.22 eV per hydrogen bond. ^{283–285} However, hydrogen bond strengths can vary with the number of water molecules involved as donors and acceptors in the neighborhood 286 as well as with the presence of hydrogen bond cooperativity/anticooperativity. ²⁸⁷ In theoretical models, such as kinetic Monte Carlo simulations, ^{22,288} the binding energy of each species has been calculated as being the sum of the pair-wise interaction potentials with its neighbours. While van der Waals interactions between two molecules have been extensively studied, and the binding energy between one molecule and a surface can be measured experimentally, the step from the interaction between one species and an identical species (a dimer) to a surface represents a considerable challenge. Calculations have been made to simulate an icy surface as being a cluster of water ice. In such calculations, ^{289,290} the binding energies of many species converge toward the experimentally obtained value as the size of the water cluster increases. Such calculations illustrate how the binding energy of one chemical species changes with the number of other species it is attached to.

In astrochemical models, the chemistry occurring on dust and icy surfaces is determined

by using binding energies of species derived from TPD experiments. In such experiments, binding energies are measured by increasing the temperature of the surface/ices until the species evaporates, which means that the ices are already re-organised when the measurement is performed. The binding energies measured from TPD experiments correspond to species bound with a well-organized structure of ices, where the adsorbates could have thermally diffused to the most bound sites before their desorption. Thus, TPD is more sensitive to the highest values of adsorption energies, and thus will provide higher limits to realistic binding energies values.

While such binding energies are a good approximation for an environment subject to thermal and photo processes (Hot Cores, PDRs), they do wash away the structure of the ices, and may not be correct for shielded and cold environments such as molecular clouds or starless cores.²⁹¹ In such environments, species sticking to the icy surface may have binding energies much lower than the one derived by TPD. This could have very important implications for the formation of ices and the depletion of species observed in cold environments. In starless cores, the temperature can be so low that weakly bound molecules do not re-organise and stay weakly bound to dust grains. This could be the case for CO depletion, 20,21 which has been observed as a function of A_V . ⁵⁷ The observed depletion is much less severe than estimated by models when using binding energies from TPD. This suggests either that processes release frozen CO back into the gas phase such as non-thermal desorption processes (CR impact, chemical desorption, electron impact, UV photolysis)¹⁵⁵ or that CO has lower binding energy.⁵⁶ Considering weakly bound molecules in the CO ices changes the CO depletion in starless cores and allows a less severe depletion.⁵⁶ As a result, the morphology of the ice (i.e., the presence of pores) and the kinetics of reactions on surfaces would be very different. As a conclusion, the binding energies of species at very low temperature in shielded environments could depend on the conditions at which they have been deposited (temperature, pressure). In such conditions, the binding energies derived by TPD cannot be confidently used.

8.4 Limitations of the TPD technique

The TPD technique is by far the most common experimental method to determine the thermodynamic parameters involved in the thermal desorption process. From this, the binding energies can be derived, usually approximating it to the desorption energy. Although it is a powerful and well adapted technique for probing and measuring adsorption and thermal desorption dynamics and parameters, the TPD method still suffers from some limitations, that cannot be overcome, but should be considered when it comes to using the quantitative data that are extracted from the experiments. Probably the main drawback of the technique is that it is by essence destructive: the system is modified simultaneously as it is probed since it has to be warmed-up to the desorption point. This leads to several effects that may limit the pertinence of the data.

First, it is important to stress that the adsorption energies and prefactor that are provided by the method are only strictly valid for "high" temperature systems, that is to say at temperatures where the species are desorbing. No information can be extracted for adsorption energies of systems whose temperatures are kept very low and far from the onset of thermal desorption, i.e. where no thermal rearrangement of the system could have taken place. As discussed above, the parameters which are provided by TPD are perfectly adapted for evaluating the desorption flux of an ice which is constantly warmed-up, as is the case in regions of the ISM close to a thermal source (hot cores, frontier regions of protoplanetary disks...). On the contrary, the provided energies are not characteristic of very cold systems where the molecules freeze on the surface without enough thermal activation for them to diffuse and probe the most bound adsorption sites, as can be the case for instance in water or CO snowlines in clouds or disks. As a consequence, one can consider that TPD will be more sensitive to the highest adsorption energies, i.e. the tightest bound sites, and therefore will supply a higher limit for the adsorption energies. Nevertheless, it is still possible to probe less bound adsorption sites by studying coverage close to unity, where it is impossible for the adsorbates to diffuse to more bound sites

which are already occupied during the warming-up. However, this raises the question of the relevance of such systems since the derived energies will take into consideration lateral interactions between adsorbates which have little chance to occur on interstellar ices due to the very low quantities compared to the water in the icy mantles. This point justifies by itself the importance of using several and complementary approaches, such as the experimental-theoretical comparisons depicted above, in order to supply realistic values for the thermal desorption parameters.

Secondly, the destructive character of the TPD technique is a very strong limitation in the case of adsorption of molecules on water ice. As discussed earlier, the water ice surface is a fundamental surface to consider when one wants to model the gas-grain interactions on interstellar icy grains. With TPD, it is possible to access the thermal desorption parameters for a molecule which desorbs before the water substrate, but, when the adsorbate-water interaction is higher than the cohesion of the water ice itself, then the sublimation of the supporting water surface will occur first and it is impossible to probe the molecule-water binding energy (e.g., for acetic acid, methanol, ethanol, and many other organic species that can create several hydrogen bonds with the H₂O surface ^{165,292,293}). This can also be seen as an advantage, since it may be a route explaining the smooth transition (i.e. non-destructive) from solid to gas phase. Obviously, this is only a possibility in higher temperature regions. We stress that such a mechanism cannot explain COMs in the gasphase at really low temperatures. Today, theoretical simulation inputs are the only way to evaluate properly adsorption energies of such molecules on water ice.

Moreover, many TPD studies focus on very simple cases where the molecules are deposited on top of a closed and pure water ice surface. In reality, the adsorbates can also be present within the water ice, or mixed with other abundant species (CO, CO₂...) on surfaces of interstellar dust grains. It becomes then very complicated to accurately describe the thermal desorption process. Desorption can indeed compete with other phenomena, such as diffusion-driven thermal segregation or ice reconstructions. These effects are

dynamic effects dependent on the initial coverage, which are very difficult to quantify, and which may have a strong impact on the desorption dynamics. Some studies exist which aim at quantitatively understanding the thermal desorption from mixed systems, 233 but a lot of work still needs to be done to rationalize the conclusions (eg. 205,294). Finally, TPD studies are not suitable for studying the E_b of radicals or reactive systems, even if alternatives have been proposed. 39 Although it is very difficult to do simulations with open shell systems, computation seems to be a faster progressing alternative. Moreover, we pinpoint that TPD analysis can be particularly complicated when studying complex systems. In fact, the quadrupole mass spectrometer, used to perform TPD experiments, needs electron impact with desorbed species that can cause fragmentation. The correct assignment of these fragments need specific calibrations and comparison with database (e.g., NIST database). Furthermore, we stress that, in some specific experimental configurations, the ionizing electrons of the quadrupole mass spectrometer may impact directly with the solid-state species inducing undesired processes (electron-induced chemistry or desorption).

8.5 Frontiers and limitations of computational simulations/ chemistry

In computational chemistry providing highly accurate data (and hence reliable results) is, obviously, fully desired. This also applies for gas-grain binding energies. Many computational chemical methods are available at our fingertips (e.g., only limited to the DFT domain, hundreds of functionals have been developed), each one having its own performance. Accordingly, to find the "right" method requires benchmarking, that is, comparing the performance of a method with a reference benchmark, which can be another method (considered a valid one) or an experimental observable. In computational chemistry, benchmarking is strongly associated with chemical accuracy (i.e., to within 1 kcal mol⁻¹ of experimental values) in calculation of thermodynamical parameters and it can be done in two ways: i) by comparing a theoretical method (normally computationally cheaper) with a benchmark method (computationally expensive), giving rise to the so-called *theory*

benchmarking theory (tbt), and ii) by comparing the theoretical method with appropriate experimental observables, giving rise to the experimental benchmarking theory (ebt). A lot of work has been done adopting both approaches but mainly limited to gas phase. ²⁹⁵ Several databases, protocols and systems have been developed to facilitate the task of identifying the best method for a particular chemical problem but for gas-phase molecular systems. In contrast, for solids and surfaces, benchmarking has not received as much attention because making tests for solids is much harder than for molecules. Indeed, it is usual in the *tbt* approach, that the benchmark method is CCSD(T)/CBS since it is considered the "gold-standard". However, this method is impractical for solid systems and accordingly the *ebt* approach is uniquely applicable. For crystalline solid systems, structural and energetic observables are logical choices to carry out benchmarking. However, in the particular case of astrochemical gas/grain systems the majority of the surfaces are amorphous in nature, hence ruling out the application of structural techniques for benchmarking and limiting the procedure to energetic observables. The most obvious are adsorbate binding energies and their distributions but this is not a straightforward task since difficulties to establish relations between what has been measured and the results of the calculations can arise. This is particularly true when comparing calculated binding energies for a single adsorbate species in different surface binding sites with desorption energies derived from TPD experiments, in which the desorption of adsorbate layers is measured. Due to technical limitations, adsorption of single adsorbates cannot be reproduced by experiments. Thus, for reliable benchmarking, calculations have to simulate what actually happens in the experiment, namely, desorption of layers of adsorbates. This is key for the future in this discipline. Moreover, a quantitative comparison of theoretical and experimental binding energies is complicated by several problems: 1) experimental binding energies are mostly obtained by simulating experimental curves with the Polanyi-Wigner equation. The value of the binding energy depends on the value (used or measured) of the preexponential factor. In the case of theoretical binding energies, these values are not related

to the pre-exponential factor. 2) Theoretical data often do not correspond to a distribution but to individual values at individual sites. Experimentally, an overall distribution is obtained, and it is not trivial (especially because of the amorphous nature of the samples) to measure individual values on individual sites. Despite such problems, we are aware that a comparison between experimental and theoretical values is necessary for effective improvement of astrochemical models. Hopefully, the fruitful discussions conducted in the framework of this work open up perspective scenarios for conducting research in this direction.

An additional aspect for the reliability of computed gas/grain binding energies is that the surface models mimicking the external faces of the grains have to be as realistic/representative as possible of the actual grain surfaces. In Section 2, we have presented the two usual approaches for modeling surfaces and the corresponding pros and cons. For crystalline surfaces, since they are based on the experimental crystal structure, they are de facto realistic and the main aspect to consider for a reliable binding energy distribution is by accounting for the most extended surfaces of the crystal system, which can have different adsorptive features. A particular difficulty when dealing with amorphous systems (as interstellar grains) is that surfaces exhibit a very rich chemical complexity and structural diversity such as surface morphologies and defects, which are fundamental in their adsorptive features. Therefore, surface models have to take this variability into account for an accurate binding energy distribution. Obviously, to generate a unique surface model accounting for all the chemical complexity is unpractical so the usual strategy is to generate different surface models, each one paying attention to one (or a limited number) of these complexities. In the case of water ice, models based on both dense and porous materials are employed. In the former model the chemical surface features to focus on are the H/O dangling bonds present in the external surfaces which dictate their adsorptive properties. In the latter, the focus is on the porous, whose adsorptive features are different to dense

external faces. The same procedure is employed for surfaces of bare dust. In olivines (i.e., interstellar silicates with general formula of $(Mg,Fe)_2SiO_4$), different surfaces have to be used, each one addressing particular surface defects; i.e., metal under-coordination, vacancies, and substitutions (e.g., Fe^{2+} by Mg^{2+}).

Finally, some of the computational simulations are dramatically expensive if they are performed at a quantum mechanical level so that they are only affordable by adopting classical molecular mechanics. This is the case, for instance, when investigating dynamic properties of the adsorbate on the grain surfaces (e.g., diffusion, desorption), as they require execution of molecular dynamics and/or kinetic Monte Carlo simulations, in which several trajectory simulations with long time scales are compulsory to have statistically representative results. As mentioned in Section 2, classical molecular mechanics are based on force fields. The most recurrent force fields are well parametrized to properly simulate biological systems and the properties of bulk materials but are very limited as far as gas/grain interactions are concerned. Accordingly, reparameterization of the force fields is mandatory. The usual way to do that is by taking quantum mechanical results as reference values. However, one has to be sure that the description of the gas/grain interactions provided by quantum mechanics is accurate enough (i.e., all the interaction contributions are well described) to have a reliable force field. This is critical since it is well known that traditional DFT methods tend to fail at describing non-covalent interactions dictated by dispersion, polarizability and quadrupole moments. A possible solution to overcome these limitations, if applicable, is to reduce the gas/grain system into a model gas-substrate small (even dimer) molecular system in such a way that the reference values for reparametrization are those provided by the "gold-standard" CCSD(T) for the model system. This has been done, for instance, for CO₂/H₂O interactions in which the CO₂-H₂O dimer was used as model system for subsequent reparametrization. However, reducing the gas/grain interactions to a model system brings inherently associated limitations such as omission of cooperative effects and boundary effects, which can greatly affect the actual

binding energy values.

However, developing force fields capable of treating bond breaking or formation remains a difficult task, despite recent developments²⁹⁶. In view of these limitations, new embedding methods based on QMHigh:QMlow schemes are being developed with PBC-based simulations. This approach has been successfully tested in the adsorption of propane and its cracking reaction inside the porous of acidic zeolites.²⁹⁷ Results indicated that the periodic embedded MP2:(PBE-D2) method reaches a high chemical accuracy (± 4 kJ mol⁻¹) in detriment of the standard full PBE-D2 (which give significantly larger errors, between 16 - 20 kJ mol⁻¹). In the same line, high accuracy can also be obtained by adopting an ONIOM-like approach with PBC simulations. That is, the entire periodic system is computed at full DFT level, while the binding site region is computed at a higher level, e.g., CCSD(T), considering that region as a cluster system. Derivation of the binding energy values is achieved by treating the calculated energies according to the ONIOM scheme. This has been applied to derive accurate binding energies of a set of astrochemically-relevant molecules on a crystalline water ice surface model.¹¹⁹

8.6 Equilibrium (temperature and pressure) vs. dynamics (out-equilibrium, planetary science)

In this work we have focused on low pressure ($\sim 10^{-15}$ bar) kinetic chemical effects in terms of adsorption (deposition) and desorption (sublimation) governed by the binding energy of a given molecule to an ice-coated dust particle and the local temperature. In the context of planet formation, with a focus on rocky materials and minerals, an additional perspective has long been provided by elemental condensation within thermochemical equilibrium ^{298,299}, which is also influenced by the local temperature under higher pressure conditions ($\gtrsim 10^{-3}$ bar).

In the condensation model, which is an important theory for the origin of Earth's composition, all elements are initially assumed to be in chemical equilibrium within hot

(>2000 K) gas. As the gas cools various minerals form in a sequence dictated by their condensation temperature and precipitate²⁹⁸. At minimum, two pieces of evidence support this picture. First, according to chemical equilibrium, the first solids to condense will be minerals containing calcium and aluminum and calcium-aluminum rich inclusions (CAI) in meteorites represent the oldest solids in these bodies³⁰⁰. Second, when normalized to Mg and solar composition there is a trend in relative abundances for lithophile elements (rock loving elements found in the mantle and not in the metal dominated core) with their half-mass condensation temperature, the temperature at which 50% of the mass in an element is condensed from the gas into solids (blue-shaded band in Fig. 16).

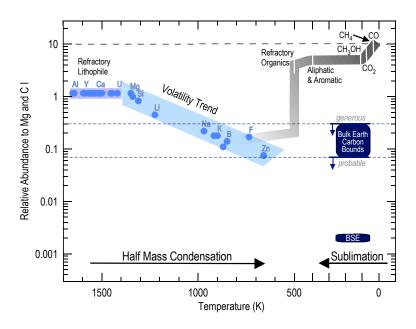


Figure 16: Elemental relative abundances on Earth compared to measurements in CI chondrites (representing solar abundances) in both cases measured relative to Mg. The **volatility trend associated with condensation (blue-shaded band)** describes the relative abundances of lithophile ("rock loving") elements in the "bulk silicate Earth" (its mantle and crust; BSE) as a function of their half-mass condensation temperatures. On the low-temperature side, **the sublimation sequence of carbon (gray thick line)** traces the falling relative abundance of condensed carbon in the solar nebula as the disk warms up with refractory and icy carbon carriers released into the gas. Upper limits for the carbon content of the Bulk Earth and the estimated value for the BSE are also given. Based on Li et al. ³⁰¹.

As a contrast, sublimation may be viewed from the perspective of ices that are provided to a young disk after forming in a cold (10–20 K) environment and then are heated to

higher temperatures. This leads to a sublimation sequence that is illustrated for the main elemental carbon carriers 302 , both refractory and ices, in Fig. 16^{301} . The primary difference in these perspectives, which might operate in tandem at different locations and/or times, is pressure. Throughout the majority of the star formation process, and through the initial assembly of the building blocks of terrestrial worlds, the pressure is estimated below 10^{-3} bar 303 , that is the (uncertain) threshold where thermochemical equilibrium is established. The exact pressure of this threshold is well established 304 . However, for the purposes of this review, we focus on the low pressure environments where deposition and sublimation are dominant factors in the ice to gas interaction.

In Fig. 17 the import of sublimation and snow lines becomes clear by looking at how the fundamentals of the bond strength to an ASW surface varies between different molecular carriers within a planet-forming disk. In this plot 3 models are shown as appropriate for a disk surrounding an M dwarf star, a T Tauri star, and an Herbig Ae/Be star. The snowline locations for a given disk are labelled with circles. Connecting this plot back to Fig. 1 shows that planets born in different locations in the disk will (at birth) receive variable amounts of different molecular carriers of abundant elements (C, O, N). These locations will change depending on the stellar luminosity and the strength of accretion heating in the inner disk 305 all determined by the physics of the gas-grain interaction. This illustrates the full import of the binding energy as a fundamental parameter in planet formation.

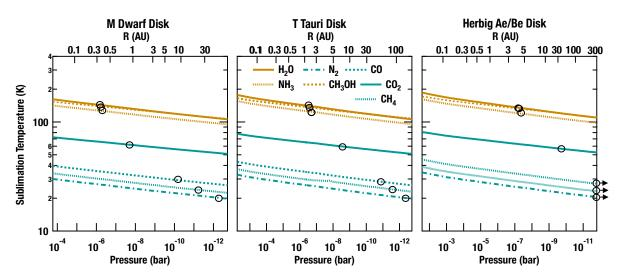


Figure 17: Sublimation temperatures of key volatile carriers of C, O, and N as a function of pressure and radius using E_b and ν for sub-monolayer regimes on ASW from Table 2. Three models of the midplane pressure distribution are given appropriate for disks surrounding an M dwarf ($T_{eff} = 3000 \text{ K}$), a T Tauri star ($T_{eff} = 4000 \text{ K}$), and an Herbig Ae/Be star ($T_{eff} = 10000 \text{ K}$). Models, **based on Eq 4 (section 1)**, are kindly provided by C. Walsh from published work 305 . Vapor-ice (snowline) transitions for a given molecule are denoted as open circles on the P-T line. A central facet in comparison between these models is how the snowline moves inwards as the stellar luminosity (effective temperature) decreases. We note that the M Dwarf disk model extended only to 50 au and we present extrapolated models.

9 7. Concluding remarks

The evolution of star-forming regions and their thermal balance are strongly influenced by their chemical composition, ³⁰⁶ that, in turn, is determined by the physico-chemical processes that govern the transition between the gas phase and the solid state, specifically icy dust grains (e.g., particles adsorption and desorption). Gas-grain and grain-gas transitions as well as formation and sublimation of interstellar ices are thus essential elements of understanding astrophysical observations of cold environments (i.e., pre-stellar cores) where unexpected amounts of chemical species have been observed in the gas phase. ³⁰⁷ The parameterization of the physical properties of atoms and molecules interacting with dust grain particles is clearly a key aspect to interpret astronomical observations and to build realistic and predictive astrochemical models.

In this consensus evaluation, we focus on parameters controlling the thermal desorption of ices (non-thermal processes are not discussed in detail) and how these determine pathways towards molecular complexity, define the location of snowlines and ultimately influence the planet formation process.

We review different crucial aspects of desorption parameters both from a theoretical and experimental point of view. We critically assess the desorption parameters (the binding energies E_b and the pre-exponential factor ν) commonly used in the astrochemical community for astrophysically relevant species and provide tables with recommended values. Taking into account the range of different astrophysical environments in terms of chemical composition and surface type, we have deliberately restricted the list of molecules to those which are the most commonly encountered in the ISM, and only to two surface types (ASW and bare grain). The aim of these tables is to provide a coherent set of critically assessed desorption parameters for common use in future work. We show how a non-trivial determination of the pre-exponential factor ν using the Transition State Theory can affect the binding energy value.

The primary focus is on pure ices, but also the description of the desorption behavior

of mixed, i.e. astronomically more realistic, ices is discussed. This allows us to discuss segregation effects. Finally, we conclude this work by discussing the limitations of theoretical and experimental approaches currently used to determine the desorption properties, with suggestions for future improvements. We discuss the difficulty of benchmarking experimental results and numerical simulations, even if many points of convergence have been achieved in recent years. It appears that many of these parameters (i.e., E_b and ν) have been measured or calculated, but that there are still many studies to be conducted. Contrary to other aspects of astrochemical models, binding energies are starting to be globally well constrained, and we propose a compilation of values, which demonstrate the progress of this field. However, we have shown that the E_b of a pure molecular species is probably not a notion that can be directly applied to astrophysical media. The detailed studies of pure ices now has opened the way to also study mixed ices that are more representative of 'real' inter/circumstellar ices. In the years to come, it is important to aim for experimental and theoretical studies that also allow the study of such ices at the level of accuracy that meanwhile has been reached for pure ices.

10 Acknowledgement

All authors thank the EPOC lab, and the Institute of Advanced Study of the CY Cergy Paris Université for their support during the meeting that catalyzed the writing of this manuscript. YA acknowledges support by Grant-in-Aid for Scientific Research (S) 18H05222, and Grant-in-Aid for Transformative Research Areas (A) 20H05847. AC acknowledges financial support from the Agence Nationale de la Recherche (grant no. ANR-19-ERC7-0001-01). AR, FD and PU acknowledge funding from the European Union's Horizon 2020 research and innovation programme under the Marie Skłodowska-Curie grant agreement No 811312 for the project "Astro-Chemical Origins" (ACO). PU acknowledges support from the Italian MUR (PRIN 2020, Astrochemistry beyond the second period elements, Prot. 2020AFB3FX). FD, MM and VW acknowledge the french national programme "Physique et Chimie du Milieu Interstellaire" (PCMI) of CNRS/INSU with INC/INP co-funded by CEA and CNES. FD thanks MM for accepting the difficult task of managing this project, and VW and EB to made it possible.

References

- (1) Encrenaz, T. Water in the solar system. *Ann. Rev. Astron. & Astrophys.* **2008**, *46*, 57–87.
- (2) Öberg, K. I.; Bergin, E. A. Astrochemistry and compositions of planetary systems. *Physics Reports* **2021**, *893*, 1–48.
- (3) Sakai, N.; Yamamoto, S. Warm Carbon-Chain Chemistry. *Chemical Reviews* **2013**, *113*, 8981–9015, Publisher: American Chemical Society.
- (4) Öberg, K. I.; Murray-Clay, R.; Bergin, E. A. The Effects of Snowlines on C/O in Planetary Atmospheres. *The Astrophysical Journal* **2011**, 743, L16.
- (5) Hayashi, C. Structure of the Solar Nebula, Growth and Decay of Magnetic Fields and Effects of Magnetic and Turbulent Viscosities on the Nebula. *Progress of Theoretical Physics Supplement* **1981**, 70, 35–53.
- (6) D'Angelo, M.; Cazaux, S.; Kamp, I.; Thi, W. F.; Woitke, P. Water delivery in the inner solar nebula. Monte Carlo simulations of forsterite hydration. *Astronomy & Astrophysics* **2019**, 622, A208.
- (7) Parker, R. J. The birth environment of planetary systems. *Royal Society Open Science* **2020**, *7*, 201271.
- (8) Lunine, J. I.; Stevenson, D. J. Thermodynamics of clathrate hydrate at low and high pressures with application to the outer solar system. *The Astrophysical Journal Supplement Series* **1985**, *58*, 493–531.
- (9) Williams, D. A. Physical Adsorption Processes on Interstellar Graphite Grains. *The Astrophysical Journal* **1968**, *151*, 935–943.
- (10) Watson, W. D.; Salpeter, E. E. Molecule Formation on Interstellar Grains. *The Astro- physical Journal* **1972**, 174, 321–340.

- (11) Caselli, P.; Ceccarelli, C. Our astrochemical heritage. *Astronomy & Astrophysics Review* **2012**, *20*, 56.
- (12) Henning, T.; Semenov, D. Chemistry in Protoplanetary Disks. *Chemical Reviews* **2013**, 113, 9016–9042.
- (13) van Dishoeck, E. F.; Herbst, E.; Neufeld, D. A. Interstellar Water Chemistry: From Laboratory to Observations. *Chemical Reviews* **2013**, *113*, 9043–9085.
- (14) Jørgensen, J. K.; Belloche, A.; Garrod, R. T. Astrochemistry During the Formation of Stars. *Annual Review of Astronomy and Astrophysics* **2020**, *58*, 727–778.
- (15) Lennard-Jones, J. E. Processes of adsorption and diffusion on solid surfaces. *Transactions of the Faraday Society* **1932**, *28*, 333–359.
- (16) Öberg, K. I.; Boogert, A. C. A.; Pontoppidan, K. M.; van den Broek, S.; van Dishoeck, E. F.; Bottinelli, S.; Blake, G. A.; Evans, I., Neal J. The Spitzer Ice Legacy: Ice Evolution from Cores to Protostars. *The Astrophysical Journal* **2011**, 740, 109–125.
- (17) Boogert, A. C. A.; Gerakines, P. A.; Whittet, D. C. B. Observations of the icy universe. *Annual Review of Astronomy and Astrophysics* **2015**, *53*, 541–581.
- (18) Linnartz, H.; Ioppolo, S.; Fedoseev, G. Atom addition reactions in interstellar ice analogues. *International Reviews in Physical Chemistry* **2015**, *34*, 205–237.
- (19) Terwisscha van Scheltinga, J.; Ligterink, N. F. W.; Boogert, A. C. A.; van Dishoeck, E. F.; Linnartz, H. Infrared spectra of complex organic molecules in astronomically relevant ice matrices I. Acetaldehyde, ethanol, and dimethyl ether. *Astronomy & Astrophysics* **2018**, *611*, A35.
- (20) Caselli, P.; Walmsley, C. M.; Tafalla, M.; Dore, L.; Myers, P. C. CO Depletion in the Starless Cloud Core L1544. *The Astrophysical Journal Letter* **1999**, 523, L165–L169.

- (21) Bergin, E. A.; Alves, J.; Huard, T.; Lada, C. J. N₂H⁺ and C¹⁸O Depletion in a Cold Dark Cloud. *The Astrophysical Journal Letter* **2002**, *570*, L101–L104.
- (22) Garrod, R. T. Three-dimensional, off-lattice Monte Carlo kinetics simulations of interstellar grain chemistry and ice structure. *The Astrophysical Journal* **2013**, *778*, 158–171.
- (23) Hollenbach, D.; Kaufman, M. J.; Bergin, E. A.; Melnick, G. J. Water, O₂, and Ice in Molecular Clouds. *The Astrophysical Journal* **2009**, *690*, 1497–1521.
- (24) Hollenbach, D.; Salpeter, E. E. Surface Recombination of Hydrogen Molecules. *Astro- physical Journal* **1971**, *163*, 155.
- (25) Wakelam, V.; Bron, E.; Cazaux, S.; Dulieu, F.; Gry, C.; Guillard, P.; Habart, E.; Hornekær, L.; Morisset, S.; Nyman, G.; Pirronello, V.; Price, S. D.; Valdivia, V.; Vidali, G.; Watanabe, N. H2 formation on interstellar dust grains: The viewpoints of theory, experiments, models and observations. *Molecular Astrophysics* **2017**, *9*, 1–36.
- (26) Tafalla, M.; Myers, P. C.; Caselli, P.; Walmsley, C. M.; Comito, C. Systematic Molecular Differentiation in Starless Cores. *The Astrophysical Journal* **2002**, *569*, 815–835.
- (27) Bergin, E. A.; Tafalla, M. Cold Dark Clouds: The Initial Conditions for Star Formation. *Annual Review of Astronomy and Astrophysics* **2007**, *45*, 339–396.
- (28) Rosu-Finsen, A.; Lasne, J.; Cassidy, A.; McCoustra, M. R. S.; Field, D. Enabling star formation via spontaneous molecular dipole orientation in icy solids. *The Astrophysical Journal* **2016**, *832*, 1.
- (29) Herbst, E.; Klemperer, W. The Formation and Depletion of Molecules in Dense Interstellar Clouds. *The Astrophysical Journal* **1973**, *185*, 505–534.
- (30) van 't Hoff, M. L. R.; Walsh, C.; Kama, M.; Facchini, S.; van Dishoeck, E. F. Robustness of N_2H^+ as tracer of the CO snowline. *Astronomy & Astrophysics* **2017**, 599, A101.

- (31) Bovino, S.; Ferrada-Chamorro, S.; Lupi, A.; Sabatini, G.; Giannetti, A.; Schleicher, D. R. G. The 3D Structure of CO Depletion in High-mass Prestellar Regions. *The Astrophysical Journal* **2019**, *887*, 224.
- (32) Feng, S. et al. The Chemical Structure of Young High-mass Star-forming Clumps. II. Parsec-scale CO Depletion and Deuterium Fraction of HCO⁺. *The Astrophysical Journal* **2020**, *901*, 145.
- (33) Giannetti, A.; Wyrowski, F.; Brand, J.; Csengeri, T.; Fontani, F.; Walmsley, C. M.; Nguyen Luong, Q.; Beuther, H.; Schuller, F.; Güsten, R.; Menten, K. M. ATLASGALselected massive clumps in the inner Galaxy. I. CO depletion and isotopic ratios. *Astronomy & Astrophysics* **2014**, *570*, A65.
- (34) Ceccarelli, C.; Caselli, P.; Bockelée-Morvan, D.; Mousis, O.; Pizzarello, S.; Robert, F.; Semenov, D. Deuterium Fractionation: The Ariadne's Thread from the Precollapse Phase to Meteorites and Comets Today. Protostars and Planets VI, Henrik Beuther, Ralf S. Klessen, Cornelis P. Dullemond, and Thomas Henning (eds.), University of Arizona Press, Tucson. 2014; pp 859–882.
- (35) van Dishoeck, E. F.; Bergin, E. A.; Lis, D. C.; Lunine, J. I. Water: From Clouds to Planets. Protostars and Planets VI, Henrik Beuther, Ralf S. Klessen, Cornelis P. Dullemond, and Thomas Henning (eds.), University of Arizona Press, Tucson. 2014; pp 835–858.
- (36) Furuya, K.; van Dishoeck, E. F.; Aikawa, Y. Reconstructing the history of water ice formation from HDO/H₂O and D₂O/HDO ratios in protostellar cores. *Astronomy&Astrophysics* **2016**, *586*, A127.
- (37) Mispelaer, F.; Theulé, P.; Aouididi, H.; Noble, J.; Duvernay, F.; Danger, G.; Roubin, P.; Morata, O.; Hasegawa, T.; Chiavassa, T. Diffusion measurements of CO, HNCO, H₂CO, and NH₃ in amorphous water ice. *Astronomy & Astrophysics* **2013**, 555, A13.

- (38) He, J.; Jing, D.; Vidali, G. Atomic oxygen diffusion on and desorption from amorphous silicate surfaces. *Physical Chemistry Chemical Physics* **2014**, *16*, 3493–3500.
- (39) Minissale, M.; Congiu, E.; Dulieu, F. Direct measurement of desorption and diffusion energies of O and N atoms physisorbed on amorphous surfaces. *Astronomy & Astrophysics* **2016**, *585*, A146.
- (40) Kouchi, A.; Furuya, K.; Hama, T.; Chigai, T.; Kozasa, T.; Watanabe, N. Direct Measurements of Activation Energies for Surface Diffusion of CO and CO2 on Amorphous Solid Water Using In Situ Transmission Electron Microscopy. *The Astrophysical Journal Letter* **2020**, *891*, L22.
- (41) Maté, Belén,; Cazaux, Stéphanie,; Satorre, Miguel Ángel,; Molpeceres, Germán,; Ortigoso, Juan,; Millán, Carlos,; Santonja, Carmina, Diffusion of CH₄ in amorphous solid water. *Astronomy & Astrophysics* **2020**, *643*, A163.
- (42) Al-Halabi, A.; van Dishoeck, E. F. Hydrogen adsorption and diffusion on amorphous solid water ice. *Monthly Notices of the Royal Astronomical Society* **2007**, 382, 1648–1656.
- (43) Matar, E.; Congiu, E.; Dulieu, F.; Momeni, A.; Lemaire, J. L. Mobility of D atoms on porous amorphous water ice surfaces under interstellar conditions. *Astronomy & Astrophysics* **2008**, 492, L17.
- (44) Watanabe, N.; Kimura, Y.; Kouchi, A.; Chigai, T.; Hama, T.; Pirronello, V. Direct Measurements of Hydrogen Atom Diffusion and the Spin Temperature of Nascent H₂ Molecule on Amorphous Solid Water. *The Astrophysical Journal* 2010, 714, L233–L237.
- (45) Hama, T.; Kuwahata, K.; Watanabe, N.; Kouchi, A.; Kimura, Y.; Chigai, T.; Pirronello, V. The Mechanism of Surface Diffusion of H and D Atoms on Amorphous Solid Water: Existence of Various Potential Sites. *The Astrophysical Journal* 2012, 757, 185–197.

- (46) Iqbal, W.; Wakelam, V.; Gratier, P. Statistical study of uncertainties in the diffusion rate of species on interstellar ice and its impact on chemical model predictions. *Astronomy & Astrophysics* **2018**, *620*, A109.
- (47) Hasegawa, T. I.; Herbst, E.; Leung, C. M. Models of gas-grain chemistry in dense interstellar clouds with complex organic molecules. *The Astrophysical Journal Supplement Series* **1992**, *82*, 167–195.
- (48) Biham, O.; Furman, I.; Pirronello, V.; Vidali, G. Master Equation for Hydrogen Recombination on Grain Surfaces. *The Astrophysical Journal* **2001**, *553*, 595–603.
- (49) Chang, Q.; Cuppen, H. M.; Herbst, E. Continuous-time random-walk simulation of H₂ formation on interstellar grains. *Astronomy & Astrophysics* **2005**, 434, 599–611.
- (50) Ruaud, M.; Wakelam, V.; Hersant, F. Gas and grain chemical composition in cold cores as predicted by the Nautilus three-phase model. *Monthly Notices of the Royal Astronomical Society* **2016**, 459, 3756–3767.
- (51) He, J.; Emtiaz, S.; Vidali, G. Measurements of Diffusion of Volatiles in Amorphous Solid Water: Application to Interstellar Medium Environments. *The Astrophysical Journal* **2018**, *863*, 156–163.
- (52) Ioppolo, S.; van Boheemen, Y.; Cuppen, H. M.; van Dishoeck, E. F.; Linnartz, H. Surface formation of CO₂ ice at low temperatures. *Monthly Notices of the Royal Astronomical Society* **2011**, *413*, 2281–2287.
- (53) Minissale, M.; Congiu, E.; Dulieu, F. Oxygen diffusion and reactivity at low temperature on bare amorphous olivine-type silicate. *Journal of Chemical Physics* **2014**, *140*, 074705.
- (54) Minissale, M.; Dulieu, F.; Cazaux, S.; Hocuk, S. Dust as interstellar catalyst. I. Quantifying the chemical desorption process. *Astronomy & Astrophysics* **2016**, *585*, A24.

- (55) Chuang, K. J.; Fedoseev, G.; Qasim, D.; Ioppolo, S.; van Dishoeck, E. F.; Linnartz, H. Reactive Desorption of CO Hydrogenation Products under Cold Pre-stellar Core Conditions. *The Astrophysical Journal* **2018**, *853*, 102.
- (56) Cazaux, S.; Martín-Doménech, R.; Chen, Y. J.; Muñoz Caro, G. M.; González Díaz, C. CO Depletion: A Microscopic Perspective. *The Astrophysical Journal* **2017**, *849*, 80.
- (57) Keto, E.; Caselli, P. Dynamics and depletion in thermally supercritical starless cores. *Monthly Notices of the Royal Astronomical Society* **2010**, 402, 1625–1634.
- (58) Jørgensen, J. K. et al. The ALMA Protostellar Interferometric Line Survey (PILS). First results from an unbiased submillimeter wavelength line survey of the Class 0 protostellar binary IRAS 16293-2422 with ALMA. *Astronomy & Astrophysics* **2016**, 595, A117.
- (59) van Gelder, M. L.; Tabone, B.; Tychoniec, L.; van Dishoeck, E. F.; Beuther, H.; Boogert, A. C. A.; Caratti o Garatti, A.; Klaassen, P. D.; Linnartz, H.; Müller, H. S. P.; Taquet, V. Complex organic molecules in low-mass protostars on Solar System scales. I. Oxygen-bearing species. *Astronomy & Astrophysics* **2020**, *639*, A87.
- (60) Nazari, P.; van Gelder, M. L.; van Dishoeck, E. F.; Tabone, B.; van't Hoff, M. L. R.; Ligterink, N. F. W.; Beuther, H.; Boogert, A. C. A.; Caratti o Garatti, A.; Klaassen, P. D.; Linnartz, H.; Taquet, V.; Tychoniec, L. Complex organic molecules in low-mass protostars on Solar System scales. II. Nitrogen-bearing species. *Astronomy & Astrophysics* 2021, 650, A150.
- (61) Fedoseev, G.; Chuang, K. J.; Ioppolo, S.; Qasim, D.; van Dishoeck, E. F.; Linnartz, H. Formation of Glycerol through Hydrogenation of CO Ice under Prestellar Core Conditions. *The Astrophysical Journal* **2017**, *842*, 52.
- (62) Skouteris, D.; Balucani, N.; Ceccarelli, C.; Vazart, F.; Puzzarini, C.; Barone, V.; Codella, C.; Lefloch, B. The Genealogical Tree of Ethanol: Gas-phase Formation

- of Glycolaldehyde, Acetic Acid, and Formic Acid. *The Astrophysical Journal* **2018**, *854*, 135.
- (63) Skouteris, D.; Balucani, N.; Ceccarelli, C.; Faginas Lago, N.; Codella, C.; Falcinelli, S.; Rosi, M. Interstellar dimethyl ether gas-phase formation: a quantum chemistry and kinetics study. *Monthly Notices of the Royal Astronomical Society* **2019**, 482, 3567–3575.
- (64) Cooke, I. R.; Sims, I. R. Experimental Studies of Gas-Phase Reactivity in Relation to Complex Organic Molecules in Star-Forming Regions. ACS Earth and Space Chemistry 2019, 3, 1109–1134.
- (65) Vazart, F.; Ceccarelli, C.; Balucani, N.; Bianchi, E.; Skouteris, D. Gas-phase formation of acetaldehyde: review and new theoretical computations. *Monthly Notices of the Royal Astronomical Society* **2020**, 499, 5547–5561.
- (66) Ioppolo, S.; Fedoseev, G.; Chuang, K. J.; Cuppen, H. M.; Clements, A. R.; Jin, M.; Garrod, R. T.; Qasim, D.; Kofman, V.; van Dishoeck, E. F.; Linnartz, H. A non-energetic mechanism for glycine formation in the interstellar medium. *Nature Astronomy* 2021, 5, 197–205.
- (67) Shingledecker, C. N.; Lee, K. L. K.; Wandishin, J. T.; Balucani, N.; Burkhardt, A. M.; Charnley, S. B.; Loomis, R.; Schreffler, M.; Siebert, M.; McCarthy, M. C.; McGuire, B. A. Detection of interstellar H₂CCCHC₃N. A possible link between chains and rings in cold cores. *Astronomy & Astrophysics* **2021**, *652*, L12.
- (68) Ceccarelli, C. The Hot Corinos of Solar Type Protostars. Star Formation in the Interstellar Medium: In Honor of David Hollenbach. 2004; p 195.
- (69) Choudhury, R.; Schilke, P.; Stéphan, G.; Bergin, E.; Möller, T.; Schmiedeke, A.; Zernickel, A. Evolution of complex organic molecules in hot molecular cores. Synthetic spectra at (sub-)mm wavebands. *Astronomy & Astrophysics* **2015**, *575*, A68.

- (70) Sabatini, G.; Bovino, S.; Giannetti, A.; Grassi, T.; Brand, J.; Schisano, E.; Wyrowski, F.; Leurini, S.; Menten, K. M. Establishing the evolutionary timescales of the massive star formation process through chemistry. *Astronomy & Astrophysics* **2021**, *652*, A71.
- (71) Blake, G. A.; Sutton, E. C.; Masson, C. R.; Phillips, T. G. Molecular Abundances in OMC-1: The Chemical Composition of Interstellar Molecular Clouds and the Influence of Massive Star Formation. *The Astrophysical Journal* **1987**, 315, 621–645.
- (72) Turner, B. E. A Molecular Line Survey of Sagittarius B2 and Orion–KL from 70 to 115 GHz. II. Analysis of the Data. *The Astrophysical Journal Supplement* **1991**, 76, 617–686.
- (73) Belloche, A.; Müller, H. S. P.; Menten, K. M.; Schilke, P.; Comito, C. Complex organic molecules in the interstellar medium: IRAM 30 m line survey of Sagittarius B2(N) and (M). *Astronomy & Astrophysics* **2013**, *559*, A47.
- (74) Neill, J. L. et al. Herschel Observations of Extraordinary Sources: Analysis of the Full Herschel/HIFI Molecular Line Survey of Sagittarius B2(N). *The Astrophysical Journal* **2014**, 789, 8–37.
- (75) Crockett, N. R. et al. Herschel Observations of Extraordinary Sources: Analysis of the HIFI 1.2 THz Wide Spectral Survey toward Orion KL. I. Methods. *The Astrophysical Journal* 2014, 787, 112–147.
- (76) Bottinelli, S.; Ceccarelli, C.; Williams, J. P.; Lefloch, B. Hot corinos in NGC 1333-IRAS4B and IRAS2A. *Astronomy & Astrophysics* **2007**, *463*, 601–610.
- (77) Caux, E. et al. TIMASSS: the IRAS 16293-2422 millimeter and submillimeter spectral survey. I. Observations, calibration, and analysis of the line kinematics. *Astronomy & Astrophysics* **2011**, 532, A23.
- (78) Coletta, A.; Fontani, F.; Rivilla, V. M.; Mininni, C.; Colzi, L.; Sánchez-Monge, Á.;

- Beltrán, M. T. Evolutionary study of complex organic molecules in high-mass starforming regions. *Astronomy & Astrophysics* **2020**, *641*, A54.
- (79) Anderl, S.; Maret, S.; Cabrit, S.; Belloche, A.; Maury, A. J.; André, P.; Codella, C.; Bacmann, A.; Bontemps, S.; Podio, L.; Gueth, F.; Bergin, E. Probing the CO and methanol snow lines in young protostars. Results from the CALYPSO IRAM-PdBI survey. *Astronomy & Astrophysics* **2016**, *591*, A3.
- (80) van 't Hoff, M. L. R.; Persson, M. V.; Harsono, D.; Taquet, V.; Jørgensen, J. K.; Visser, R.; Bergin, E. A.; van Dishoeck, E. F. Imaging the water snowline in a protostellar envelope with H¹³CO⁺. *Astronomy & Astrophysics* **2018**, *613*, A29.
- (81) Johansen, A.; Lambrechts, M. Forming Planets via Pebble Accretion. *Annual Review of Earth and Planetary Sciences* **2017**, 45, 359–387.
- (82) Morbidelli, A.; Lambrechts, M.; Jacobson, S.; Bitsch, B. The great dichotomy of the Solar System: Small terrestrial embryos and massive giant planet cores. *Icarus* **2015**, 258, 418–429.
- (83) Stevenson, D. J.; Lunine, J. I. Rapid formation of Jupiter by diffusive redistribution of water vapor in the solar nebula. *Icarus* **1988**, *75*, 146–155.
- (84) Ros, K.; Johansen, A. Ice condensation as a planet formation mechanism. *Astronomy & Astrophysics* **2013**, 552, A137.
- (85) Güttler, C.; Blum, J.; Zsom, A.; Ormel, C. W.; Dullemond, C. P. The outcome of protoplanetary dust growth: pebbles, boulders, or planetesimals?. I. Mapping the zoo of laboratory collision experiments. *Astronomy & Astrophysics* **2010**, *513*, A56.
- (86) Gundlach, B.; Blum, J. The Stickiness of Micrometer-sized Water-ice Particles. *The Astrophysical Journal* **2015**, 798, 34–46.

- (87) Pinilla, P.; Pohl, A.; Stammler, S. M.; Birnstiel, T. Dust Density Distribution and Imaging Analysis of Different Ice Lines in Protoplanetary Disks. *The Astrophysical Journal* **2017**, *845*, 68–83.
- (88) Cuzzi, J. N.; Zahnle, K. J. Material Enhancement in Protoplanetary Nebulae by Particle Drift through Evaporation Fronts. *The Astrophysical Journal* **2004**, *614*, 490–496.
- (89) Altwegg, K.; Balsiger, H.; Fuselier, S. A. Cometary Chemistry and the Origin of Icy Solar System Bodies: The View After Rosetta. *Annual Review of Astronomy and Astrophysics* **2019**, *57*, 113–155.
- (90) Attard, G.; Barnes, C. Surfaces; Oxford University Press: Oxford, UK, 1998.
- (91) Doronin, M.; Bertin, M.; Michaut, X.; Philippe, L.; Fillion, J.-H. Adsorption energies and prefactor determination for CH₃OH adsorption on graphite. *The Journal of Chemical Physics* **2015**, *143*, 084703.
- (92) Fray, N.; Schmitt, B. Sublimation of ices of astrophysical interest: A bibliographic review. *Planetary and Space Science* **2009**, *57*, 2053–2080.
- (93) Woodruff, P.; Delchar, T. A. *Modern Techniques in Surface Science, Second Edition*; Cambridge University Press: Cambridge, UK., 1994; Chapter 5.
- (94) Ioppolo, S.; Oberg, K. I.; Linnartz, H. In *Laboratory Astrochemistry from molecules through nanoparticles to grains*; Schlemmer, S., Giesen, T., Mutshke, H., Eds.; Wiley, 2014; p 289.
- (95) Hessey, S. G.; Jones, R. G. Line-of-sight mass spectrometry: principles and practice. *Surface and Interface Analysis* **2015**, *47*, 587–600.
- (96) King, D. A. Thermal desorption from metal surfaces: a review. *Surface Science* **1975**, 47, 384–402.

- (97) Green, S. D.; Bolina, A. S.; Chen, R.; Collings, M. P.; Brown, W. A.; McCoustra, M. R. S. Applying laboratory thermal desorption data in an interstellar context: sublimation of methanol thin films. *Monthly Notices of the Royal Astronomical Society* **2009**, *398*, 357–367.
- (98) Redhead, P. A. Thermal desorption of gases. Vacuum 1962, 12, 203–211.
- (99) Collings, M. P.; Frankland, V. L.; Lasne, J.; Marchione, D.; Rosu-Finsen, A.; McCoustra, M. R. S. Probing model interstellar grain surfaces with small molecules. *Monthly Notices of the Royal Astronomical Society* **2015**, 449, 1826–1833.
- (100) Tait, S. L.; Dohnálek, Z.; Campbell, C. T.; Kay, B. D. n-Alkanes on MgO(100). I. Coverage-dependent desorption kinetics of n-butane. *Journal of Chemical Physics* **2005**, 122, 164707.
- (101) Tait, S. L.; Dohnálek, Z.; Campbell, C. T.; Kay, B. D. n-Alkanes on MgO(100). II. Chain length dependence of kinetic desorption parameters for small n-alkanes. *The Journal of Chemical Physics* **2005**, *122*, 164708.
- (102) Tait, S. L.; Dohnálek, Z.; Campbell, C. T.; Kay, B. D. n-Alkanes on Pt(111) and on C(0001) / Pt(111): chain length dependence of kinetic desorption parameters. *The Journal of Chemical Physics* **2005**, *125*, 234308.
- (103) Smith, R. S.; May, R. A.; Kay, B. D. Desorption kinetics of Ar, Kr, Xe, N₂, O₂, CO, methane, ethane, and propane from graphene and amorphous solid water surfaces. *Journal of Physical Chemistry C* **2016**, *120*, 1979–1987.
- (104) Tracy, J. C.; Palmberg, P. W. Structural Influences on Adsorbate Binding Energy.
 I. Carbon Monoxide on (100) Palladium. *The Journal of Chemical Physics* 1969, 51, 4852–4862.

- (105) Madden, H. H.; Küppers, J.; Ertl, G. Interaction of carbon monoxide with (110) nickel surfaces. *The Journal of Chemical Physics* **1973**, *58*, 3401–3410.
- (106) Olivas, J.; Acosta, E.; Barrera, E. Surface study of the bonding nature of ambient adsorbates to nickel alloy substrates using thermal desorption and X-ray photoelectron spectroscopy. *Applied Surface Science* **1999**, *143*, 153–168.
- (107) Brown, W. A.; Kose, R.; King, D. A. Femtomole Adsorption Calorimetry on Single-Crystal Surfaces. *Chemical Reviews* **1998**, *98*, 797–832.
- (108) Beckerle, J. D.; Johnson, A. D.; Ceyer, S. T. Collision-induced desorption of physics 1990, 93, 4047–4065.
- (109) *Molecular hydrogen in space*; Cambridge University Press, 2000; Chapter Experiments with trapped ions and nanoparticles.
- (110) Schlemmer, S.; Illemann, J.; Wellert, S.; Gerlich, D. Nondestructive high-resolution and absolute mass determination of single charged particles in a three-dimensional quadrupole trap. *Journal of Applied Physics* **2001**, *90*, 5410–5418.
- (111) Esser, T. K.; Hoffmann, B.; Anderson, S. L.; Asmis, K. R. A cryogenic single nanoparticle action spectrometer. *Review of Scientific Instruments* **2019**, *90*, 125110.
- (112) Boese, A.; Sauer, J. Accurate adsorption energies of small molecules on oxide surfaces: CO-MgO(001). *Physical Chemistry Chemical Physics* **2013**, *15*, 16481–16493.
- (113) Zamirri, M., L.and Corno; Rimola, A.; Ugliengo, P. Forsterite Surfaces as Models of Interstellar Core Dust Grains: Computational Study of Carbon Monoxide Adsorption. *ACS Earth Space Chem.* **2017**, *1*, 384–398.
- (114) Karssemeijer, L. J.; Ioppolo, S.; van Hemert, M. C.; van der Avoird, A.; Allodi, M. A.;

- Blake, G. A.; Cuppen, H. M. Dynamics of CO in Amorphous Water-ice Environments. *The Astrophysical Journal* **2014**, *781*, 16.
- (115) Sherrill, C. D. Frontiers in electronic structure theory. *The Journal of Chemical Physics* **2010**, *1*32, 110902.
- (116) Wakelam, V.; Loison, J.-C.; Mereau, R.; Ruaud, M. Binding energies: New values and impact on the efficiency of chemical desorption. *Molecular Astrophysics* **2017**, *6*, 22–35.
- (117) Sousa, S. F.; Fernandes, P. A.; Ramos, M. J. General Performance of Density Functionals. *Journal of Physical Chemistry A* **2007**, *111*, 10439–10452.
- (118) Hao, P.; Sun, J.; Xiao, B.; Ruzsinszky, A.; Csonka, G. I.; Tao, J.; Glindmeyer, S.; Perdew, J. P. Performance of meta-GGA Functionals on General Main Group Thermochemistry, Kinetics, and Noncovalent Interactions. *Journal of Chemical Theory and Computation* **2013**, *9*, 355–363.
- (119) Ferrero, S.; Zamirri, L.; Ceccarelli, C.; Witzel, A.; Rimola, A.; Ugliengo, P. Binding Energies of Interstellar Molecules on Crystalline and Amorphous Models of Water Ice by Ab Initio Calculations. *The Astrophysical Journal* 904-923, 11.
- (120) Sameera, W. M. C.; Senevirathne, B.; Andersson, S.; Maseras, F.; Nyman, G. ONIOM(QM:AMOEBA09) Study on Binding Energies and Binding Preference of OH, HCO, and CH₃ Radicals on Hexagonal Water Ice (I_h). *Journal of Physical Chemistry C* **2017**, *121*, 15223–15232.
- (121) Sameera, W. M. C.; Senevirathne, B.; Andersson, S.; Al-lbadi, M.; Hidaka, H.; Kouchi, A.; Nyman, G.; Watanabe, N. CH₃O Radical Binding on Hexagonal Water Ice and Amorphous Solid Water. *The Journal of Physical Chemistry A* **2021**, 125, 387–393.

- (122) Hobza, P.; Šponer, J.; Reschel, T. Density functional theory and molecular clusters. *Journal of Computational Chemistry* **1995**, *16*, 1315–1325.
- (123) Allen, M. J.; Tozer, D. J. Helium dimer dispersion forces and correlation potentials in density functional theory. *The Journal of Chemical Physics* **2002**, *117*, 11113–11120.
- (124) Grimme, S. Accurate description of van der Waals complexes by density functional theory including empirical corrections. *Journal of Computational Chemistry* **2004**, 25, 1463–1473.
- (125) Grimme, S. Semiempirical GGA-type density functional constructed with a long-range dispersion correction. *Journal of Computational Chemistry* **2006**, 27, 1787–1799.
- (126) Grimme, S.; Antony, J.; Ehrlich, S.; Krieg, H. A consistent and accurate ab initio parametrization of density functional dispersion correction (DFT-D) for the 94 elements H-Pu. *The Journal of Chemical Physics* **2010**, *132*, 154104.
- (127) Caldeweyher, E.; Bannwarth, C.; Grimme, S. Extension of the D3 dispersion coefficient model. *The Journal of Chemical Physics* **2017**, *147*, 034112.
- (128) Klimeš, J.; Michaelides, A. Perspective: Advances and challenges in treating van der Waals dispersion forces in density functional theory. *The Journal of Chemical Physics* **2012**, *137*, 120901.
- (129) Hamada, I. Adsorption of water on graphene: A van der Waals density functional study. *Physical Review B* **2012**, *86*, 195436.
- (130) Silvestrelli, P. L.; Ambrosetti, A. Including screening in van der Waals corrected density functional theory calculations: The case of atoms and small molecules physisorbed on graphene. *The Journal of Chemical Physics* **2014**, *140*, 124107.
- (131) Al-Halabi, A.; Fraser, H. J.; Kroes, G. J.; van Dishoeck, E. F. Adsorption of CO on amorphous water-ice surfaces. *Astronomy & Astrophysics* **2004**, 422, 777–791.

- (132) Michoulier, E.; Noble, J. A.; Simon, A.; Mascetti, J.; Toubin, C. Adsorption of PAHs on interstellar ice viewed by classical molecular dynamics. *Physical Chemistry Chemical Physics* **2018**, *20*, 8753–8764.
- (133) Karssemeijer, L. J.; de Wijs, G. A.; Cuppen, H. M. Interactions of adsorbed CO₂ on water ice at low temperatures. *Physical Chemistry Chemical Physics* **2014**, *16*, 15630–15639.
- (134) Xu, L.; Henkelman, G. Adaptive kinetic Monte Carlo for first-principles accelerated dynamics. *The Journal of Chemical Physics* **2008**, 129, 114104.
- (135) Xu, L.; Mei, D.; Henkelman, G. Adaptive kinetic Monte Carlo simulation of methanol decomposition on Cu(100). *The Journal of Chemical Physics* **2009**, *131*, 244520.
- (136) Karssemeijer, L. J.; Pedersen, A.; Jónsson, H.; Cuppen, H. M. Long-timescale simulations of diffusion in molecular solids. *Physical Chemistry Chemical Physics* **2012**, *14*, 10844–10852.
- (137) Duflot, D.; Toubin, C.; Monnerville, M. Theoretical Determination of Binding Energies of Small Molecules on Interstellar Ice Surfaces. *Frontiers in Astronomy and Space Sciences* **2021**, *8*, 24.
- (138) Cuppen, H. M.; Karssemeijer, L. J.; Lamberts, T. The Kinetic Monte Carlo method as a way to solve the master equation for interstellar grain chemistry. *Chemical Review* **2013**, *113*, 8840–8871.
- (139) Suter, M. T.; Bolton, K.; Andersson, P. U.; Pettersson, J. B. C. Argon collisions with amorphous water ice surfaces. *Chemical Physics* **2006**, *326*, 281–288.
- (140) Buch, V.; Groenzin, H.; Li, I.; Shultz, M. J.; Tosatti, E. Proton order in the ice crystal surface. *Proceedings of the National Academy of Science of USA* **2008**, *105*, 5969–5974.

- (141) Ásgeirsson, V.; Jónsson, H.; Wikfeldt, K. T. Long-Time scale simulations of tunneling-Assisted diffusion of hydrogen on Ice surfaces at low temperature. *Journal of Physical Chemistry C* **2017**, *121*, 1648–1657.
- (142) Maheshwary, S.; Patel, N.; Sathyamurthy, N.; Kulkarni, A. D.; Gadre, S. R. Structure and Stability of Water Clusters $(H_2O)_n$, n=8-20: An Ab Initio Investigation. *The Journal of Physical Chemistry A* **2001**, *105*, 10525–10537.
- (143) Ugalde, J. M.; Alkorta, I.; Elguero, J. Water Clusters: Towards an Understanding Based on First Principles of Their Static and Dynamic Properties. *Angewandte Chemie International Edition* **2000**, *39*, 717–721.
- (144) Lamberts, T.; Samanta, P. K.; Köhn, A.; Kästner, J. Quantum tunneling during interstellar surface-catalyzed formation of water: the reaction $H + H_2O_2 \rightarrow H_2O + OH$. *Physical Chemistry Chemical Physics* **2016**, *18*, 33021–33030.
- (145) Kayi, H.; Kaiser, R. I.; Head, J. D. A computational study on the structures of methylamine-carbon dioxide-water clusters: evidence for the barrier free formation of the methylcarbamic acid zwitterion (CH₃NH₂⁺COO⁻) in interstellar water ices. *Physical Chemistry Chemical Physics* **2011**, *13*, 11083–11098.
- (146) Buck, U.; Pradzynski, C. C.; Zeuch, T.; Dieterich, J. M.; Hartke, B. A size resolved investigation of large water clusters. *Physical Chemistry Chemical Physics* **2014**, *16*, 6859–6871.
- (147) Shimonishi, T.; Nakatani, N.; Furuya, K.; Hama, T. Adsorption Energies of Carbon, Nitrogen, and Oxygen Atoms on the Low-temperature Amorphous Water Ice: A Systematic Estimation from Quantum Chemistry Calculations. *The Astrophysical Journal* **2018**, *855*, 27–38.
- (148) Rimola, A.; Sodupe, M.; Ugliengo, P. Computational Study of Interstellar Glycine

- Formation Occurring at Radical Surfaces of Water-ice Dust Particles. *The Astrophysical Journal* **2012**, *754*, 24–34.
- (149) Rimola, A.; Sodupe, M.; Ugliengo, P. Deep-space glycine formation via Strecker-type reactions activated by ice water dust mantles. A computational approach. *Physical Chemistry Chemical Physics* **2010**, *12*, 5285–5294.
- (150) Rimola, A.; Skouteris, D.; Balucani, N.; Ceccarelli, C.; Enrique-Romero, J.; Taquet, V.; Ugliengo, P. Can Formamide Be Formed on Interstellar Ice? An Atomistic Perspective. *ACS Earth and Space Chemistry* **2018**, *2*, 720–734.
- (151) Song, L.; Kästner, J. Formation of the prebiotic molecule NH₂CHO on astronomical amorphous solid water surfaces: accurate tunneling rate calculations. *Physical Chemistry Chemical Physics* **2016**, *18*, 29278–29285.
- (152) Lamberts, T.; Kästner, J. Influence of Surface and Bulk Water Ice on the Reactivity of a Water-forming Reaction. *The Astrophysical Journal* **2017**, *846*, 43–50.
- (153) Rimola, A.; Ferrero, S.; Germain, A.; Corno, M.; Ugliengo, P. Computational Surface Modelling of Ices and Minerals of Interstellar Interest-Insights and Perspectives. *Minerals* **2021**, *11*.
- (154) Cuppen, H. M.; Walsh, C.; Lamberts, T.; Semenov, D.; Garrod, R. T.; Penteado, E. M.; Ioppolo, S. Grain Surface Models and Data for Astrochemistry. *Space Science Reviews* **2017**, 212, 1–58.
- (155) Hasegawa, T. I.; Herbst, E. Three-Phase Chemical Models of Dense Interstellar Clouds Gas Dust Particle Mantles and Dust Particle Surfaces. *Monthly Notices of the Royal Astronomical Society* **1993**, 263, 589–606.
- (156) Fayolle, E. C.; Öberg, K. I.; Cuppen, H. M.; Visser, R.; Linnartz, H. Laboratory

- H2O:CO₂ ice desorption data: entrapment dependencies and its parameterization with an extended three-phase model. *Astronomy & Astrophysics* **2011**, 529, A74.
- (157) Penteado, E. M.; Walsh, C.; Cuppen, H. M. Sensitivity analysis of grain surface chemistry to binding energies of ice species. *The Astrophysical Journal* **2017**, *844*, 71–84.
- (158) Grassi, T.; Bovino, S.; Caselli, P.; Bovolenta, G.; Vogt-geisse, S.; Ercolano, B. A novel framework for studying the impact of binding energy distributions on the chemistry of dust grains. *Astronomy & Astrophysics* **2020**, *643*, A155.
- (159) Cuppen, H. M.; Penteado, E. M.; Isokoski, K.; van der Marel, N.; Linnartz, H. CO ice mixed with CH₃OH: the answer to the non-detection of the 2152 cm₋₁ band? *Monthly Notices of the Royal Astronomical Society* **2011**, *417*, 2809–2816.
- (160) Ehrenfreund, P.; Charnley, S. B. Organic molecules in the interstellar medium, comets and meteorites: a voyage from dark clouds to the early Earth. *Annual Reviews of Astronomy and Astrophysics* **2000**, *38*, 427–483.
- (161) Gillet, F. C.; Forrest, W. J. Spectra of the Becklin-Neugebauer Point Source and the Kleinmann-Low Nebula from 2.8 to 13.5 microns. *The Astrophysical Journal* **1973**, 179, 483–491.
- (162) Bar-nun, A.; Herman, G.; Laufer, D.; Rappaport, M. L. Trapping and release of gases by water ice and implications for icy bodies. *Icarus* **1985**, *63*, 317–332.
- (163) O'Neill, P. T.; Williams, D. A. Interstellar water and interstellar ice. *Astrophysics and Space Science* **1999**, *266*, 539–548.
- (164) Collings, M. P.; Dever, J. W.; Fraser, H. J.; McCoustra, M. R. S. Laboratory studies of carbon monoxide with water ice. *Astrophysics and Space Science* **2003**, 285, 633–659.

- (165) Collings, M. P.; Anderson, M. A.; Chen, R.; Dever, J. W.; Viti, S.; Williams, D. A.; McCoustra, M. R. S. A laboratory survey of the thermal desorption of astrophysically relevant molecules. *Monthly Notices of the Royal Astronomical Society* 2004, 354, 1133– 1140.
- (166) Tielens, A. G. G. M. The molecular Universe. *Reviews of Modern Physics* **2013**, *85*, 1021–1081.
- (167) Stevens, K. P.; Kimmel, G. A.; Donhalek, Z.; Smith, R. S.; Kay, B. D. Controlling the morphology of amorphous solid water. *Science* **1999**, *283*, 1505–1507.
- (168) Raut, U.; Teolis, B. D.; Loeffler, M. J.; Vidal, R. A.; Famá, M.; Baragiola, R. A. Compaction of microporous amorphous solid water by ion irradiation. *The Journal of Chemical Physics* **2007**, *126*, 244511.
- (169) Bossa, J.-B.; Maté, B.; Fransen, C.; Cazaux, S.; Pilling, S.; Rocha, W. R. M.; Ortigoso, J.; Linnartz, H. Porosity and band strength measurements of multi-phase composite ices. *The Astrophysical Journal* **2015**, *814*, 47.
- (170) Cazaux, S.; Bossa, J.-B.; Linnartz, H.; Tielens, A. G. G. M. Pore evolution in interstellar ice analogues Simulating the effects of temperature increase. *Astronomy & Astrophysics* **2015**, *573*, A16.
- (171) Narten, A. H.; Venkatesh, C. G.; Rice, S. A. Diffraction pattern and structure of amorphous solid water at 10 and 77 K. *The Journal of Chemical Physics* **1976**, 64, 1106–1121.
- (172) Jenniskens, P.; Blake, D. F. Structural transitions in amorphous solid water and astrophysical implications. *Science* **1994**, *265*, 753–756.
- (173) Lu, Q.-B.; Madey, T. U.; Parenteau, L.; Weik, F.; Sanche, L. Structure and temperature

- effects on Cl⁻ yields in electron-induced dissociation of CF₂Cl₂ adsorbed on water ice. *Chemical Physics Letters* **2001**, *342*, 1–6.
- (174) Jenniskens, P.; Blake, D. F.; Wilson, M. A.; Pohorille, A. High-density amorphous ice, the frost on interstellar grains. *The Astrophysical Journal* **1995**, 455, 389–401.
- (175) Smith, R. S.; Huang, C.; Wong, E. K. L.; Kay, B. D. The molecular volcano: abrupt CCl₄ desorption driven by the crystallisation of amorphous solid water. *Physical Review Letters* **1997**, *79*, 909–912.
- (176) Palumbo, M. E. Formation of compact solid water after ion irradiation at 15 K. *Astronomy & Astrophysics* **2006**, 453, 903–909.
- (177) Strazzulla, G.; Baratta, G. A.; Leto, G.; Foti, G. Ion beam-induced amorphisation of crystalline water Ice. *Europhysics Letters* **1992**, *18*, 517–522.
- (178) Famá, M.; Loeffler, M. J.; Raut, U.; Baragiola, R. A. Ion beam-induced amorphisation of crystalline water Ice. *Icarus* **2010**, *207*, 314–319.
- (179) Ioppolo, S.; Cuppen, H. M.; Romanzin, C.; van Dishoeck, E. F.; Linnartz, H. Laboratory Evidence for Efficient Water Formation in Interstellar Ices. *The Astrophysical Journal* **2008**, *686*, 1474–1479.
- (180) Ioppolo, S.; Cuppen, H. M.; Romanzin, C.; van Dishoeck, E. F.; Linnartz, H. Water formation at low temperatures by surface O2 hydrogenation I: characterization of ice penetration. *Phys. Chem. Chem. Phys.* **2010**, *12*, 12065–12076.
- (181) Cuppen, H. M.; Ioppolo, S.; Romanzin, C.; Linnartz, H. Water formation at low temperatures by surface O2 hydrogenation II: the reaction network. *Physical Chemistry Chemical Physics* **2010**, *12*, 12077–12088.
- (182) Dulieu, F.; Amiaud, L.; Congiu, E.; Fillion, J.-H.; Matar, E.; Momeni, A.; Pirronello, V.;

- Lemaire, J. L. Experimental evidence for water formation on interstellar dust grains by hydrogen and oxygen atoms. *Astronomy & Astrophysics* **2010**, *512*, A30.
- (183) Accolla, M.; Congiu, E.; Dulieu, F.; Manicò, G.; Chaabouni, H.; Matar, E.; Mokrane, H.; Lemaire, J. L.; Pirronello, V. Changes in the morphology of interstellar ice analogues after hydrogen atom exposure. *Physical Chemistry Chemical Physics* **2011**, *13*, 8037–8045.
- (184) Accolla, M.; Congiu, E.; Manico, G.; Dulieu, F.; Chaabouni, H.; Lemaire, J. L.; Pirronello, V. Morphology of the solid water synthesized through the pathway D + O2 studied by the sensitive TPD technique. *Monthly Notices of the Royal Astronomical Society* **2013**, 429, 3200–3206.
- (185) Oba, Y.; Miyauchi, N.; Hidaka, H.; Chigai, T.; Watanabe, N.; Kouchi, A. Formation of compact amorphous H₂O ice by co-deposition of hydrogen atoms with oxygen molecules on grain surfaces. *The Astrophysical Journal* **2009**, 701, 464–470.
- (186) Fraser, H. J.; Collings, M. P.; McCoustra, M. R. S.; Williams, D. A. Thermal desorption of water ice in the interstellar medium. *Monthly Notices of the Royal Astronomical Society* **2001**, 327, 1165–1172.
- (187) Smith, R. S.; Matthiesen, J.; Kay, B. D. Ion beam-induced amorphisation of crystalline water ice. *Journal of Physical Chemistry A* **2014**, *118*, 8242–8250.
- (188) Bolina, A. S.; Wolff, A. J.; Brown, W. A. Reflection absorption infrared spectroscopy and temperature-programmed desorption studies of the adsorption and desorption of amorphous and crystalline water on a graphite surface. *Journal of Physical Chemistry B* **2005**, *109*, 16836–16845.
- (189) Rosu-Finsen, A.; Marchione, D.; Salter, T. L.; Stubbing, J. W.; Brown, W. A.; McCoustra, M. R. S. Peeling the astronomical onion. *Physical Chemistry Chemical Physics* **2016**, *18*, 31930–31935.

- (190) Rosu-Finsen, A.; McCoustra, M. R. S. Impact of oxygen chemistry on model interstellar grain surfaces. *Physical Chemistry Chemical Physics* **2018**, *20*, 5368–5376.
- (191) Boogert, A. C. A.; Hogerheijde, M. R.; Blake, G. A. High-Resolution 4.7 micron Keck/NIRSPEC Spectra of Protostars. I. Ices and Infalling Gas in the Disk of L1489 IRS. *The Astrophysical Journal* 2002, 568, 761–770.
- (192) van Broekhuizen, F.; Groot, I.; Fraser, H.; van Dishoeck, E.; Schlemmer, S. Infrared spectroscopy of solid CO-CO2 mixtures and layers. *Astronomy & Astrophysics* **2006**, 451, 723–731.
- (193) Pontoppidan, K. M.; Dartois, E.; van Dishoeck, E. F.; Thi, W.-F.; d'Hendecourt, L. Detection of abundant solid methanol toward young low mass stars. *Astronomy & Astrophysics* **2003**, *404*, L17–L20.
- (194) Tielens, A. G. G. M.; Tokunaga, A. T.; Geballe, T. R.; Baas, F. Interstellar solid CO Polar and nonpolar interstellar ices. *The Astrophysical Journal* **1991**, *381*, 181.
- (195) Chiar, J. E.; Whittet, D. C. B.; Kerr, T. H.; Adamson, A. J. High resolution studies of solid CO in the Taurus Dark Cloud: characterising the ices in quiescent clouds. *The Astrophysical Journal* **1995**, 455, 234–243.
- (196) Sandford, S. A.; Allamandola, L. J.; Tielens, A. G. G. M.; Valero, G. J. Laboratory Studies of the Infrared Spectral Properties of CO in Astrophysical Ices. *The Astrophysical Journal* **1988**, 329, 498–510.
- (197) Allamandola, L. J.; Bernstein, M. P. Evolution of interstellar ices. *Space Science Reviews* **1999**, *90*, 89–98.
- (198) Penteado, E. M.; Boogert, A. C. A.; Pontoppidan, K. M.; Ioppolo, S.; Blake, G. A.; Cuppen, H. M. Spectroscopic constraints on CH₃OH formation: CO mixed with

- CH₃OH ices towards young stellar objects. *Monthly Notices of the Royal Astronomical Society* **2015**, *454*, 531–540.
- (199) Fuchs, G. W.; Cuppen, H. M.; Ioppolo, S.; Romanzin, C.; Bisschop, S. E.; Andersson, S.; van Dishoeck, E. F.; Linnartz, H. Hydrogenation reactions in interstellar CO ice analogues: A combined experimental/theoretical approach. *Astronomy & Astrophysics* **2009**, *505*, 629–639.
- (200) Watanabe, N.; Nagaoka, A.; Shiraki, T.; Kouchi, A. Hydrogenation of CO on Pure Solid CO and CO-H₂O Mixed Ice. *The Astrophysical Journal* **2004**, *616*, 638–642.
- (201) Hiraoka, K.; Sato, T.; Sato, S.; Sogoshi, N.; Yokoyama, T.; Takashima, H.; Kitagawa, S. Formation of Formaldehyde by the Tunneling Reaction of H with Solid CO at 10 K Revisited. *The Astrophysical Journal* **2002**, *577*, 265–270.
- (202) Allouche, A.; Verlaque, P.; Pourcin, J. CO adsorption isotherms on ice by Fourier transform infrared spectroscopy and new insights of the ice surface from quantum ab initio investigations. *Journal of Physical Chemistry B* **1998**, 102, 89–98.
- (203) Acharyya, K.; Fuchs, G. W.; Fraser, H. J.; van Dishoeck, E. F.; Linnartz, H. Desorption of CO and O₂ interstellar ice analogs. *Astronomy & Astrophysics* **2007**, *466*, 1005–1012.
- (204) He, J.; Vidali, G. Application of a diffusion-desorption rate equation model in astrochemistry. *Faraday Discussion* **2014**, *168*, 517–532.
- (205) Noble, J. A.; Congiu, E.; Dulieu, F.; Fraser, H. J. Thermal desorption characteristics of CO, O₂ and CO₂ on non-porous water, crystalline water and silicate surfaces at submonolayer and multilayer coverages: desorption from H₂O(np), H₂O(c) and SiOx. *Monthly Notices of the Royal Astronomical Society* **2012**, 421, 768–779.
- (206) Fayolle, E. C.; Balfe, J.; Loomis, R.; Bergner, J.; Graninger, D.; Rajappan, M.;

- Öberg, K. I. N₂ and CO desorption energies from water ice. *The Astrophysical Journal* **2016**, *8*16, L28–L34.
- (207) He, J.; Acharyya, K.; Vidali, G. Binding energy of molecules of water ice: laboratory measurements and modeling. *The Astrophysical Journal* **2016**, *8*25, 89–99.
- (208) Chaabouni, H.; Diana, S.; Nguyen, T.; Dulieu, F. Thermal desorption of formamide and methylamine from graphite and amorphous water ice surfaces. *Astronomy & Astrophysics* **2018**, *612*, A47.
- (209) Taj, S.; Baird, D.; Rosu-Finsen, M. R. S., A. McCoustra Surface heterogeneity and inhomgeneous line broadening of vibrational line profiles. *Physical Chemistry Chemical Physics* **2017**, *19*, 7990–7995.
- (210) Hixson, H. G.; Wojcik, M. J.; Devlin, M. S.; Devlin, J. P.; Buch, V. Experimental and simulated vibrational spectra of H₂ absorbed in amorphous ice: Surface structures, energetics, and relaxations. *The Journal of Chemical Physics* **1992**, *97*, 753–767.
- (211) Amiaud, L.; Fillion, J. H.; Baouche, S.; Dulieu, F.; Momeni, A.; Lemaire, J. L. Interaction of D₂ with H₂O amorphous ice studied by temperature-programmed desorption experiments. *The Journal of Chemical Physics* **2006**, 124, 94702.
- (212) Amiaud, L.; Dulieu, F.; Fillion, J.-H.; Momeni, A.; Lemaire, J. L. Interaction of atomic and molecular deuterium with a nonporous amorphous water ice surface between 8 and 30 K. *The Journal of Chemical Physics* **2007**, *127*, 144709.
- (213) Amiaud, L.; Momeni, A.; Dulieu, F.; Fillion, J. H.; Matar, E.; Lemaire, J.-L. Measurement of the Adsorption Energy Difference between Ortho- and Para-D₂ on an Amorphous Ice Surface. *Physical Review Letters* **2008**, *100*, 056101.
- (214) Preferential adsorption of ortho- H_2 with respect to para- H_2 on the amorphous ice surface. The Journal of Chemical Physics 4195–4206.

- (215) Schlichting, H.; Menzel, D. Techniques for attainment, control, and calibration of cryogenic temperatures at small single-crystal samples under ultrahigh vacuum. *Review of Scientific Instruments* **1993**, *64*, 2013.
- (216) Manicò, G.; Ragunì, G.; Pirronello, V.; Roser, J. E.; Vidali, G. Laboratory Measurements of Molecular Hydrogen Formation on Amorphous Water Ice. *The Astrophysical Journal* **2001**, *548*, L253–L256.
- (217) Hornekær, L.; Baurichter, A.; Petrunin, V. V.; Field, D.; Luntz, A. C. Importance of Surface Morphology in Interstellar H₂ Formation. *Science* **2003**, *302*, 1943–1946.
- (218) Buch, V. Growth and structure of amorphous ice condensates: a computational study. II. *The Journal of Chemical Physics* **1992**, *96*, 3814–3823.
- (219) Fillion, J.-H.; Amiaud, L.; Congiu, E.; Dulieu, F.; Momeni, A.; Lemaire, J.-L. D2 desorption kinetics on amorphous solid water: from compact to porous ice films. *Physical Chemistry Chemical Physics* **2009**, *11*, 4396–4402.
- (220) Senevirathne, B.; Andersson, S.; Dulieu, F.; Nyman, G. Hydrogen atom mobility, kinetic isotope effects and tunneling on interstellar ices (Ih and ASW). *Molecular Astrophysics* **2017**, *6*, 59–69.
- (221) Tielens, A. G. G. M.; Allamandola, L. J. In *Physical Processes in Interstellar Clouds*; Morfill, G. E., Scholer, M., Eds.; Springer Netherlands: Dordrecht, 1987; pp 333–376.
- (222) Fuchs, G. W.; Acharyya, K.; Bisschop, S. E.; Öberg, K. I.; van Broekhuizen, F. A.; Fraser, H. J.; Schlemmer, S.; van Dishoeck, E. F.; Linnartz, H. Comparative studies of O2 and N2 in pure, mixed and layered CO ices. *Faraday Discussion* **2006**, *133*, 331–345.
- (223) Nguyen, T.; Baouche, S.; Congiu, E.; Diana, S.; Pagani, L.; Dulieu, F. Segregation

- effect and N₂ binding energy reduction in CO-N₂ systems adsorbed on water ice substrates. *Astronomy & Astrophysics* **2018**, *619*, A111.
- (224) Noble, J. A.; Diana, S.; Dulieu, F. Segregation of O ₂ and CO on the surface of dust grains determines the desorption energy of O ₂. *Monthly Notices of the Royal Astronomical Society* **2015**, 454, 2636–2646.
- (225) He, J.; Shi, J.; Hopkins, T.; Vidali, G.; Kaufman, M. J. A New Determination of the Binding Energy of Atomic Oxygen On Dust Grain Surfaces: Experimental Results and Simulations. *The Astrophysical Journal* **2015**, *801*, 120.
- (226) Behmard, A.; Fayolle, E. C.; Graninger, D. M.; Bergner, J. B.; Martín-Doménech, R.; Maksyutenko, P.; Rajappan, M.; Öberg, K. I. Desorption Kinetics and Binding Energies of Small Hydrocarbons. *The Astrophysical Journal* **2019**, *875*, 73–85.
- (227) Andersson, P. U.; Någård, M. B.; Witt, G.; Pettersson, J. B. C. Carbon Dioxide Interactions with Crystalline and Amorphous Ice Surfaces. *The Journal of Physical Chemistry A* **2004**, *108*, 4627–4631.
- (228) Edridge, J. L.; Freimann, K.; Burke, D. J.; Brown, W. A. Surface science investigations of the role of CO₂ in astrophysical ices. *Philosophical Transactions of the Royal Society A: Mathematical, Physical and Engineering Sciences* **2013**, 371, 20110578.
- (229) Sandford, S. A.; Allamandola, L. J. The volume- and surface-binding energies of ice systems containing CO, CO₂ and H₂O. *Icarus* **1990**, *87*, 188–192.
- (230) Oba, Y.; Tomaru, T.; Lamberts, T.; Kouchi, A.; Watanabe, N. An infrared measurement of chemical desorption from interstellar ice analogues. *Nature Astronomy* **2018**, 2, 228–232.
- (231) Noble, J. A.; Theule, P.; Mispelaer, F.; Duvernay, F.; Danger, G.; Congiu, E.; Dulieu, F.;

- Chiavassa, T. The desorption of H₂CO from interstellar grains analogues. *Astronomy* & *Astrophysics* **2012**, *543*, A5.
- (232) Theule, P.; Borget, F.; Mispelaer, F.; Danger, G.; Duvernay, F.; Guillemin, J. C.; Chiavassa, T. Hydrogenation of solid hydrogen cyanide HCN and methanimine CH ₂ NH at low temperature. *Astronomy & Astrophysics* **2011**, *534*, A64.
- (233) Martín-Doménech, R.; Muñoz-Caro, G.; Bueno, J.; Goesmann, F. Thermal desorption of circumstellar and cometary ice analogs. *Astronomy & Astrophysics* **2014**, *564*, A8.
- (234) Dulieu, F.; Congiu, E.; Noble, J.; Baouche, S.; Chaabouni, H.; Moudens, A.; Minissale, M.; Cazaux, S. How micron-sized dust particles determine the chemistry of our Universe. *Scientific Reports* **2013**, *3*, 1338–1344.
- (235) Miyazaki, A.; Watanabe, N.; Sameera, W. M. C.; Nakai, Y.; Tsuge, M.; Hama, T.; Hidaka, H.; Kouchi, A. Photostimulated desorption of OH radicals from amorphous solid water: Evidence for the interaction of visible light with an OH-ice complex. *Physical Review A* **2020**, *102*, 052822.
- (236) Speedy, R. J.; Debenedetti, P. G.; Smith, R. S.; Huang, C.; Kay, B. D. The evaporation rate, free energy, and entropy of amorphous water at 150 K. *Journal of Chemical Physics* **1996**, *105*, 240–244.
- (237) Abdulgalil, A. G. M.; Marchione, D.; Thrower, J. D.; Collings, M. P.; McCoustra, M. R. S.; Islam, F.; Palumbo, M. E.; Congiu, E.; Dulieu, F. Laboratory studies of electron and ion irradiation of solid acetonitrile (CH₃CN). *Philosophical Transactions of the Royal Society A: Mathematical, Physical and Engineering Sciences* **2013**, 371, 20110586.
- (238) Bertin, M.; Doronin, M.; Fillion, J.-H.; Michaut, X.; Philippe, L.; Lattelais, M.; Markovits, A.; Pauzat, F.; Ellinger, Y.; Guillemin, J.-C. Nitrile versus isonitrile adsorption at interstellar grains surfaces I. Hydroxylated surfaces. *Astronomy & Astrophysics* **2017**, 598, A18.

- (239) Bahr, S.; Toubin, C.; Kempter, V. Interaction of methanol with amorphous solid water. *The Journal of Chemical Physics* **2008**, *128*, 134712.
- (240) Dawley, M. M.; Pirim, C.; Orlando, T. M. Thermal Processing of Formamide Ices on Silicate Grain Analogue. *The Journal of Physical Chemistry A* **2014**, *118*, 1220–1227.
- (241) Marinov, D.; Guaitella, O.; de los Arcos, T.; von Keudell, A.; Rousseau, A. Adsorption and reactivity of nitrogen atoms on silica surface under plasma exposure. *Journal of Physics D: Applied Physics* **2014**, *47*, 475204.
- (242) Wang, Y.; Nieman, R.; Minton, T. K.; Guo, H. Insights into adsorption, diffusion, and reactions of atomic nitrogen on a highly oriented pyrolytic graphite surface. *The Journal of Chemical Physics* **2021**, *154*, 074708.
- (243) He, J.; Frank, P.; Vidali, G. Interaction of hydrogen with surfaces of silicates: single crystal vs. amorphous. *Physical Chemistry Chemical Physics* **2011**, *13*, 15803–15809.
- (244) Perets, H. B.; Lederhendler, A.; Biham, O.; Vidali, G.; Li, L.; Swords, S.; Congiu, E.; Roser, J.; Manicó, G.; Brucato, J. R.; Pirronello, V. Molecular Hydrogen Formation on Amorphous Silicates under Interstellar Conditions. *The Astrophysical Journal Letters* **2007**, *661*, L163–L166.
- (245) Ghio, E.; Mattera, L.; Salvo, C.; Tommasini, F.; Valbusa, U. Vibrational spectrum of H and D on the (0001) graphite surface from scattering experiments. *The Journal of Chemical Physics* **1980**, *73*, 556–561.
- (246) Bonfanti, M.; Martinazzo, R.; Tantardini, G. F.; Ponti, A. Physisorption and Diffusion of Hydrogen Atoms on Graphite from Correlated Calculations on the H-Coronene Model System. *The Journal of Physical Chemistry C* **2007**, *111*, 5825–5829.
- (247) Katz, N.; Furman, I.; Biham, O.; Pirronello, V.; Vidali, G. Molecular Hydrogen

- Formation on Astrophysically Relevant Surfaces. *The Astrophysical Journal* **1999**, 522, 305–312.
- (248) Cazaux, S.; Tielens, A. G. G. M. H₂ Formation on Grain Surfaces. *The Astrophysical Journal* **2004**, *604*, 222–237.
- (249) Pirronello, V.; Biham, O.; Liu, C.; Shen, L.; Vidali, G. Efficiency of Molecular Hydrogen Formation on Silicates. *The Astrophysical Journal Letter* **1997**, 483, L131–L134.
- (250) Pirronello, V.; Liu, C.; Roser, J. E.; Vidali, G. Measurements of molecular hydrogen formation on carbonaceous grains. *Astronomy & Astrophysics* **1999**, 344, 681–686.
- (251) Ulbricht, H.; Zacharia, R.; Cindir, N.; Hertel, T. Thermal desorption of gases and solvents from graphite and carbon nanotube surfaces. *Carbon 44*, 2931–2942.
- (252) Ricca, A.; Bauschlicher, C. W. The physisorption of CH4 on graphite and on a (9,0) carbon nanotube. *Chemical Physics* **2006**, 324, 455–458.
- (253) Taj, S.; Rosu-Finsen, A.; McCoustra, M. R. S. Impact of surface heterogeneity on IR line profiles of adsorbed carbon monoxide on models of interstellar grain surfaces.

 Monthly Notices of the Royal Astronomical Society 2021, 504, 5806–5812.
- (254) Bergeron, H.; Rougeau, N.; Sidis, V.; Sizun, M.; Teillet-Billy, D.; Aguillon, F. OH Formation from O and H Atoms Physisorbed on a Graphitic Surface through the Langmuir-Hinshelwood Mechanism: A Quasi-Classical Approach. *The Journal of Physical Chemistry A* **2008**, *112*, 11921–11930.
- (255) Puletti, F. Laboratory spectroscopic studies of interstellar ice analogues. Ph.D. thesis, University College London, 2014.
- (256) Peters, C.; Morrison, J. A. The adsorption of acetylene on a graphite surface. *Surface Science* **1986**, *165*, 355–374.

- (257) Bolina, A. S.; Brown, W. A. Studies of physisorbed ammonia overlayers adsorbed on graphite. *Surface Science* **2005**, *598*, 45–56.
- (258) Suhasaria, T.; Thrower, J. D.; Zacharias, H. Thermal desorption of ammonia from crystalline forsterite surfaces. *Monthly Notices of the Royal Astronomical Society* **2015**, 454, 3317–3327.
- (259) Noble, J. A.; Theule, P.; Borget, F.; Danger, G.; Chomat, M.; Duvernay, F.; Mispelaer, F.; Chiavassa, T. The thermal reactivity of HCN and NH3 in interstellar ice analogues. *Monthly Notices of the Royal Astronomical Society* **2013**, 428, 3262–3273.
- (260) Bertin, M.; Doronin, M.; Michaut, X.; Philippe, L.; Markovits, A.; Fillion, J.-H.; Pauzat, F.; Ellinger, Y.; Guillemin, J.-C. Nitrile versus isonitrile adsorption at interstellar grain surfaces II. Carbonaceous aromatic surfaces. *Astronomy & Astrophysics* **2017**, *608*, A50.
- (261) Ingman, E. R.; Shepherd, A.; Brown, W. A. Using Surface Science Techniques to Investigate the Interaction of Acetonitrile with Dust Grain Analogue Surfaces. *Johnson Matthey Technol. Rev.* **2021**, *65*, 600–614.
- (262) Bolina, A. S.; Wolff, A. J.; Brown, W. A. Reflection absorption infrared spectroscopy and temperature programmed desorption investigations of the interaction of methanol with a graphite surface. *The Journal of Chemical Physics* **2005**, 122, 044713.
- (263) Atkins, P.; de Paula, J. *Atkins' Physical Chemistry*, 10th Edition; Oxford University Press: Oxford, UK, 2014.
- (264) Noble, J. A.; Fraser, H. J.; Aikawa, Y.; Pontoppidan, K. M.; Sakon, I. A survey of H₂O, CO₂, and CO ice features toward background stars and low-mass young stellar objects using AKARI. *The Astrophysical Journal* **2013**, 775, 85.

- (265) Smith, R. S.; Matthiesen, J.; Knox, J.; Kay, B. D. Crystallization Kinetics and Excess Free Energy of H₂O and D₂O Nanoscale Films of Amorphous Solid Water. *The Journal of Physical Chemistry A* **2011**, *115*, 5908–5917.
- (266) Ligterink, N. F. W.; Walsh, C.; Bhuin, R. G.; Vissapragada, S.; Terwisscha van Scheltinga, J.; Linnartz, H. Methanol ice co-desorption as a mechanism to explain cold methanol in the gas-phase. *A&A* **2018**, *612*, A88.
- (267) Congiu, E.; Chaabouni, H.; Laffon, C.; Parent, P.; Baouche, S.; Dulieu, F. Efficient surface formation route of interstellar hydroxylamine through NO hydrogenation. I. The submonolayer regime on interstellar relevant substrates. *The Journal of chemical physics* **2012**, *137*, 054713.
- (268) Dulieu, F.; Amiaud, L.; Baouche, S.; Momeni, A.; Fillion, J.-H.; Lemaire, J. Isotopic segregation of molecular hydrogen on water ice surface at low temperature. *Chemical Physics Letters* **2005**, *404*, 187–191.
- (269) Müller, T.; Flynn, G. W.; Mathauser, A. T.; Teplyakov, A. V. Temperature-Programmed desorption studies of n-alkane derivatives on graphite: desorption energetics and the influence of functional groups on adsorbate self-assembly. *Langmuir* **2003**, *19*, 2812–2821.
- (270) Salter, T. L.; Wootton, L.; Brown, W. A. Thermal Processing and Interactions of Ethyl Formate in Model Astrophysical Ices Containing Water and Ethanol. *ACS Earth and Space Chemistry* **2019**, *3*, 1524–1536.
- (271) Thrower, J. D.; Friis, E. E.; Skov, A. L.; Nilsson, L.; Andersen, M.; Ferrighi, L.; Jørgensen, B.; Baouche, S.; Balog, R.; Hammer, B.; Hornekær, L. Interaction between Coronene and Graphite from Temperature-Programmed Desorption and DFT-vdW Calculations: Importance of Entropic Effects and Insights into Graphite Interlayer Binding. *Journal of Physical Chemistry C* **2013**, *117*, 13520–13529.

- (272) Minissale, M.; Moudens, A.; Baouche, S.; Chaabouni, H.; Dulieu, F. Hydrogenation of CO-bearing species on grains: unexpected chemical desorption of CO. *Monthly Notices of the Royal Astronomical Society* **2016**, *458*, 2953–2961.
- (273) Doronin, M. Adsorption on interstellar analog surfaces: from atoms to organic molecules. Ph.D. thesis, École doctorale Physique en Ile-de-France (Paris), 2015.
- (274) Visser, R.; Doty, S. D.; Van dishoeck, E. F. The chemical history of molecules in circumstellar disks. *Astronomy & Astrophysics* **2011**, 534, A132.
- (275) Drozdovskaya, M. N.; Walsh, C.; Visser, R.; Harsono, D.; van Dishoeck, E. F. Methanol along the path from envelope to protoplanetary disc. *Monthly Notices of the Royal Astronomical Society* **2014**, 445, 913–929.
- (276) Drozdovskaya, M. N.; Walsh, C.; Visser, R.; Harsono, D.; van Dishoeck, E. F. The complex chemistry of outflow cavity walls exposed: the case of low-mass protostars. *Monthly Notices of the Royal Astronomical Society* **2015**, *451*, 3836–3856.
- (277) Fredon, A.; Radchenko, A. K.; Cuppen, H. M. Quantification of the Role of Chemical Desorption in Molecular Clouds. *Accounts of Chemical Research* **2021**, *54*, 745–753.
- (278) Campbell, C. T.; Sellers, J. R. V. The Entropies of Adsorbed Molecules. *Journal of the American Chemical Society* **2012**, *134*, 18109–18115.
- (279) Tielens, A. G. G. M. *The Physics and Chemistry of the Interstellar Medium*; Cambridge University Press: Cambridge, UK, 2005.
- (280) Herbst, E. Three milieux for interstellar chemistry: gas, dust, and ice. *Physical Chemistry Chemical Physics* **2014**, *16*, 3344–3359.
- (281) Karssemeijer, L. J.; Cuppen, H. M. Diffusion-desorption ratio of adsorbed CO and CO₂ on water ice. *Astronomy & Astrophysics* **2014**, *569*, A107.

- (282) Cooke, I. R.; Öberg, K. I.; Fayolle, E. C.; Peeler, Z.; Bergner, J. B. CO Diffusion and Desorption Kinetics in CO₂ Ices. *The Astrophysical Journal* **2018**, *852*, 75–86.
- (283) Brill, R.; Tippe, A. Gitterparameter von Eis I bei tiefen Temperaturen. *Acta Crystallo-graphica* **1967**, 23, 343–345.
- (284) Isaacs, E. D.; Shukla, A.; Platzman, P. M.; Hamann, D. R.; Barbiellini, B.; Tulk, C. A. Covalency of the Hydrogen Bond in Ice: A Direct X-Ray Measurement. *Physical Review Letters* **1999**, *82*, 600–603.
- (285) Dartois, E.; Ding, J. J.; de Barros, A. L. F.; Boduch, P.; Brunetto, R.; Chabot, M.; Domaracka, A.; Godard, M.; Lv, X. Y.; Mejía Guamán, C. F.; Pino, T.; Rothard, H.; da Silveira, E. F.; Thomas, J. C. Swift heavy ion irradiation of water ice from MeV to GeV energies. Approaching true cosmic ray compaction. *Astronomy & Astrophysics* **2013**, 557, A97.
- (286) Huš, M.; Urbic, T. Strength of hydrogen bonds of water depends on local environment. *The Journal of Chemical Physics* **2012**, *136*, 144305.
- (287) Guevara-Vela, J. M.; Romero-Montalvo, E.; Mora Gómez, V. A.; Chávez-Calvillo, R.; García-Revilla, M.; Francisco, E.; Pendás, A. M.; Rocha-Rinza, T. Hydrogen bond cooperativity and anticooperativity within the water hexamer. *Physical Chemistry Chemical Physics* **2016**, *18*, 19557–19566.
- (288) Cuppen, H. M.; Herbst, E. Simulation of the Formation and Morphology of Ice Mantles on Interstellar Grains. *The Astrophysical Journal* **2007**, *668*, 294–309.
- (289) Das, A.; Sil, M.; Gorai, P.; Chakrabarti, S. K.; Loison, J. C. An Approach to Estimate the Binding Energy of Interstellar Species. *The Astrophysical Journal Supplement Series* **2018**, 237, 9–21.

- (290) Rimola, A.; Taquet, V.; Ugliengo, P.; Balucani, N.; Ceccarelli, C. Combined quantum chemical and modeling study of CO hydrogenation on water ice. *Astronomy & Astrophysics* **2014**, *572*, A70.
- (291) Cazaux, S.; Bossa, J. B.; Martin-Doménech, R.; Muñoz Caro, G. M.; Chen, Y.-J.; Linnartz, H.; Tielens, A. In *Astrophysics and Space Science Library*; Muñoz Caro, G. M., Escribano, R., Eds.; 2018; Vol. 451; pp 95–110.
- (292) Lattelais, M. et al. Differential adsorption of complex organic molecules isomers at interstellar ice surfaces. *Astronomy & Astrophysics* **2011**, 532, A12.
- (293) Burke, D. J.; Puletti, F.; Woods, P. M.; Viti, S.; Slater, B.; Brown, W. A. Trapping and desorption of complex organic molecules in water at 20 K. *The Journal of Chemical Physics* **2015**, *143*, 164704.
- (294) May, R. A.; Smith, R. S.; Kay, B. D. The release of trapped gases from amorphous solid water films. I. "Top-down" crystallization-induced crack propagation probed using the molecular volcano. *The Journal of Chemical Physics* **2013**, *138*, 104501.
- (295) Mata, R. A.; Suhm, M. A. Benchmarking Quantum Chemical Methods: Are We Heading in the Right Direction? *Angewandte Chemie International Edition* **2017**, *56*, 11011–11018.
- (296) Senftle, T. P.; Hong, S.; Islam, M. M.; Kylasa, S. B.; Zheng, Y.; Shin, Y. K.; Junkermeier, C.; Engel-Herbert, R.; Janik, M. J.; Aktulga, H. M.; Verstraelen, T.; Grama, A.; van Duin, A. C. T. The ReaxFF reactive force-field: development, applications and future directions. *npj Computational Materials* **2016**, *2*, 15011.
- (297) Berger, F.; Rybicki, M.; Sauer, J. Adsorption and cracking of propane by zeolites of different pore size. *Journal of Catalysis* **2021**, *395*, 117–128.

- (298) Grossman, L. Condensation in the primitive solar nebula. *Geochimica et Cosmochimica Acta* **1972**, *36*, 597–619.
- (299) Lewis, J. S. Low Temperature Condensation from the Solar Nebula. *Icarus* **1972**, *16*, 241–252.
- (300) Amelin, Y.; Krot, A. N.; Hutcheon, I. D.; Ulyanov, A. A. Lead Isotopic Ages of Chondrules and Calcium-Aluminum-Rich Inclusions. *Science* **2002**, *297*, 1678–1683.
- (301) Li, J.; Bergin, E. A.; Blake, G. A.; Ciesla, F. J.; Hirschmann, M. M. Earth's carbon deficit caused by early loss through irreversible sublimation. *Science Advances* **2021**, 7, eabd3632.
- (302) Gail, H.-P.; Trieloff, M. Spatial distribution of carbon dust in the early solar nebula and the carbon content of planetesimals. *Astronomy & Astrophysics* **2017**, *606*, A16.
- (303) D'Alessio, P.; Calvet, N.; Woolum, D. S. Thermal Structure of Protoplanetary Disks. Chondrites and the Protoplanetary Disk. 2005; pp 353–372.
- (304) Prinn, R. G.; Fegley, J., B. Kinetic inhibition of CO and N2 reduction in circumplanetary nebulae Implications for satellite composition. *The Astrophysical Journal* **1981**, 249, 308–317.
- (305) Walsh, C.; Nomura, H.; van Dishoeck, E. The molecular composition of the planet-forming regions of protoplanetary disks across the luminosity regime. *Astrophysics* **2015**, *582*, A88.
- (306) Hocuk, S.; Cazaux, S.; Spaans, M. The impact of freeze-out on collapsing molecular clouds. *Monthly Notices of the Royal Astronomical Society* **2014**, *438*, L56–L60.
- (307) Bacmann, A.; Taquet, V.; Faure, A.; Kahane, C.; Ceccarelli, C. Detection of complex organic molecules in a prestellar core: a new challenge for astrochemical models. *Astronomy & Astrophysics* **2012**, *541*, L12.